Red Eléctrica Corporación, S.A.

Annual Accounts

31 December 2015

Directors' Report 2015

(With Independent Auditors' Report Thereon)

(Free translation from the original in Spanish. In the event of discrepancy, the Spanish-language version prevails.) **KPMG Auditores S.L.**Edificio Torre Europa
Paseo de la Castellana, 95
28046 Madrid

<u>Independent Auditor's Report on the Annual Accounts</u>

(Translation from the original in Spanish. In the event of discrepancy, the Spanish-language version prevails.)

To the Shareholders of Red Eléctrica Corporación, S.A.

Report on the Annual Accounts

We have audited the accompanying annual accounts of Red Eléctrica Corporación, S.A. (the "Company"), which comprise the balance sheet at 31 December 2015, the income statement, statement of changes in equity and statement of cash flows for the year then ended, and notes.

Directors' Responsibility for the Annual Accounts

The Directors are responsible for the preparation of the accompanying annual accounts in such a way that they give a true and fair view of the equity, financial position and financial performance of Red Eléctrica Corporación, S.A. in accordance with the financial reporting framework applicable to the entity in Spain, specified in note 2 to the accompanying annual accounts, and for such internal control that they determine is necessary to enable the preparation of annual accounts that are free from material misstatement, whether due to fraud or error.

Auditor's Responsibility

Our responsibility is to express an opinion on these annual accounts based on our audit. We conducted our audit in accordance with prevailing legislation regulating the audit of accounts in Spain. This legislation requires that we comply with ethical requirements and plan and perform the audit to obtain reasonable assurance about whether the annual accounts are free from material misstatement.

An audit involves performing procedures to obtain audit evidence about the amounts and disclosures in the annual accounts. The procedures selected depend on the auditor's judgement, including the assessment of the risks of material misstatement of the annual accounts, whether due to fraud or error. In making those risk assessments, the auditor considers internal control relevant to the entity's preparation of the annual accounts in order to design audit procedures that are appropriate in the circumstances, but not for the purpose of expressing an opinion on the effectiveness of the entity's internal control. An audit also includes evaluating the appropriateness of accounting policies used and reasonableness of accounting estimates made by management, as well as evaluating the overall presentation of the annual accounts taken as a whole.

We believe that the audit evidence we have obtained is sufficient and appropriate to provide a basis for our audit opinion.

Opinion

In our opinion, the accompanying annual accounts give a true and fair view, in all material respects, of the equity and financial position of Red Eléctrica Corporación, S.A. at 31 December 2015 and its financial performance and its cash flows for the year then ended in accordance with the applicable financial reporting framework and, in particular, with the accounting principles and criteria set forth therein.

Report on Other Legal and Regulatory Requirements

The accompanying directors' report for 2015 contains such explanations as the Directors consider relevant to the situation of the Company, its business performance and other matters, and is not an integral part of the annual accounts. We have verified that the accounting information contained therein is consistent with that disclosed in the annual accounts for 2015. Our work as auditors is limited to the verification of the directors' report within the scope described in this paragraph and does not include a review of information other than that obtained from the accounting records of the Company.

KPMG Auditores, S.L.

(Signed on original in Spanish)

Ana Fernández Poderós

24 February 2016



ANNUAL ACCOUNTS 2015

This version of our Annual Accounts is a free translation from the original, which was prepared in Spanish. All possible care has been taken to ensure that the translation is an accurate representation of the original. However, in all matters of interpretation of information, views or opinions, the original language version of our report takes precedence over this translation."

RED ELÉCTRICA CORPORACIÓN, S.A. BALANCE SHEETS

AT 31 DECEMBER 2015 AND 2014 IN THOUSANDS OF EUROS

(Free translation from the original in Spanish. In the event of discrepancy, the Spanish-language version prevails.)

| | 31 DECEMBER 2015 | 31 DECEMBER 2014 |
|--|-------------------------|------------------|
| NON-CURRENT ASSETS | 1,468,037 | 1,801,540 |
| Property, plant and equipment (note 5) | 58,505 | 59,447 |
| Land and buildings | 57,045 | 56,453 |
| Other installations, machinery, equipment, furniture and other items | 866 | 1,208 |
| Under construction and advances | 594 | 1,786 |
| Investment property (note 6) | 2,473 | 2,517 |
| Land | 629 | 629 |
| Buildings | 1,844 | 1,888 |
| Non-current investments in Group companies and associates | 1,400,943 | 1,674,158 |
| Equity instruments (note 8) | 1,232,943 | 1,080,896 |
| Loans to companies (note 22) | 168,000 | 593,000 |
| Non-current interest on loans to companies (note 22) | - | 262 |
| Non-current investments (note 11) | 4,448 | 64,254 |
| Equity instruments | 4,435 | 64,241 |
| Other financial assets | 13 | 13 |
| Deferred tax assets (note 16) | 1,668 | 1,164 |
| | | |
| CURRENT ASSETS | 960,620 | 502,904 |
| Trade and other receivables (note 12) | 825 | 40,075 |
| Trade receivables from Group companies and associates | 4 | - |
| Other receivables | 821 | 84 |
| Current tax assets | - | 39,991 |
| Current investments in Group companies and associates (note 22) | 959,631 | 462,557 |
| Loans to companies | 959,631 | 462,557 |
| Current investments (note 12) | 12 | - |
| Other financial assets | 12 | - |
| Prepayments for current assets | 32 | 34 |
| Cash and cash equivalents | 120 | 238 |
| Cash | 120 | 238 |
| TOTAL ASSETS | 2,428,657 | 2,304,444 |
| | | |
| EQUITY (note 13) | 2,283,244 | 2,134,597 |
| Capital and reserves | 2,268,994 | 2,126,647 |
| Capital | 270,540 | 270,540 |
| Reserves | 1,651,405 | 1,513,891 |
| (Own shares and equity holdings) | (33,076) | (10,390) |
| Profit for the year | 500,207 | 465,069 |
| (Interim dividend) | (120,082) | (112,463) |
| Valuation adjustments | 14,250 | 7,950 |
| valuation adjacements | | - |
| NON-CURRENT LIABILITIES | 12,131 | 9,959 |
| Non-current provisions (note 14) | 3,320 | 3,169 |
| Non-current payables (note 15) | 16 | 16 |
| Other liabilities | 16 | 16 |
| Group companies and associates, non-current (note 22) | 1,546 | 1,546 |
| Deferred tax liabilities (note 16) | 7,249 | 5,118 |
| Non-current accruals (note 17) | - | 110 |
| | 2 - | |
| CURRENT LIABILITIES | 133,282 | 159,888 |
| Current payables (note 18) | 125,209 | 118,861 |
| Loans and borrowings | 13 | 266 |
| Other current payables | 125,196 | 118,595 |
| Group companies and associates, current (note 22) | 1,375 | 20,576 |
| Frade and other payables (note 19) | 6,698 | 20,451 |
| Other payables | 2,483 | 120 |
| | 253 | 226 |
| Personnel | | 40.00 |
| Current tax liabilities | 3,778 | |
| | 3,778 184 | 19,924 183 |

RED ELÉCTRICA CORPORACIÓN, S.A. INCOME STATEMENTS FOR 2015 AND 2014 IN THOUSANDS OF EUROS

(Free translation from the original in Spanish. In the event of discrepancy, the Spanish-language version prevails.)

| | 2015 | 2014 |
|--|---------|---------|
| Revenues (note 21-a) | 507,739 | 471,195 |
| Dividends | 481,697 | 446,947 |
| Group companies and associates | 477,131 | 442,381 |
| Other | 4,566 | 4,566 |
| Finance income on securities and other financial instruments of Group companies and associates | 26,042 | 24,248 |
| Supplies | - | (2) |
| Raw materials and other consumables used | - | (2) |
| Other operating income | 10,327 | 10,369 |
| Non-trading and other operating income | 10,327 | 10,369 |
| Personnel expenses (note 21-b) | (3,045) | (2,738) |
| Salaries and wages | (2,863) | (2,550) |
| Employee benefits expense | (69) | (54) |
| Provisions | (113) | (134) |
| Other operating expenses | (6,713) | (3,471) |
| External services | (6,112) | (3,038) |
| Taxes | (601) | (433) |
| Depreciation and amortisation (notes 5 and 6) | (1,665) | (1,401) |
| RESULTS FROM OPERATING ACTIVITIES | 506,643 | 473,952 |
| Finance income (note 21-c) | 1,256 | 512 |
| Marketable securities and other financial instruments | 1,256 | 512 |
| Other | 1,256 | 512 |
| Finance costs (note 21-c) | (28) | (38) |
| Other | (28) | (37) |
| Provision adjustments | - | (1) |
| Exchange gains/(losses) | (1) | - |
| NET FINANCE INCOME | 1,227 | 474 |
| DDOCIT RECORE INCOME TAY | 507.070 | 474 425 |
| PROFIT BEFORE INCOME TAX | 507,870 | 474,426 |
| Income tax (note 16) | (7,663) | (9,357) |
| | | |
| PROFIT FROM CONTINUING OPERATIONS | 500,207 | 465,069 |

Notes 1 to 30 form an integral part of the accompanying annual accounts $% \left(1\right) =\left(1\right) \left(1\right) \left($

RED ELÉCTRICA CORPORACIÓN, S.A. STATEMENTS OF TOTAL CHANGES IN EQUITY 31 DECEMBER 2015 AND 2014 IN THOUSANDS OF EUROS

(Free translation from the original in Spanish. In the event of discrepancy, the Spanish-language version prevails.)

| | Subscribed capital | Reserves | (Own shares) | Prior years' profit and loss | Profit for the year | (Interim dividend) | Subtotal Equity | Valuation adjustments | Total equity |
|---|--------------------|---------------------|--------------|------------------------------|---------------------|-----------------------|---------------------|--------------------------|----------------------|
| Balance at 31 December 2013 | 270,540 | 1,367,317 | (1,707) | - | 487,182 | (97,867) | 2,025,465 | 4,648 | 2,030,113 |
| Total recognised income and expense Transactions with shareholders or owners | - | 32 | - | - | 465,069 | - | 465,101 | 3,302 | 468,403 |
| (-) Distribution of dividends | - | - | - | (343,856) | - | (14,596) | (358,452) | - | (358,452) |
| Net transactions with own shares | - | 3,142 | (8,683) | - | - | - | (5,541) | - | (5,541) |
| Other changes in equity | | | | | | | | | |
| Distribution of prior year's profit | - | - | - | 487,182 | (487,182) | - | - | - | - |
| 2013 profit transferred to reserves | - | 143,400 | - | (143,326) | - | - | 74 | - | 74 |
| Balance at 31 December 2014 | 270,540 | 1,513,891 | (10,390) | - | 465,069 | (112,463) | 2,126,647 | 7,950 | 2,134,597 |
| Total recognised income and expense | - | (28) | - | - | 500,207 | - | 500,179 | 6,300 | 506,479 |
| Transactions with shareholders or owners | | | | | | | | | |
| (-) Distribution of dividends | - | - | - | (405,687) | - | (7,619) | (413,306) | - | (413,306) |
| Net transactions with own shares | - | 2,890 | (22,686) | - | - | - | (19,796) | - | (19,796) |
| Other changes in equity | | | | | | | | | |
| Distribution of prior year's profit | - | - | - | 465,069 | (465,069) | - | - | - | - |
| 2014 profit transferred to reserves | - | 60,245 | - | (59,382) | - | - | 863 | - | 863 |
| Other movements in 2015 | - | 74,407 | - | - | - | - | 74,407 | - | 74,407 |
| Balance at 31 December 2015 | 270,540 ====== | 1,651,405 ====== | (33,076) | - | 500,207 | (120,082) | 2,268,994 ====== | 14,250 ====== | 2,283,244 ======= |

RED ELÉCTRICA CORPORACIÓN, S.A. STATEMENTS OF RECOGNISED INCOME AND EXPENSE 31 DECEMBER 2015 AND 2014 IN THOUSANDS OF EUROS

(Free translation from the original in Spanish. In the event of discrepancy, the Spanish-language version prevails.)

| | <u>2015</u> | <u>2014</u> |
|--|-------------------|-------------------|
| | | |
| Profit for the year | 500,207 ====== | 465,069 ====== |
| | | |
| Measurement of financial instruments | 8,400 | 4,486 |
| Cash flow hedges | - | - |
| Grants, donations and bequests received | - | - |
| Actuarial gains and losses and other adjustments | (37) | 45 |
| Tax effect | (2,091) | (1,197) |
| Income and expense recognised directly in equity | 6,272 | 3,334 |
| | | |
| Measurement of financial instruments | - | - |
| Cash flow hedges | - | - |
| Grants, donations and bequests received | - | - |
| Tax effect | - | - |
| | | |
| Amounts transferred to the income statement | | |
| | | |
| | ====== | ====== |
| Total recognised income and expense | 506,479 | 468,403 |
| | ======= | ======= |

RED ELÉCTRICA CORPORACIÓN, S.A. STATEMENTS OF CASH FLOWS AT 31 DECEMBER 2015 AND 2014 IN THOUSANDS OF EUROS

(Free translation from the original in Spanish. In the event of discrepancy, the Spanish-language version prevails.)

| | 2015 | 2014 | |
|--|---------------------------------------|-----------|--|
| | | | |
| CASH FLOWS FROM OPERATING ACTIVITIES | 439,559 | 523,902 | |
| Profit for the year before tax | 507,870 | 474,426 | |
| Adjustments for: | (507,299) | (470,138) | |
| Depreciation and amortisation | 1,665 | 1,401 | |
| Change in provisions | 113 | 134 | |
| Finance income | (508,995) | (471,707) | |
| Finance costs | 28 | 38 | |
| Other income and expense | (110) | (4) | |
| Changes in operating assets and liabilities | (43,342) | 77,342 | |
| Trade and other receivables | (736) | 187 | |
| Other current assets | (14) | 6 | |
| Other current assets – Group companies and associates | (40,170) | 76,659 | |
| Trade and other payables | (2,422) | 490 | |
| Other cash flows from operating activities | 482,330 | 442,272 | |
| Interest paid | (28) | (36) | |
| Dividends received | 481,697 | 446,947 | |
| Interest received | 222 | 13 | |
| Income tax (paid) received | 439 | (4,373) | |
| Other amounts paid/received | - | (279) | |
| CASH FLOWS USED IN INVESTING ACTIVITIES | (14,803) | (174,625) | |
| Payments for investments | (14,803) | (174,639) | |
| Group companies and associates | (5,000) | (169,300) | |
| Property, plant and equipment, intangible assets and investment property | (679) | (5,321) | |
| Other assets | (9,124) | (18) | |
| Proceeds from sale of investments | - | 14 | |
| Other assets | - | 14 | |
| CASH FLOWS USED IN FINANCING ACTIVITIES | (424,874) | (349,070) | |
| Proceeds from and payments for equity instruments | (19,796) | (5,541) | |
| Acquisition and sale of own equity instruments | (19,796) | (5,541) | |
| Grants, donations and bequests received | | - | |
| Contribution of branch of activity | - | - | |
| Proceeds from and payments for financial liability instruments | (253) | 253 | |
| Bonds and other marketable securities | - | - | |
| Loans and borrowings | (253) | 253 | |
| Group companies and associates | · · · · · · · · · · · · · · · · · · · | - | |
| Redemption and repayment of borrowings | - | - | |
| Dividends and interest on other equity instruments paid | (404,825) | (343,782) | |
| Dividends | (404,825) | (343,782) | |
| NET INCREASE/DECREASE IN CASH AND CASH EQUIVALENTS | (118) | 207 | |
| Cash and cash equivalents at beginning of year | 238 | 31 | |
| Cash and cash equivalents at year end | 120 | 238 | |



Notes to the Annual Accounts 2015

(Free translation from the original in Spanish. In the event of discrepancy, the Spanish-language version prevails.)



(Free translation from the original in Spanish. In the event of discrepancy, the Spanish-language version prevails.)

Contents

| 1. AC | TIVITIES OF THE COMPANY | . 8 |
|--------------|---|-----|
| 2. BA | SIS OF PRESENTATION OF THE ANNUAL ACCOUNTS | . 8 |
| 3. PR | OPOSED DISTRIBUTION OF PROFITS | . 9 |
| 4. SIC | GNIFICANT ACCOUNTING PRINCIPLES | 10 |
| 5. PR | OPERTY, PLANT AND EQUIPMENT | 15 |
| 6. IN | VESTMENT PROPERTY | 17 |
| 7. OP | PERATING LEASES | 18 |
| 8. IN | VESTMENTS IN GROUP COMPANIES AND ASSOCIATES | 19 |
| 9. FIN | NANCIAL RISK MANAGEMENT POLICY | 21 |
| 10. | ANALYSIS OF FINANCIAL INSTRUMENTS | 22 |
| 11. | NON-CURRENT INVESTMENTS | 25 |
| 12. | TRADE AND OTHER RECEIVABLES | 26 |
| 13. | EQUITY | 26 |
| 14. | PROVISIONS | .29 |
| 15. | NON-CURRENT PAYABLES | 31 |
| 16. | TAXATION | 31 |
| 17. | NON-CURRENT ACCRUALS | .35 |
| 18. | CURRENT PAYABLES | .35 |
| 19. | TRADE AND OTHER PAYABLES | 36 |
| 20. ADDI | LATE PAYMENTS TO SUPPLIERS. "REPORTING REQUIREMENT", THIRD TIONAL PROVISION OF LAW 15/2010 OF 5 JULY 2010 | |
| 21. | INCOME AND EXPENSES | 37 |
| | | |



| | BALANCES AND TRANSACTIONS WITH GROUP COMPANIES, ASSOCIAT RELATED PARTIES | |
|-----|---|----|
| 23. | REMUNERATION OF THE BOARD OF DIRECTORS | 41 |
| 24. | MANAGEMENT REMUNERATION | 45 |
| 25. | SEGMENT REPORTING | 45 |
| | GUARANTEES AND OTHER COMMITMENTS WITH THIRD PARTIES AND ER CONTINGENT LIABILITIES | |
| 27. | ENVIRONMENTAL INFORMATION | 46 |
| 28. | OTHER INFORMATION | 46 |
| 29. | SHARE-BASED PAYMENT | 46 |
| 30. | EVENTS AFTER 31 DECEMBER 2015 | 46 |



(Free translation from the original in Spanish. In the event of discrepancy, the Spanish-language version prevails.)

1. ACTIVITIES OF THE COMPANY

Red Eléctrica Corporación, S.A. (hereinafter the Company) was incorporated in 1985 and its registered office is located in Alcobendas (Madrid). The Company's principal activities are as follows:

- Managing the corporate Group, which comprises investments in the share capital of its Group companies and investees.
- Rendering assistance and support services to its investees.
- Operating the buildings owned by the Company.

2. BASIS OF PRESENTATION OF THE ANNUAL ACCOUNTS

a) True and fair view

The accompanying annual accounts were authorised for issue by the Company's directors at their board meeting held on 23 February 2016 and have been prepared to give a true and fair view of the Company's equity and financial position at 31 December 2015 and 2014, as well as the results of its operations and changes in equity and cash flows for the years then ended.

The figures disclosed in the annual accounts are expressed in thousands of Euros, the Company's functional and presentation currency, rounded off to the nearest thousand. The annual accounts have been prepared on the basis of the accounting records of the Company in accordance with prevailing legislation and the Spanish General Chart of Accounts approved by Royal Decree 1514/2007 and the amendments thereto contained in Royal Decree-Law 1159/2010.

The Company holds investments in subsidiaries. Consequently, in accordance with prevailing legislation, the Company is the parent of a group of companies. Pursuant to generally accepted accounting principles in Spain, annual accounts must be prepared to give a true and fair view of the financial position of the Company, the results of operations and changes in its equity and cash flows. Details of investments in Group companies are provided in note 8.

The Company files separate consolidated annual accounts in accordance with International Financial Reporting Standards as adopted by the European Union (IFRS-EU) through Regulation (EC) 1606/2002 of the European Parliament and of the Council, and the related interpretations (IFRIC) adopted by the European Union.

The annual accounts for 2014 were approved by the shareholders at their general meeting held on 15 April 2015. The annual accounts for 2015 are currently pending approval by the shareholders. However, the directors of the Company consider that these annual accounts will be approved with no changes.



b) Mandatory accounting principles

The Company has not omitted any mandatory accounting principle with a material effect on the annual accounts.

c) Estimates and assumptions

The preparation of the annual accounts requires Company management to make judgements, estimates and assumptions that affect the application of accounting standards and the amounts of assets, liabilities, income and expenses. Estimates and assumptions are based on past experience and other factors that are considered reasonable given the circumstances. Actual results could differ from these estimates.

Although estimates are based on the best information available at 31 December 2015, future events may require increases or decreases in these estimates in subsequent years, which would be accounted for prospectively in the corresponding income statement as a change in accounting estimates, as required by the Spanish General Chart of Accounts.

d) Comparative information

The balance sheet, income statement, statement of changes in equity, statement of cash flows and the notes thereto for 2015 include comparative figures for the prior year, which formed part of the annual accounts for 2014. As permitted by the Spanish Accounting and Auditing Institute (ICAC) resolution of 29 January 2016 regarding the information on average payment periods to suppliers which must be disclosed in the notes to the annual accounts, no comparative information for 2014 is provided in note 20.

3. PROPOSED DISTRIBUTION OF PROFITS

The proposed distribution of profit for the year ended 31 December 2015, prepared by the directors and pending approval by the shareholders at the general meeting, is as follows (in thousands of Euros):

| Income Statement (Profit) | 500,207 |
|---------------------------|---------|
| | |
| Total | 500,207 |
| | ===== |
| DISTRIBUTION | |
| | |
| To reserves | 66,380 |
| To dividends: | |
| To interim dividend | 120,082 |
| To complementary dividend | 313,745 |
| | |
| Total remuneration | 500,207 |
| | ===== |



This proposed distribution entails a supplementary dividend of Euros 2.3194 per share, which would result in a total dividend for the year of Euros 3.2100 per share, calculated on the basis of total shares.

The interim dividend for the year is explained in note 13.

4. SIGNIFICANT ACCOUNTING PRINCIPLES

The accounting principles used in preparing the accompanying annual accounts are as follows:

a) Property, plant and equipment

Property, plant and equipment mainly comprise land and buildings and are measured at cost of construction or acquisition, as applicable. Cost of construction includes the following items, where applicable:

- Borrowing costs accrued on external financing during the construction period.
- Operating costs directly related with property, plant and equipment constructed for projects executed under the supervision and management of the Company.

The Company transfers work in progress to property, plant and equipment in use provided that the assets are in working condition.

Costs incurred to enlarge or improve items of property, plant and equipment which increase capacity or productivity or extend the useful life of the asset are capitalised as an increase in the cost of the related asset.

Repair and maintenance costs on property, plant and equipment that do not increase productivity or capacity and which do not lengthen the useful life of the assets are charged as expenses when incurred.

Property, plant and equipment are depreciated on a straight-line basis over the estimated useful life of the assets, which is the period during which the Company expects to use the assets, applying the following rates:

| | Annual depreciation rate |
|---------------------|--------------------------|
| Buildings | 2%-10% |
| Other installations | 4%-25% |

b) Investment property

The Company measures its investment property at cost of acquisition. The market value of the Company's investment property is disclosed in note 6.

Buildings are depreciated on a straight-line basis over the estimated useful life, which is the period during which the Company expects to use the assets (annual depreciation rate of 2%).



c) Leases

The Company classifies leases on the basis of whether substantially all the risks and rewards incidental to ownership of the leased asset are transferred.

Leases under which the lessor maintains a significant part of the risks and rewards of ownership are classified as operating leases.

Leases under which the significant risks and rewards of ownership of the goods are transferred to the Company are classified as finance leases. Assets recognised as finance leases are presented in the balance sheet based on the nature of the leased asset.

d) Financial assets

The Company classifies its financial assets into the following categories:

- <u>Loans and receivables</u>: non-derivative financial assets with fixed or determinable payments that
 are not quoted in an active market and which are not intended for trading in the near term. These
 assets are classified as current, except those maturing in over 12 months after the reporting date,
 which are classified as non-current.
 - Loans are initially recognised at fair value, including transaction costs incurred in arranging the loan, and are subsequently measured at amortised cost, which is basically the amount granted, less repayments of the principal, plus accrued interest receivable.
 - Receivables are initially recognised at fair value and subsequently measured at amortised cost using the effective interest method.
- Available-for-sale financial assets: investments that the Company intends to hold for an unspecified period of time which are likely to be disposed of to meet one-off liquidity needs or in response to interest rate fluctuations. They are classified as non-current, unless they are expected to be disposed of in less than one year and such disposal is feasible. These financial assets are measured at fair value, which is the quoted price at the reporting date in the case of securities quoted in an active market. Any gains or losses arising from changes in the fair value of these assets at the reporting date are recognised directly in equity until the assets are disposed of or impaired, whereupon the accumulated gains and losses are recognised in profit or loss. Impairment, where applicable, is calculated on the basis of discounted expected future cash flows. A significant or prolonged decline in the fair value of the asset below its cost is also objective evidence of impairment. Dividends from equity investments classified as available-for-sale are recognised in the income statement when the Company's right to receive payment is established.

In the case of share capital increases by a subsidiary that are fully subscribed through a non-monetary contribution consisting of a portfolio of securities classified under available-for sale financial assets, the Company adopts the response to query 1, published in the Spanish Accounting and Auditing Institute's Official Gazette (BOICAC) no. 77/2009, and any gains or losses arising from changes in the fair value at the date of the non-monetary contribution therefore continue to be recognised in the Company's equity. As provided for in Recognition and Measurement Standard 9.2.5.3. of the Spanish General Chart of Accounts, when an investment was made in a group company, jointly controlled entity or associate before it was classified as such, and valuation



adjustments for the investment were recognised directly in equity prior to this classification, these adjustments shall be maintained after classification, either until disposal or derecognition of the investment, at which point they shall be recognised in the income statement.

Equity investments in Group companies and associates: these investments are measured at cost less any accumulated impairment. If there is objective evidence that the carrying amount is not recoverable, the amount of the impairment loss is measured as the difference between the carrying amount and the recoverable amount, the latter of which is understood as the higher of the fair value less costs to sell and the present value of estimated future cash flows from the investment. Unless better evidence of the recoverable amount is available, when estimating impairment of such investments, the investee's equity is taken into consideration, corrected for any net unrealised gains existing at the measurement date. Impairment losses are recognised and reversed in the corresponding income statement.

e) Cash and cash equivalents

Cash and cash equivalents include cash on hand, demand deposits in financial institutions and other short-term, highly liquid investments.

f) Impairment

The Company analyses the recoverability of its assets at each reporting date and whenever events or changes in circumstances indicate that the carrying amount might not be recoverable. Impairment is deemed to exist when the carrying amount of an asset exceeds its recoverable amount. Impairment losses are recognised immediately in the income statement. An impairment loss is the difference between the carrying amount of an asset and its recoverable amount.

Recoverable amount is the higher of:

- Fair value less costs to sell
- Value in use

Recoverable amount is calculated on the basis of expected cash flows. Impairment is calculated for individual assets. Where the recoverable amount of an individual asset cannot be determined, the recoverable amount of the cash-generating unit (CGU) to which that asset belongs is calculated. Any reversals are recognised in the income statement.

g) Equity

The share capital of the Company is represented by ordinary shares.

Interim dividends are recognised as a reduction in equity for the year in which the dividend is declared, based on the consensus of the board of directors. Supplementary dividends are not deducted from equity until approved by the shareholders at their general meeting.



The consideration paid by the Company in the acquisition of own shares, including any directly attributable incremental costs, is deducted from equity until the shares are cancelled, reissued or disposed of. If these shares are subsequently sold, any amount received, net of any incremental costs directly attributable to the transaction, is recognised in equity.

h) Employee benefits

Pension obligations

The Company has defined contribution plans, whereby the benefit receivable by an employee upon retirement – based on their remuneration and fund returns – is determined by the contributions made. For these pension plans, the Company pays fixed contributions into a separate entity, and will have no legal or constructive obligation to pay further contributions if the fund does not hold sufficient assets to pay all employee benefits relating to employee service in the current and prior periods. Contributions to these plans are recognised under personnel expenses in the income statement.

- Other long-term employee benefits

Other long-term employee benefits include defined benefit plans for benefits other than pensions (such as medical insurance) for the Company's serving personnel. The expected costs of these benefits are recognised over the working life of the employees. These obligations are measured each year by independent qualified actuaries. Changes in actuarial assumptions are recognised, net of taxes, in reserves under equity in the year in which they arise, while the past service cost is recorded in the income statement.

This item also includes deferred remuneration schemes, which are measured each year.

i) Provisions

The Company makes provision for present obligations (legal or constructive) arising as a result of a past event whenever it is probable that an outflow of resources will be required to settle that obligation and a reliable estimate can be made of the amount of the obligation. Provision is made when the liability or obligation is recognised.

Provisions are measured at the present value of the estimated expenditure required to settle the obligation using a pre-tax interest rate that reflects the current market assessment of the time value of money and the specific risks of the obligation. The increase in the provision due to the passage of time is recognised as an interest expense.

j) Financial debt

Loans, payment obligations and similar commitments are initially recognised at the cash amount received, less transaction costs. Such debt is subsequently measured at amortised cost, using the effective interest method.

Financial debt is classified under current liabilities unless the debt falls due more than 12 months after the reporting date, in which case it is classified under non-current liabilities.



k) Trade payables

Trade payables are initially recognised at fair value and subsequently measured at amortised cost using the effective interest method. However, trade payables falling due in less than one year that have no contractual interest rate and are expected to be settled in the short term are measured at their nominal amount.

I) Income and expenses

Income and expenses are recognised on an accruals basis, irrespective of payments and receipts.

Interest income is recognised using the effective interest method. Dividends are recognised when the right to receive payment is established.

The Company, as the Parent of the Red Eléctrica Group, has adopted the Spanish Accounting and Auditing Institute's (ICAC) response to the query (Ref: 546/09) of 23 July 2009, regarding the classification for accounting purposes of a holding company's income and expenses in individual accounts and the method for determining revenues, and classifies dividends from investments held in investees and interest on loans extended to these companies as revenues.

m) Taxation

The income tax expense or tax income for the year comprises current tax and deferred tax. Current and deferred taxes are recognised as income or an expense and included in profit or loss for the year, except to the extent that the tax arises from a transaction or event that is recognised in the same year, directly in equity, or from a business combination.

Current tax is the estimated tax payable for the year using the enacted tax rates applicable to the current year and to any adjustment to tax payable in respect of previous years.

Tax credits and deductions arising from economic events occurring in the year are deducted from the income tax expense, unless there are doubts as to whether they can be realised.

Deferred taxes and the income tax expense are calculated and recognised using the liability method, based on temporary differences arising between the balances recognised in the financial information and those used for tax purposes. This method entails calculating deferred tax assets and liabilities on the basis of the differences between the carrying amount of the assets and liabilities and their tax base, applying the tax rates that are objectively expected to apply to the years when the assets are realised and the liabilities settled.

Deferred tax assets are recognised provided that it is probable that sufficient taxable profits will be available against which the deductible temporary differences can be utilised.

As the Parent of the tax group, the Company records the total consolidated income tax payable (recoverable) with a debit (credit) to receivables from (payables to) Group companies and associates.



n) Insurance

The Company has taken out various insurance policies to cover the risks to which it is exposed through its activities. These risks mainly comprise damage that could be caused to its facilities and possible claims that might be lodged by third parties due to the Company's activities. Insurance premium expenses are recognised in the income statement on an accruals basis. Payouts from insurance companies in respect of claims are recognised in the income statement applying the matching of income and expenses principle.

o) Share-based payments

The Company has implemented share purchase schemes whereby employees can opt to receive part of their annual remuneration in the form of shares in the Company. This remuneration is measured based on the closing quotation of these Company shares at the delivery date. The costs incurred on such schemes are recognised under personnel expenses in the income statement. All shares delivered as payment are taken from the own shares held the Company.

p) Transactions between Group companies

Transactions between Group companies are recognised at the fair value of the consideration given or received. The difference between this value and the amount agreed is recognised in line with the underlying economic substance of the transaction.

5. PROPERTY, PLANT AND EQUIPMENT

Movement in property, plant and equipment and details of accumulated depreciation and impairment during 2015 and 2014, in thousands of Euros, are as follows:



| | 31 December <u>2013</u> | Additions | <u>Disposals</u> | <u>Transfers</u> | 31 December <u>2014</u> | <u>Additions</u> | <u>Disposals</u> | <u>Transfers</u> | 31 December <u>2015</u> |
|--|-------------------------------|-----------|------------------|------------------|-------------------------------|------------------|------------------|------------------|-------------------------------|
| Cost | | | | | | | | | |
| Land and buildings | 66,780 | 4,545 | - | - | 71,325 | 85 | - | 1,786 | 73,196 |
| Other installations, machinery, equipment, furniture and other items | 14.074 | 776 | | | 14.050 | | | | 14.050 |
| | 14,074 | | - | - | 14,850 | - | - | - (1.706) | 14,850 |
| Under construction and advances | 1,786 | - | - | - | 1,786 | 594 | - | (1,786) | 594 |
| | | | | | | | | | |
| Total cost | 82,640 | 5,321 | - | - | 87,961 | 679 | - | - | 88,640 |
| Accumulated depreciation | | | | | | | | | |
| Buildings | (13,689) | (1,183) | - | - | (14,872) | (1,279) | - | - | (16,151) |
| Other installations, machinery, equipment, | | - | | | | - | | | |
| furniture and other items | (13,468) | (174) | - | - | (13,642) | (342) | - | - | (13,984) |
| Total accumulated depreciation | (27,157) | (1,357) | - | | (28,514) | (1,621) | - | | (30,135) |
| | | | | | | | | | |
| Impairment of facilities | - | - | - | - | - | - | - | - | - |
| | ====== | ====== | ====== | ====== | ====== | ====== | ====== | ====== | ====== |
| Carrying amount | 55,483 | 3,964 | - | - | 59,447 | (942) | - | - | 58,505 |
| | ====== | ======= | ======= | ======= | ====== | ======= | ======= | ======= | ======= |



Additions to property, plant and equipment in 2015 reflect the expenses incurred in adapting the building in Tres Cantos, acquired from the Madrid regional government in 2014, which were capitalised as an increase in the value of property, plant and equipment.

Additions to property, plant and equipment under construction and advances in 2015 basically comprise work in progress on the property, plant and equipment mentioned above.

Transfers from property, plant and equipment under construction to land and buildings during 2015 comprise buildings.

At 31 December 2015 the Company has fully depreciated property, plant and equipment with a cost of Euros 13,611 thousand (Euros 13,503 thousand in 2014), Euros 12,746 thousand of which are other installations (Euros 12,638 thousand in 2014).

Law 16/2012, which introduced several tax measures to consolidate public finances and boost economic activity, provided for the revaluation of property, plant and equipment and/or investment property using the ratios set forth in this Law, with a credit to a revaluation reserve under equity. According to the Spanish Accounting and Auditing Institute Resolution of 31 January 2013, any revaluation of balances should be recognised in the annual accounts for 2013. Pursuant to this Law, the Company revalued its property, plant and equipment on 1 January 2013, making a single tax payment of 5% of the revalued amount.

The amount resulting from the revaluation, net of the single 5% tax payment, was credited to reserves (see note 16). The balancing entries were recognised under the pertinent revalued asset items, with no changes to the accumulated depreciation recorded at that date (Euros 6,304 thousand under land and buildings; Euros 56 thousand under other installations).

The net increase in value deriving from the revaluation is depreciated over the remaining useful life of the revalued assets. The revaluation has led to an increase of Euros 191 thousand in the depreciation charge for 2015 (Euros 192 thousand in 2014).

6. INVESTMENT PROPERTY

Movement in investment property in 2015 and 2014, in thousands of Euros, is as follows:



| | 31 December <u>2013</u> | <u>Additions</u> | <u>Transfers</u> | 31 December <u>2014</u> | Additions | <u>Transfers</u> | 31 December <u>2015</u> |
|--------------------------------|-------------------------------|------------------|------------------|-------------------------------|-----------|------------------|-------------------------------|
| Investment property | 2,910 | - | - | 2,910 | - | - | 2,910 |
| Total cost | 2,910 | - | - | 2,910 | - | - | 2,910 |
| Accumulated depreciation | (349) | (44) | - | (393) | (44) | - | (437) |
| Total accumulated depreciation | (349) | (44) | - | (393) | (44) | - | (437) |
| | ===== | ===== | ===== | ==== | ===== | ===== | ==== |
| Carrying amount | 2,561 | (44) | - | 2,517 | (44) | - | 2,473 |
| | ===== | ===== | ===== | ===== | ===== | ===== | ===== |

Investment property has a market value of approximately Euros 3 million in 2015 and 2014 and does not generate or incur significant operating income or expenses.

7. OPERATING LEASES

The Company has leased certain assets to Group companies. The types of assets leased under operating leases, in thousands of Euros, are as follows:

| | 31 | 31 |
|--|-------------|-------------|
| | December | December |
| | <u>2015</u> | <u>2015</u> |
| Cost | | |
| Land and buildings | 73,196 | 66,780 |
| Other installations, machinery, equipment, | | |
| furniture and other items | 14,850 | 14,074 |
| Total cost | 88,046 | 80,854 |
| Accumulated depreciation | | |
| Buildings | (16,151) | (16,039) |
| Other installations, machinery, equipment, | | |
| furniture and other items | (13,984) | (13,774) |
| Total accumulated depreciation | (30,135) | (29,813) |
| | ====== | ======= |
| Carrying amount | 57,911 | 51,041 |
| | ======= | ======= |

The Company has entered into operating lease agreements with Red Eléctrica de España, S.A.U. (REE), Red Eléctrica Infraestructuras de Telecomunicación, S.A.U. (REINTEL) and Red Eléctrica Internacional, S.A.U., (REI) whereby it leases, to these Group companies certain areas inside the buildings it owns.



These agreements are renewed periodically and in 2015 generated income of Euros 9,933 thousand vis-à-vis REE (Euros 10,102 thousand in 2014), Euros 257 thousand vis-à-vis REINTEL and Euros 5 thousand vis-à-vis REI (Euros 215 thousand in 2014).

8. INVESTMENTS IN GROUP COMPANIES AND ASSOCIATES

At 31 December 2015 and 2014, none of the Group companies in which the Company holds a direct or indirect interest is listed on the stock exchange.

Details of investments in Group companies and associates at 31 December 2015, in thousands of Euros, are as follows:



RED ELÉCTRICA CORPORACIÓN S A Details of investments at 31 December 2015 (Expressed in thousands of Euros)

| Company - Registered office - Principal activity | | rcentage ership (1) Indirect | Carrying amount | Subscribed share capital | Share premium | Reserves | Other | Profit/(loss) for the year | Operating profit/(loss) | Dividends received |
|---|------|------------------------------------|-----------------|-----------------------------|---------------|----------|----------|-------------------------------|-------------------------|--------------------|
| A) Fully consolidated subsidiaries | | | | | | | | | | |
| Red Eléctrica de España, S.A.U. (REE) | 100% | | 1,014,326 | 800,006 | 54,319 | 557,497 | (99,043) | 548,198 | 928,107 | 476,918 |
| Paseo Conde de los Gaitanes, 177. Alcobendas. Madrid. (Spain). Transmission and operation of the Spanish electricity system and management of the transmission network. | | | | | | | | | | |
| Red Eléctrica Internacional, S.A.U. (REI) - Paseo Conde de los Gaitanes, 177. Alcobendas. Madrid. (Spain). | 100% | - | 132,640 | 60,010 | 72,630 | 26,872 | 1,230 | 3,481 | 1,391 | - |
| International investments. Rendering of advisory, engineering, and construction services. Performance of electricity activities outside the Spanish electricity system. | | | | | | | | | | |
| Red Eléctrica Infraestructuras de Telecomunicación, S.A.U. (REINTEL) - Paseo Conde de los Gaitanes, 177. Alcobendas. Madrid. (Spain). - Rendering of advisory, engineering, construction and telecommunications services. | 100% | - | 74,417 | 30,000 | 44,417 | (63) | (787) | 18,151 | 36,048 | - |
| Red Eléctrica Infraestructuras en Canarias, S.A.U. (REINCAN) - Juan de Quesada, 9. Las Palmas de Gran Canaria (Spain) - Construction of energy storage facilities in non-mainland and isolated systems. | 100% | - | 5,000 | 5,000 | - | - | - | (92) | (128) | - |
| Red Eléctrica de España Finance, B.V. (RBV) - Hoogoorddreef 15. Amsterdam (Netherlands). - Financing activities. - Incorporated in 2003 in the Netherlands to issue debt on behalf of the Red Eléctrica Group. | 100% | - | 2,000 | 18 | 1,982 | - | - | 214 | (155) | 213 |
| Red Eléctrica Financiaciones, S.A.U. (REF) - Paseo Conde de los Gaitanes, 177. Alcobendas. Madrid. (Spain) Financing activities. | 100% | - | 60 | 60 | - | 5,484 | - | 2,272 | (205) | |
| Redcor Reaseguros, S.A (REDCOR) - 26, Rue Louvigny. (Luxembourg). - Reinsurance activities. - Incorporated in 2010 in Luxembourg in order to reinsure the risks of the Group companies, thereby guaranteeing better access to international reinsurance markets. | 100% | - | 4,500 | 4,500 | | - | 28,795 | 5,215 | 6,417 | - |
| Red Eléctrica Andina, S.A. (REA) - Av. Alfonso Ugarte Nº 536 Cercado. Arequipa (Peru). - Rendering of line and substation maintenance services. | | 100%(a) | 31 | 34 | - | 666 | - | 316 | 434 | - |
| Red Eléctrica del Sur, S.A. (REDESUR) - Juan de la Fuente, 453. Lima (Peru) Electricity transmission and operation and maintenance of electricity transmission networks. | - | 55%(a) | 8,930 | 11,940 | - | 9,392 | - | 3,382 | 7,259 | 1,303 |
| Transmisora Eléctrica del Sur, S.A. (TESUR) - Juan de la Fuente, 453. Lima (Peru) Electricity transmission and operation and maintenance of electricity transmission networks. | - | 55%(d) | 32,386 | 35,641 | - | (25) | (2,054) | (1,012) | 2,338 | - |
| Transmisora Eléctrica del Sur 2 , S.A. (TESUR 2) - Juan de la Fuente, 453. Lima (Peru) Electricity transmission and operation and maintenance of electricity transmission networks. | | 66.25%(c) | 4,576 | 4,593 | - | (178) | • | 70 | (34) | - |
| Red Eléctrica Chile, SpA (RECH) - Avenida El Golf nº40, piso 20. Comuna de Las Condes, Santiago (Chile) - Acquisition, holding, management and administration of securities. | - | 100%(a) | 711 | • | | | | (28) | (37) | |
| B) Proportionately consolidated companies | | | | | | | | | | |
| Interconexión Eléctrica Francia-España, S.A.S. (INELFE) - Tour Initiale, 1 Terrasse Bellini – 92919 Paris La Défense Cedex. Paris (France). - Study and execution of Spain-France interconnections. | - | 50%(b) | 1,000 | 2,000 | - | 2,445 | 9,269 | 2,736 | 3,970 | - |

(1) Equivalent to voting rights.
(2) As per the financial statements harmonised with the Company's accounting criteria and translated to Euros at the closing exchange rate.
(3) As per the audited financial statements harmonised with the Company's accounting criteria and translated to Euros at the closing exchange rate.

The Company holds all of the share capital of REE, the company that performs the functions of transmission agent, system operator and transmission network manager of the Spanish electricity system subject to the provisions of Electricity Industry Law 24/2013 and related provisions formerly applicable to Red Eléctrica de España, S.A. as system operator and transmission network manager. The Company may not transfer the shares of this subsidiary, which conducts regulated activities in Spain, to third parties.

⁽a) Investment through Red Eléctrica Internacional, S.A.U.

⁽b) Investment through Red Eléctrica de España S.A.U. (c) 25% investment through Red Eléctrica Internacional and 75% through REDESUR. (d) Investment in 2014 through Red Eléctrica Internacional S.A.U. and in 2015 through Red Eléctrica del Sur, S.A.



Transmisora Eléctrica del Sur 2, S.A. (TESUR2) was incorporated in March 2015, with the principal activity of electricity transmission and the operation and maintenance of electricity transmission networks. Upon its incorporation, this company was 25% owned by REI, whilst the remaining 75% interest was held by Red Eléctrica del Sur, S.A. (REDESUR).

An agreement was signed in July 2015 for the sale of the shares in Transmisora Eléctrica del Sur, S.A. (TESUR) by REI (55% interest) and AC Capitales (45%) to REDESUR, which is now the sole shareholder of TESUR. REI holds 55% of the shares in REDESUR.

In July 2015, the Company incorporated REINTEL following the spin-off, through a split-off, of the Telecommunications line of business from REI, with retrospective effect from 1 January 2015. The carrying amount of the investment in REINTEL at the date of its incorporation was Euros 74,417 thousand (see note 13).

In 2015, REI increased its capital through a non-monetary contribution valued at Euros 10 thousand, with a share premium of Euros 72,630 thousand. The capital increase was subscribed with the contribution of REC's investment in the share capital of Redes Energéticas Nacionais, SGPS, S.A. (hereinafter REN). The value of the investment at the date of its contribution was Euros 72,640 thousand (see note 11).

In September 2015, the Company incorporated Red Eléctrica de Infraestructuras en Canarias S.A.U. (REINCAN), whose statutory activity comprises the construction of energy storage facilities in non-mainland and isolated systems.

In November 2015 REI, as sole shareholder, incorporated Red Eléctrica Chile SpA (RECH), whose activity comprises the acquisition, holding, administration and management of the Group's investments in Chile.

On 1 May 2012 the Bolivian government nationalised Transportadora de Electricidad S.A. (hereinafter TDE) through Supreme Decree 1214, and this company therefore left the group on that date. In 2014, REI reached a final agreement with the Bolivian government on the compensation for the aforementioned nationalisation. This compensation was recognised in the 2014 annual accounts of REI and, therefore, of the Group.

9. FINANCIAL RISK MANAGEMENT POLICY

The Company's financial risk management policy establishes principles and guidelines to ensure that any significant risks that could affect the objectives and activities of the Group are identified, analysed, assessed, managed and controlled, and that these processes are carried out systematically and adhering to uniform criteria.

A summary of the main guidelines that comprise this policy is as follows:

- Risk management should be fundamentally proactive and directed towards the medium and long term, taking into account possible scenarios in an increasingly global environment.



- Risk should generally be managed in accordance with consistent criteria, distinguishing between the importance of the risk (probability/impact) and the investment and resources required to reduce it.
- Financial risk management should be focused on avoiding undesirable variations in the Company's core value, rather than generating extraordinary profits.

The Company's finance management is responsible for managing financial risk, ensuring consistency with the strategy and coordinating the risk management process, by identifying the main financial risks and defining the initiatives to be taken, based on different financial scenarios.

The methodology for identifying, measuring, monitoring and controlling risk, as well as the management indicators and measurement and control tools specific to each risk, are documented in the financial risk manual.

The main risk to which the Company is exposed is credit risk, as debt transactions are carried out with the other Group companies, which assume the market and liquidity risks. Credit risk is managed through policies that contain certain requirements regarding counterparty credit quality, and further guarantees are requested when necessary. At 31 December 2015 the Company does not consider there to be any risk as regards the recoverability of receivables.

In 2014, the Company was exposed to price risk relating to capital investments classified as available for sale in the balance sheet. Investments available for sale on quoted markets basically comprised the 5% interest held by the Company in REN.

In 2015 the Company made a non-monetary contribution consisting of this investment in REN, in order to subscribe a share capital increase through a non-monetary contribution carried out by the Group company REI (see note 11).

10. ANALYSIS OF FINANCIAL INSTRUMENTS

a) Analysis by category

At 31 December 2015 and 2014 the carrying amounts of each category of financial instruments, except investments in Group companies, are as follows (in thousands of Euros):



Financial assets

Financial instruments by category 31/12/2015

| | 31/12/2015 | | | | | |
|---|------------------------------|--------------------|--------------|--|--|--|
| | Available-for-sale financial | Loans and | Total | | | |
| | <u>assets</u> | <u>receivables</u> | <u>10tai</u> | | | |
| Loans to Group companies and associates | - | 168,000 | 168,000 | | | |
| Equity instruments | 4,435 | - | 4,435 | | | |
| Other financial assets | - | 13 | 13 | | | |
| | | | | | | |
| Non-current | 4,435 | 168,013 | 172,448 | | | |
| | ====== | ====== | ====== | | | |
| Loans to Group companies and associates | - | 959,631 | 959,631 | | | |
| Other financial assets | - | 12 | 12 | | | |
| Trade and other receivables | - | 825 | 825 | | | |
| | | | | | | |
| Current | - | 960,468 | 960,468 | | | |
| | ====== | ====== | ====== | | | |
| | Total 4,435 | 1,128,481 | 1,132,916 | | | |
| | ====== | ======= | ======= | | | |

Financial instruments by category

31/12/2014

| | 31/12/2014 | | | | | |
|---|--|-------------|--------------|--|--|--|
| | Available-for-sale financial Loans and | | | | | |
| | <u>assets</u> | receivables | <u>Total</u> | | | |
| Loans to Group companies and associates | - | 593,262 | 593,262 | | | |
| Equity instruments | 64,241 | - | 64,241 | | | |
| Other financial assets | - | 13 | 13 | | | |
| | | | | | | |
| Non-current | 64,241 | 593,275 | 657,516 | | | |
| | ====== | ====== | ====== | | | |
| Loans to Group companies and associates | - | 462,557 | 462,557 | | | |
| Other financial assets | - | - | - | | | |
| Trade and other receivables | - | 40,075 | 40,075 | | | |
| Current | | 502,632 | 502,632 | | | |
| | ====== | ======= | ====== | | | |
| Tota | l 64,241 | 1,095,907 | 1,160,148 | | | |
| | ====== | ====== | ====== | | | |



• Financial liabilities

| | Financial instruments by category |
|--------------------------------|-----------------------------------|
| | 31/12/2015 |
| | <u>Debts and payables</u> |
| Group companies and associates | 1,546 |
| Other financial liabilities | 16 |
| | |
| Non-current | 1,562 |
| | ====== |
| Loans and borrowings | 13 |
| Group companies and associates | 1,375 |
| Current payables | 125,196 |
| Trade and other payables | 6,698 |
| Current | 133,282 |
| | ====== |
| Total | 134,844 |
| | ====== |
| | Financial instruments by category |
| | 31/12/2014 |
| | Debts and payables |
| Group companies and associates | 1,546 |
| Other financial liabilities | 16 |
| Non-current | 1,562 |
| | ====== |
| Loans and borrowings | 266 |
| Group companies and associates | 20,576 |
| Current payables | 118,595 |
| Trade and other payables | 20,451 |
| Current | 159,888 |
| Total | ====== 161,450 |



b) Analysis by maturity

Financial assets

| | Maturity of financial assets | | | |
|---|------------------------------|------------------|--------------|--|
| | <u>2016</u> | Subsequent years | <u>Total</u> | |
| Equity instruments | - | 4,435 | 4,435 | |
| Loans to Group companies and associates | 959,631 | 168,000 | 1,127,631 | |
| Other financial assets | 12 | 13 | 25 | |
| Trade and other receivables | 825 | - | 825 | |
| | | | | |
| | 960,468 | 172,448 | 1,132,916 | |
| | ======= | ======= | ======= | |

• Financial liabilities

| | Maturity of financial liabilities | | | | |
|--------------------------------|-----------------------------------|------------------|--------------|--|--|
| | <u>2016</u> | Subsequent years | <u>Total</u> | | |
| Loans and borrowings | 13 | - | 13 | | |
| Group companies and associates | 1,375 | 1,546 | 2,921 | | |
| Trade and other payables | 131,894 | - | 131,894 | | |
| Other financial liabilities | - | 16 | 16 | | |
| | | | | | |
| | 133,282 | 1,562 | 134,844 | | |
| | ======= | ======= | ====== | | |

11. NON-CURRENT INVESTMENTS

Details of non-current investments at 31 December 2015 and 2014 are as follows (in thousands of Euros):

| | 31 | 31 |
|------------------------|----------|----------|
| | December | December |
| | 2015 | 2014 |
| Equity instruments | 4,435 | 64,241 |
| Other financial assets | 13 | 13 |
| | | |
| | 4,448 | 64,254 |
| | ===== | ===== |

Equity instruments in 2015 reflect the Euros 4,435 thousand investment (Euros 8 in 2014) in 11 economic interest groups (EIGs) engaged in the lease of assets managed by an unrelated company, which retains most of the rewards and risks of the activity, while the Company only avails of the tax incentives regulated in Spanish legislation. The Company recognises the finance income generated due



to the difference between income tax payable to the taxation authorities in respect of recognised tax losses incurred by the EIGs and the investments in those EIGs (see notes 16 and 21-c).

Furthermore, in 2014 investments in equity instruments classified as available for sale comprised the 5% interest held by the Company in REN, a holding company that encompasses the operation and use of electricity transmission assets and various gas infrastructure in Portugal. The value of this investment is subject to the listed share price (Euros 2.406 per share at 31 December 2014).

In 2015 the Company made a non-monetary contribution consisting of this investment in REN, in order to subscribe a share capital increase through a non-monetary contribution carried out by the Group company REI. The value of the investment at the date of its contribution was Euros 72,640 thousand.

12. TRADE AND OTHER RECEIVABLES

Details at 31 December 2015 and 2014, in thousands of Euros, are as follows:

| | 31 | 31 |
|--|-------------|-------------|
| | December | December |
| | <u>2015</u> | <u>2014</u> |
| Trade receivables from Group companies and associa | 4 | - |
| Other receivables | 821 | 84 |
| Public entities, other | - | 39,991 |
| | | |
| | 825 | 40,075 |
| | ===== | ===== |

Other receivables in 2015 essentially reflect the outstanding amount in connection with the own shares sold in 2015.

Public entities, other in 2014 included Euros 28,351 thousand in respect of recoverable income tax for 2013, based on the return filed by the Company in 2014 as the head of the tax group, and a recoverable amount of Euros 11,640 thousand, based on the tax return for 2012 filed by the Company in 2014 as the head of the tax group. These balances were settled in 2015.

13. EQUITY

a) Capital risk management

The Group's management of its companies' capital is aimed at safeguarding their capacity to continue operating as a going concern, so as to provide shareholder remuneration while maintaining an optimum capital structure to reduce the cost of capital.

To maintain and adjust the capital structure, the Company can adjust the amount of dividends payable to shareholders, reimburse capital or issue shares.



Given the Company's activity and its investees' capacity to generate funds, the Company is not significantly exposed to capital risk.

b) Capital and reserves

- Capital

At 31 December 2015 and 2014 the Company's share capital is represented by 135,270,000 bearer shares with a par value of Euros 2 each, subscribed and fully paid, and carrying the same voting and profit-sharing rights. The Company's shares are quoted on the four Spanish stock exchanges.

The Company, as Parent of the Red Eléctrica Group, is subject to the shareholder limitations stipulated in the twenty-third additional provision of Law 54/1997 of 27 November 1997 and article 30 of the Electricity Industry Law 24/2013 of 26 December 2013.

Pursuant to this legislation, any individual or entity may hold investments in the Company, provided that the sum of their direct or indirect interests in its share capital does not exceed 5% and their voting rights do not surpass 3%. These shares may not be syndicated for any purpose. Voting rights at the Parent are limited to 1% in the case of entities that carry out activities in the electricity sector, and individuals and entities that hold direct or indirect interests exceeding 5% of the share capital of such companies, without prejudice to the limitations for generators and suppliers set forth in article 30 of the Electricity Industry Law 24/2013 of 26 December 2013. The shareholder limitations with regard to the Parent's share capital are not applicable to Sociedad Estatal de Participaciones Industriales (SEPI), which in any event will continue to hold an interest of no less than 10%. At 31 December 2015 and 2014 SEPI holds a 20% interest in the Company's share capital.

Reserves

This item includes:

Legal reserve

Spanish companies are obliged to transfer 10% of the profits for the year to a legal reserve until such reserve reaches an amount equal to 20% of the share capital. This reserve is not distributable to shareholders and may only be used to offset losses if no other reserves are available. Under certain circumstances, it may also be used to increase share capital. At 31 December 2015 and 2014 the legal reserve amounts to 20% of share capital (Euros 54,199 thousand).

- Revaluation reserve, Law 16/2012 of 27 December 2012

In accordance with Law 16/2012 of 27 December 2012, which introduced several tax measures to consolidate public finances and boost economic activity, the Company revalued its property, plant and equipment. The associated revaluation reserve amounted to Euros 6,042 thousand, net of the 5% capital gains tax. There were no movements in the revaluation reserve during 2015.

The revaluation is open to inspection by the Spanish taxation authorities for a three-year period from the date of filing the 2012 income tax return. Once the balance has been inspected and agreed, or the three-year period has elapsed, it may be used to offset losses or increase the Company's capital. Once a period of ten years has elapsed this balance may be released to freely distributable reserves.



The balance of this account will only be distributable, either directly or indirectly, to the extent that gains have been realised.

- Other reserves

Other reserves primarily include voluntary reserves of the Company and first-time application reserves, amounting to Euros 1,232,316 thousand and Euros 19,895 thousand, respectively, at 31 December 2015 (Euros 1,169,209 thousand and Euros 19,895 thousand, respectively, at 31 December 2014). Both of these reserves are freely distributable.

At 31 December 2015 and 2014 this item also comprises statutory reserves totalling Euros 264,546 thousand, notably including the property, plant and equipment revaluation reserve amounting to Euros 247,022 thousand created by the Parent in 1996. This reserve may be used, free of taxation, to offset accounting losses and increase share capital or, ten years after its creation, it may be transferred to freely distributable reserves, in accordance with Royal Decree-Law 2607/1996.

Moreover, following the spin-off of the Telecommunications activity from REI to REINTEL, through a split-off, a reserve was generated in an amount of Euros 74,407 thousand in 2015, reflecting the difference between the value of the net assets spun off to REINTEL (Euros 74,417 thousand) and the value of the Company's investment in this business through REI.

As provided for by article 25 of Law 27/2014 of 27 November 2014, the tax group headed by the Company has created a capitalisation reserve of Euros 29,110 thousand, which is held by REE, as permitted by article 62.1 d) of the aforementioned Law. This reserve will be restricted for a period of five years. Each tax group company has adjusted income tax for the year in connection with this reserve (see note 16).

Own shares

At 31 December 2015 the Company held 437,187 own shares representing 0.32% of its share capital, with a total par value of Euros 874 thousand and an average acquisition price of Euros 75.66 per share (in 2014, 147,203 shares representing 0.11% of capital, with a total par value of Euros 294 thousand and an average acquisition price of Euros 70.59 per share).

These shares have been recognised as a reduction in equity for an amount of Euros 33,076 thousand at 31 December 2015 (Euros 10,390 thousand in 2014).

The Company has complied with the requirements of article 509 of the Spanish Companies Act, which provides that the par value of acquired shares listed on official secondary markets, together with those already held by the Parent and its subsidiaries, must not exceed 10% of the share capital. The Group subsidiaries do not hold own shares or shares in the Company.

- Profit for the year

Profit for the year totals Euros 500,207 thousand (Euros 465,069 thousand in 2014).

Interim dividends and proposed distribution of dividends by the Company

The interim dividend authorised by the board of directors in 2015 has been recognised as a Euros 120,082 thousand reduction in equity at 31 December 2015 (Euros 112,463 thousand at 31 December 2014).

On 22 December 2015 the Company's board of directors agreed to pay an interim dividend of Euros 0.8906 (gross) per share with a charge to 2015 profit, which was paid on 4 January 2016.



The cash flow forecast for the period from 30 November 2015 to 4 January 2016 indicated sufficient liquidity to allow the distribution of this dividend. As such, the following provisional liquidity statement was drawn up pursuant to article 277 section a) of the Spanish Companies Act:

| <u>Liquidity statement</u> | Thousands |
|---|-----------|
| | of Euros |
| Available funds at 30/11/15: | |
| Non-current credit facilities available | - |
| Current credit facilities available | 50,000 |
| Current investments and cash | 237 |
| Forecast collections: | |
| Current transactions | 2,604 |
| Financial transactions | 131,618 |
| Forecast payments: | |
| Current transactions | (30,564) |
| Financial transactions | (2,100) |
| Forecast available funds at 04/01/16 | 151,795 |
| | ====== |

Based on the cash flow forecast at the approval date, no limitation on the availability of funds was or is expected to arise. Furthermore, as reflected in the accompanying annual accounts, and as foreseen at the distribution date, profit for 2015 allows for the distribution of this interim dividend.

c) Valuation adjustments

At 31 December 2015 this item reflects valuation adjustments to available-for-sale financial assets due to fluctuations in the listed share price of the 5% investment held by the Company in REN until the subscription of the capital increase, with a non-monetary contribution from the Group company REI (see note 11). At 31 December 2014 the valuation adjustments to available-for-sale financial assets were due to fluctuations in the listed share price during the year.

14. PROVISIONS

Movement in 2015 and 2014, in thousands of Euros, is as follows:

| | 31 December <u>2013</u> | Additions | <u>Applications</u> | Actuarial gains and losses | <u>Reversals</u> | 31 December <u>2014</u> | Additions | <u>Applications</u> | Actuarial gains and losses | Reversals | 31 December <u>2015</u> |
|----------------------------------|-------------------------------|-----------|---------------------|----------------------------|------------------|-------------------------------|-----------|---------------------|----------------------------|-----------|-------------------------------|
| Provisions for employee benefits | 356 | 135 | (278) | (44) | - | 169 | 113 | - | 38 | - | 320 |
| Other provisions | 3,000 | - | - | - | - | 3,000 | - | - | - | - | 3,000 |
| | | | | | | | | | | | |
| | 3,356 | 135 | (278) | (44) | - | 3,169 | 113 | - | 38 | - | 3,320 |
| | ====== | | ====== | ====== | ====== | ====== | | ====== | ====== | ====== | ====== |



Provisions for employee benefits include future commitments (medical insurance) undertaken by the Company on behalf of its employees for their retirement, calculated based on actuarial studies. The following assumptions were used for 2015 and 2014:

| | | |
|-----------------|----------------------------|----------------------------|
| | Actuari | al assumptions |
| | 2015 | 2014 |
| Discount rate | 2.33% | 2.06% |
| Cost increase | 3.00% | 4.00% |
| Mortality table | PERM/F 2000 new production | PERM/F 2000 new production |

The effect of a percentage increase or decrease in the assumed medical insurance cost trend rates, in thousands of Euros, is as follows:

| | <u>+1%</u> | <u>-1%</u> |
|--|------------|------------|
| Current service cost | 1 | (1) |
| Interest cost of net post-employment medical costs | - | - |
| Accumulated post-employment benefit obligation for medical insurance | 24 | (17) |

Conversely, the effect of a decrease of half a percentage point in the discount rate used for medical insurance costs from 2.33% to 1.83%, in thousands of Euros, is as follows:

| | <u>Discount rate</u> | | |
|--|----------------------|-------|--------------------|
| | 2.33% | 1.83% | Sensitivity |
| Current service cost | 3.8 | 4.4 | 0.6 |
| Interest cost of net post-employment medical | | | |
| costs | 0.5 | 0.5 | - |
| | | | |
| Accumulated post-employment benefit obligation | | | |
| for medical insurance | 59 | 70 | 11 |

The accrued amounts are recognised as personnel expenses or finance costs, depending on their nature. Personnel expenses and finance costs recognised in the income statement for 2015 amount to Euros 3.8 thousand and Euros 0.5 thousand, respectively (Euros 0.8 thousand and Euros 1.2 thousand, respectively, in 2014). Any variations in the calculation of the present value of these obligations due to actuarial gains and losses are recognised in equity as reserves. In 2015 reserves of Euros 38 thousand were recognised in equity in this respect (Euros -44 thousand in 2014).

Other provisions reflect the amounts recorded by the Company every year to cover potential unfavourable rulings handed down in relation to third-party claims.



15. NON-CURRENT PAYABLES

At 31 December 2015 non-current payables comprise non-current security deposits received amounting to Euros 16 thousand (Euros 16 thousand in 2014).

16. TAXATION

The Company has filed consolidated tax returns since 2002. The Company is the parent of tax group no. 57/02.

a) Reconciliation of accounting profit and taxable income

Due to the treatment permitted by fiscal legislation of certain transactions, accounting profit differs from taxable income. A reconciliation of accounting profit for 2015 and 2014 with the taxable income that the Company expects to declare after approval of the annual accounts is as follows (in thousands of Euros):

| | <u>2015</u> | <u>2014</u> |
|---|-------------|-------------|
| Accounting profit for the year before tax | 507,870 | 474,426 |
| Permanent differences | (480,561) | 198 |
| | | |
| Taxable accounting income | 27,309 | 474,624 |
| Temporary differences: | | |
| Originating in current year | 1,756 | 112 |
| Reversals of prior years | 173 | 226 |
| | | |
| | 1,929 | 338 |
| EIG charges | (34,798) | (18,470) |
| | | |
| Taxable income/(Tax loss) | (5,560) | 456,492 |
| | ===== | ===== |

Permanent differences primarily relate to dividends from REE in 2015 and dividends from entities domiciled outside Spain in 2014.

In 2015 and 2014, adjustments were made to taxable income to reflect recognition of the EIGs in which the Group has interests, amounting to Euros 34,798 thousand and Euros 18,470 thousand, respectively.

b) Effective rate of income tax and reconciliation of accounting profit with the income tax expense

The income tax expense for the year is calculated as follows (in thousands of Euros):



| | <u>2015</u> | <u>2014</u> |
|--|-------------|-------------|
| Accounting profit for the year before tax | 507,870 | 474,426 |
| Permanent differences | (480,561) | 198 |
| Taxable accounting income | 27,309 | 474,624 |
| Tax rate | 28% | 30% |
| Tax resulting from applicable tax rate | 7,647 | 142,387 |
| Deductions | (59) | (132,731) |
| | | |
| Expense for the year | 7,588 | 9,656 |
| Foreign income tax | 1 | 9 |
| Income due to changes in tax rate (Law 27/2014) | - | (483) |
| Expense due to changes in tax rate (Law 27/2014) | 74 | 175 |
| | ===== | ===== |
| Income tax | 7,663 | 9,357 |
| | ===== | ===== |
| Effective tax rate | 1.51% | 1.97% |
| Current income tax | 8,127 | 9,766 |
| Deferred income tax | (538) | (101) |
| Expense due to changes in tax rate (Law 27/2014) | 74 | (308) |
| | ===== | ===== |
| Income tax | 7,663 | 9,357 |
| | ===== | ===== |

The effective rate of income tax is influenced by permanent differences, deductions and changes in the rate of tax. The difference between the effective tax rate and the actual tax rate is primarily due to application of the corresponding method to prevent double taxation of dividends from interests in resident entities.

As a result of the new treatment of double taxation stipulated in Income Tax Law 27/2014 of 27 November 2014, in 2015 dividends from interests in resident entities are reflected as permanent differences, while in 2014 they were recorded as deductions. The accounting effect on the income tax expense is the same in both cases.

The decrease in the effective income tax rate in 2015 compared to 2014 is primarily due to the reduction in the tax rate.

Permanent differences in 2015 reflect the capitalisation reserve adjustment, as a result of the increase in equity, in accordance with article 25 of Income Tax Law 27/2014 of 27 November 2014 (see note 13).

Deductions in 2015 comprise those for international double taxation.



Law 27/2014 of 27 November 2014, effective from 1 January 2015, which amends the Spanish Income Tax Law and reduces the tax rate from 30 per cent to 28 per cent in 2015 and to 25 per cent from 2016 onwards, has resulted in an income tax expense for accounting purposes of Euros 74 thousand in 2015 (accounting income of Euros 308 thousand in 2014) due to the revision of the deferred tax assets and liabilities recognised by the Company based on the new tax rates.

In 2014, the Company did not recognise the tax effect of the tax rate reform introduced by Law 27/2014 on the deferred tax assets arising from the right to deduct 2% and 3% from the gross tax payable due to the inclusion in the tax base of depreciation and amortisation not deducted in the tax periods commencing in 2013 and 2014, and the amortisation of the net increase in value resulting from the balance revaluations carried out pursuant to Law 16/2012. For these purposes the Company considered the deduction for the reversal of the temporary measures pursuant to the thirty-seventh transitional provision as an adjustment to the tax rate applicable to the deductible temporary difference associated with these items.

c) Deferred tax assets and liabilities

Temporary differences in the recognition of income and expenses for accounting and tax purposes at 31 December 2015 and 2014, and the corresponding cumulative tax effect (assets and liabilities), are as follows (in thousands of Euros):



| | 2015 | | 2 | 2014 | | | |
|---|---------------------|-------------------------------------|---------------------|-------------------------------------|--|--|--|
| | Income statement | Recognised income and expense | Income statement | Recognised income and expense | | | |
| Deferred tax assets | | · | | | | | |
| Originating in prior years | 1,168 | (4) | 1,219 | 9 | | | |
| Originating in current year Reversals of prior years | 592 (33) | 8 - | 141 (17) | (12) | | | |
| | 559 | 8 | 124 | (12) | | | |
| Adjustments due to change in tax rate (Law 27/2014) | (63) | | (175) | (1) | | | |
| | 1,664 ===== | 4 ===== | 1,168 ===== | (4) ===== | | | |
| Deferred tax liabilities | | | | | | | |
| Originating in prior years | (2,469) | (2,649) | (2,930) | (1,465) | | | |
| Originating in current year Reversals of prior years | (100) 79 | (2,099) - | (107) 85 | (1,714) | | | |
| | (21) | (2,099) | (22) | (1,714) | | | |
| Adjustments due to change in tax rate (Law 27/2014) | (11) | - | 483 | 530 | | | |
| [20. 2.] 2027] | (2,501) ===== | (4,748) ===== | (2,469) ====== | (2,649) ===== | | | |

In 2015, deferred tax assets primarily comprise provisions that are not deductible in the year and reversals of tax advances in 2013 and 2014 as a result of applying the limitation on the tax deductibility of depreciation and amortisation charges stipulated in article 7 of Law 16/2012 of 27 December 2012, which introduced several measures to consolidate public finances and boost economic activity and as a result of the first-time amortisation in 2015 of the net increase in value resulting from the revaluations applied to the balance sheet at 31 December 2012, pursuant to article 9 of the same Law.

Deferred tax liabilities essentially relate to the accelerated depreciation for tax purposes of certain fixed assets and the tax amortisation of goodwill arising on foreign investments.

The notes to the Company's annual accounts for 2006 contain disclosures on the merger by absorption of Red de Alta Tensión, S.A.U. (REDALTA) and Infraestructuras de Alta Tensión S.A.U. (INALTA), as required by article 86 of Law 27/2014. The notes to the 2008 annual accounts include disclosures on the contribution to Red Eléctrica de España, S.A.U. of the branch of activities encompassing the duties of the system operator, transmission network manager and transmission agent of the Spanish electricity system.



In 2015, based on the closed balance sheet of REI at 31 December 2014, REI spun off the telecommunications services business to the new company REINTEL. As the sole shareholder of REI, the Company received 100% of the shares in REINTEL. This transaction was conducted under the special tax regime of Chapter VII, Title VII of Law 27/2014 of 27 November 2014 (see note 8).

In addition, in 2015, the Company subscribed the capital increase carried out by REI, by making a non-monetary contribution of the shares in REN. This transaction was conducted under the special tax regime of Chapter VII, Title VII of Income Tax Law 27/2014 of 27 November 2014. As a result of the transaction, REI has assumed responsibility for compliance with the requirements to continue availing of the tax benefits that had yet to be applied by the Company at the date of the transaction and to consolidate the benefits received by the Company (see note 11).

d) Years open to inspection

The Company has open to inspection by the taxation authorities the main applicable taxes for the last four years.

Due to the treatment permitted by fiscal legislation of certain transactions, additional tax liabilities could arise in the event of future inspections, which cannot be objectively quantified at present. Nevertheless, the Company's board of directors does not expect that any additional liabilities that could arise in the event of inspection would significantly affect the Company's future results.

17. NON-CURRENT ACCRUALS

At 31 December 2014, non-current accruals included amounts accrued for long-term leases of premises, totalling Euros 110 thousand. At 31 December 2015 the leases have been cancelled and the related impact recognised in the income statement.

18. CURRENT PAYABLES

Details at 31 December 2015 and 2014 are as follows:

| | 31 | 31 |
|------------------------|-------------|-------------|
| | December | December |
| | <u>2015</u> | <u>2014</u> |
| Loans and borrowings | 13 | 266 |
| Other current payables | 125,196 | 118,595 |
| | | |
| | 125,209 | 118,861 |
| | ======= | ======= |

Details of other current payables are as follows (in thousands of Euros):



| | 31 | 31 |
|--|-------------|-------------|
| | December | December |
| | <u>2015</u> | <u>2014</u> |
| Dividends | 120,082 | 112,463 |
| Suppliers of fixed assets and other payables | 5,114 | 6,132 |
| | | |
| | 125,196 | 118,595 |
| | ======= | ======= |

19. TRADE AND OTHER PAYABLES

Details at 31 December 2015 and 2014 are as follows:

| | 31 | 31 |
|-----------------|-------------|-------------|
| | December | December |
| | <u>2015</u> | <u>2014</u> |
| Other payables | 2,483 | 120 |
| Personnel | 253 | 226 |
| Public entities | 3,962 | 20,105 |
| | 6,698 | 20,451 |
| | ====== | ====== |

Public entities include Euros 3,778 thousand at 31 December 2015 (Euros 19,924 thousand in 2014), reflecting the income tax payable recognised by the Company, as parent of the tax group.

20. LATE PAYMENTS TO SUPPLIERS. "REPORTING REQUIREMENT", THIRD ADDITIONAL PROVISION OF LAW 15/2010 OF 5 JULY 2010

The Spanish Accounting and Auditing Institute (ICAC) resolution of 29 January 2016, concerning the information that must be disclosed in the notes to the annual accounts in relation to the average payment period for suppliers in commercial transactions, clarifies and systematises the information that trading companies must include in the notes to individual and consolidated annual accounts, in compliance with the reporting requirement of the third additional provision of Law 15/2010 of 5 July 2010, which amends Law 3/2004 of 29 December 2004, establishing measures to combat late payments in commercial transactions.

In accordance with the resolution, which applies to annual accounts for years beginning on or after 1 January 2015, the information concerning late payments to suppliers for 2015 is as follows:



| | <u>2015</u> <u>Days</u> |
|---------------------------------|----------------------------|
| Average supplier payment period | 37.8 |
| Transactions paid ratio | 38.3 |
| Transactions payable ratio | 21.1 |
| | |
| | <u>2015</u> |
| | Thousands of |
| Total payments made | 3,293 |
| Total payments outstanding | 85 |

Availing of the sole additional provision of the Spanish Accounting and Auditing Institute resolution of 29 January 2016, the Company has opted not to include information for 2014. This sole additional provision stipulates that comparative information relating to this new obligation shall not be disclosed in the annual accounts for the first year to which the resolution applies, and the annual accounts shall be classified as initial accounts for this sole purpose with regard to application of the principle of uniformity and the comparability requirement.

However, if the same criteria had been applied to 2014, the results would not have been significantly different from those for 2015.

21. INCOME AND EXPENSES

a) Revenues

Details at 31 December 2015 and 2014 are as follows (in thousands of Euros):

| | 31 | 31 |
|---|-------------|-------------|
| | December | December |
| | <u>2015</u> | <u>2014</u> |
| Finance income on investments in equity instruments of Group companies and | | |
| associates | 477,131 | 442,381 |
| Finance income on investments in equity instruments of third parties | 4,566 | 4,566 |
| Finance income on securities and other financial instruments of Group companies | | |
| and associates | 26,042 | 24,248 |
| | | |
| | 507,739 | 471,195 |
| | ====== | ====== |

At 31 December 2015 and 2014 finance income on investments in equity instruments of Group companies and associates reflects the dividends received from REE and RBV.



At 31 December 2015 and 2014 finance income on investments in equity instruments of third parties reflects the dividends received from REN (see note 11).

At 31 December 2015 and 2014 finance income on securities and other financial instruments of Group companies and associates comprises income from loan contracts entered into with REE and REINTEL (REE and REI in 2014), as well as the credit facilities arranged with these Group companies (see note 22).

b) Personnel expenses

In 2015 and 2014 this item comprises the following (in thousands of Euros):

| | 31 | 31 |
|--|-------------|-------------|
| | December | December |
| | <u>2015</u> | <u>2014</u> |
| Salaries and wages | 2,863 | 2,550 |
| Social Security | 62 | 51 |
| Contributions to pension funds and similar obligations | 7 | 3 |
| Other items and employee benefits | 113 | 134 |
| | | |
| | 3,045 | 2,738 |
| | ====== | ====== |

Personnel expenses also include the remuneration of the board of directors (see note 23).

Workforce

The average headcount of the Company in 2015 and 2014, distributed by professional category, is as follows:

| | 31 | 31 |
|-------------------------------------|-------------|-------------|
| | December | December |
| | <u>2015</u> | <u>2014</u> |
| Executive chairman | 1 | 1 |
| Managing director | - | - |
| Senior technicians | 1 | 1 |
| Technicians | - | - |
| Specialist and administrative staff | 3 | 2 |
| | | |
| | 5 | 4 |
| | ==== | ==== |

This distribution of the Company's employees at 31 December 2015 and 2014, by gender and category, is as follows:



| _ | 2015 | | | | 2014 | | |
|-------------------------------------|-------------|---------------|--------------|------|---------------|--------------|--|
| | <u>Male</u> | <u>Female</u> | <u>Total</u> | Male | <u>Female</u> | <u>Total</u> | |
| Executive chairman | 1 | _ | 1 | 1 | _ | 1 | |
| Managing director | 1 | - | 1 | - | - | - | |
| Senior technicians | - | 1 | 1 | - | 1 | 1 | |
| Specialist and administrative staff | - | 4 | 4 | - | 2 | 2 | |
| | | | | | | | |
| | 2 | 5 | 7 | 1 | 3 | 4 | |
| | ==== | ==== | ==== | ==== | ==== | ==== | |

In July 2015, the Company's board of directors appointed a managing director. At 31 December 2015, the board of directors, including the executive director and the managing director, comprises 12 members (10 at 31 December 2014), of which 7 are men and 5 are women (5 men and 5 women in 2014).

c) Finance income and costs

In 2015 and 2014 finance income essentially includes income from the investment in the EIGs (see note 11).

22. BALANCES AND TRANSACTIONS WITH GROUP COMPANIES, ASSOCIATES AND RELATED PARTIES

Balances and transactions with Group companies and associates

All transactions with Group companies and associates have been carried out at market prices.

Details of receivables from and payables to Group companies and associates in 2015 and 2014 are as follows (in thousands of Euros):

| 201 | 5 | 2014 | | |
|---------------------|---|--|---|--|
| Loans and dividends | Payables | Loans and dividends | Payables | |
| 952,434 | 1,509 | 796,377 | 8,478 | |
| 4 | 1,367 | 259,372 | 13,644 | |
| 124 | - | 70 | - | |
| 175,073 | 30 | - | - | |
| - | 15 | - | - | |
| 1,127,635 | 2,921 | 1,055,819 | 22,122 | |
| | Loans and dividends 952,434 4 124 175,073 | dividends Payables 952,434 1,509 4 1,367 124 - 175,073 30 - 15 - - | Loans and dividends Payables Loans and dividends 952,434 1,509 796,377 4 1,367 259,372 124 - 70 175,073 30 - - 15 - | |



Loans and dividends receivable from REE primarily include the Euros 425 million loan arranged with that company on 1 July 2011, of which Euros 425 million had been drawn down at 31 December 2015 (Euros 425 million at 31 December 2014). The loan falls due in 2016 and the average interest rate for the period was 4.01% (4.01% in 2014). This item also includes the current credit facility arranged with REE for an amount of Euros 650 million (Euros 650 million in 2014). Euros 513,038 thousand had been drawn down at 31 December 2015 (Euros 362,145 thousand at 31 December 2014). The average interest rate for the period was 0.67% (1.66% in 2014).

Loans and dividends receivable from REINTEL primarily include the Euros 168 million loan arranged with REI in 2014, which was assumed by REINTEL on 1 July 2015 (see note 8). The loan falls due in 2022 and the average interest rate for the period was 3.80%.

In 2014, this item included the current credit facility arranged with REI in 2014 for an amount of Euros 100 million, of which Euros 91,077 thousand had been drawn down at 31 December 2014. The average interest rate for the period was 0.88%.

Transactions with Group companies and associates are as follows (in thousands of Euros):

| | 2015 | | | | 2014 | | | |
|--|-----------|----------|----------|---------|-----------|---------|----------|---------|
| | Other | | | | Other | | | |
| | operating | Finance | Other | Finance | operating | Finance | Other | Finance |
| | income | income | expenses | costs | income | income | expenses | costs |
| | | | | | | | | |
| Red Eléctrica de España, S.A.U. (REE) | 9,933 | 496,385 | 1,080 | - | 10,102 | 465,421 | 1,091 | - |
| Red Eléctrica Internacional S.A. (REI) | 9 | - | - | - | 215 | 577 | - | - |
| Red Eléctrica Infraestructuras de Telecomunicación, S.A.U. (REINTEL) | 257 | 6,575 | - | - | - | - | - | - |
| Red Eléctrica de España Finance, B.V. (RBV) | - | 213 | - | - | - | 631 | - | - |
| | | | | | | | | |
| Total Group companies | 10,199 | 503,173 | 1,080 | - | 10,317 | 466,629 | 1,091 | - |
| | ======= | ======== | ======= | ====== | ====== | ====== | ====== | ====== |

At 31 December 2015 and 2014 other operating income from REE, REINTEL and REI mainly derives from the property lease agreements entered into with these companies.

In 2015 and 2014 finance income primarily reflects the dividends received from REE and RBV, and interest earned on the loans and credit facilities extended to REE and REINTEL (REE and REI in 2014).

Related party balances and transactions

Related party transactions are carried out under normal market conditions and their amounts are immaterial. Details in thousands of Euros are as follows:



| | | 2015 | | | | 2014 | | |
|--|--------------|------------|---------|--------------|--------------|------------|---------|--------------|
| | | | Other | | | | Other | |
| | Significant | | related | | Significant | | related | |
| | shareholders | Management | parties | <u>Total</u> | shareholders | Management | parties | <u>Total</u> |
| Management or cooperation agreements | - | _ | _ | _ | - | _ | _ | _ |
| Other expenses | - | - | - | _ | - | - | _ | - |
| · | | | | | | | | |
| Total expenses | - | - | - | - | - | - | - | - |
| | ==== | ==== | ==== | ==== | ==== | ==== | ==== | ==== |
| Dividends received | = | - | - | _ | = | = | 4,566 | 4,566 |
| Other income | - | - | 2 | 2 | - | - | 27 | 27 |
| | | | | | | | | |
| Total income | - | - | 2 | 2 | - | - | 4,593 | 4,593 |
| | ==== | ==== | ==== | ==== | ==== | ==== | ==== | ==== |
| Dividends and other allocated benefits | - | _ | _ | _ | - | - | - | _ |
| Other transactions | - | - | - | - | - | _ | - | - |
| | | | | | | | | |
| Total other transactions | = | = | - | - | = | - | - | - |
| | ==== | ==== | ==== | ==== | ==== | ==== | ==== | ==== |

The dividends received in 2014 were from REN. As of 2015, REN is no longer a related party.

23. REMUNERATION OF THE BOARD OF DIRECTORS

At their meeting on 23 December 2014, the Company's directors approved the remuneration of the board of directors for 2015, as required by the articles of association and the regulations of the board of directors, based on a proposal from the Appointments and Remuneration Committee (formerly the Corporate Responsibility and Governance Committee). Both the remuneration policy for directors and the annual remuneration report were subsequently submitted for approval by the shareholders at their general meeting on 15 April 2015.

The individual remuneration of the members of the board of directors was identical in all items and amounts in 2015 and 2014.

Until 2015, the Company's chairman was both its chief executive and chairman of the board of directors.

At the chairman's proposal, the board of directors decided to propose to the shareholders at their general meeting that the two positions be separated.

On 17 July 2015, at their extraordinary general meeting, the shareholders approved the appointment of Mr. Juan Lasala Bernad as executive director of the Company for a period of four years, as stipulated in the articles of association. As a result of this appointment, the number of directors has increased to 12. This is within the limit established in article 20 of the Company's articles of association, which stipulates a minimum of 9 and a maximum of 13 board members.

At its meeting on 28 July 2015, the board of directors unanimously approved the appointment and agreed to jointly and unselectively delegate all of the board of directors' powers that may be delegated pursuant to the law and the articles of association.



The Company has established a transitional period of six to nine months ending on the date of the shareholders' general meeting for 2016, with full segregation of duties between the chairman of the board and the managing director.

The remuneration of the board of directors includes fixed annual remuneration, allowances for attending board meetings, remuneration for work on the board of directors' committees and specific annual remuneration both for the chairs of the committees and the coordinating independent director.

The total amounts accrued by the members of the Parent's board of directors in 2015 and 2014 were Euros 2,653 thousand and Euros 2,387 thousand, respectively. Details are as follows:

| | 2015 | 2014 |
|-----------------------|-------|--------|
| | | |
| Remuneration: | | |
| Fixed remuneration | 1,973 | 1,804 |
| Variable remuneration | 207 | 200 |
| Allowances | 186 | 175 |
| Committee work | 257 | 208 |
| Other remuneration | 30 | - |
| | | |
| Total remuneration | 2,653 | 2,387 |
| | ===== | ====== |

The increase on the prior year is primarily due (in an amount of Euros 244 thousand) to the aforementioned segregation of duties, whereby the remuneration for the new managing director, as both a member of the board and the Company's chief executive, was included from 28 July. To a lesser degree, the rise is also attributable to the increase in the number of members of the board's two committees from four to five, with the aim of increasing directors' involvement in the board's committees.

A breakdown of this remuneration by type of director at 31 December 2015 and 2014, in thousands of Euros, is as follows:

| | 2015 | 2014 |
|--------------------------------|-------|-------|
| Type of director: | | |
| Executive directors | 951 | 746 |
| External proprietary directors | 488 | 483 |
| External independent directors | 1,214 | 1,158 |
| | | |
| | | |
| Total remuneration | 2,653 | 2,387 |
| | ===== | ===== |



The remuneration accrued by individual members of the Company's board of directors in 2015, in thousands of Euros, by components and directors, is as follows:

| | | | | | Chairperson | | | |
|---|--------------|--------------|---------------|-------------|-----------------|------------------|-------------------|-------------------|
| | | | | | of committee | | | |
| | | | Allowances | | or board and | | | |
| | | | for attending | | coordinating | | | |
| | Fixed | Variable | <u>board</u> | Committee | independent | <u>Other</u> | | |
| | remuneration | remuneration | meetings | <u>work</u> | <u>director</u> | remuneration (4) | <u>Total 2015</u> | <u>Total 2014</u> |
| Mr. José Folgado Blanco | 530 | 157 | 16 | 0 | 0 | 4 | 707 | 746 |
| Mr. Juan Lasala Bernad | 160 | 50 | 8 | 0 | 0 | 26 | 244 | 0 |
| Ms. María de los Angeles Amador Millán | 131 | 0 | 16 | 15 | 0 | 0 | 162 | 175 |
| Mr. Fernando Fernández Méndez de Andés | 131 | 0 | 16 | 28 | 0 | 0 | 175 | 175 |
| Ms. Paloma Sendín de Cáceres | 131 | 0 | 16 | 28 | 7 | 0 | 182 | 190 |
| Ms. Carmen Gómez de Barreda | 131 | 0 | 16 | 28 | 15 | 0 | 190 | 190 |
| Ms. María José García Beato ⁽²⁾ | 131 | 0 | 16 | 28 | 0 | 0 | 175 | 152 |
| Ms. Socorro Fernandez Larrea ⁽²⁾ | 131 | 0 | 16 | 28 | 0 | 0 | 175 | 95 |
| Mr. Antonio Gómez Ciria ⁽²⁾ | 131 | 0 | 16 | 28 | 0 | 0 | 175 | 95 |
| Mr. Santiago Lanzuela Marina ⁽²⁾ | 131 | 0 | 16 | 3 | 0 | 0 | 150 | 61 |
| Mr. Francisco Ruíz Jiménez ⁽¹⁾ | 117 | 0 | 16 | 25 | 0 | 0 | 158 | 171 |
| Mr. Jose Luis Feito Higueruela | 115 | 0 | 16 | 16 | 8 | 0 | 155 | 0 |
| Mr. Jose Angel Partearroyo Martin ⁽¹⁾⁽²⁾ | 3 | 0 | 2 | 0 | 0 | 0 | 5 | 64 |
| Other board members ⁽³⁾ | 0 | 0 | 0 | 0 | 0 | 0 | 0 | 273 |
| Total remuneration accrued | 1,973 | 207 | 186 | 227 | 30 | 30 | 2,653 | 2,387 |
| | ====== | ===== | ====== | ===== | ====== | ====== | ====== | ====== |

⁽¹⁾ Amounts received by Sociedad Estatal de Participaciones Industriales (SEPI).

The executive chairman's remuneration includes the fixed and variable annual components corresponding to the role as the Company's chief executive and the fixed remuneration for being a member of the board of directors.

The executive chairman's variable remuneration is equal to 50% of his fixed remuneration as chief executive. However, from 28 July 2015, following the aforementioned segregation of duties and during the transitional period, the chairman's annual variable remuneration — in accordance with the remuneration policy for directors approved by the shareholders at their general meeting on 15 April 2015, and the agreements adopted by the board of directors at their meeting on 12 June 2015 — is 25% of his fixed remuneration, accruing at this rate from that date.

The managing director's remuneration also includes the fixed and variable annual components corresponding to executive duties and the fixed remuneration for being a member of the board of directors. In both cases, remuneration is accrued from the date of appointment to year end.

The chairman's contract was proposed by the Corporate Responsibility and Governance Committee and approved by the Company's board of directors in March 2012. The managing director's contract was proposed by the Appointments and Remuneration Committee and approved by the Company's board of directors on 28 July 2015. In line with standard market practices, both contracts consider termination benefits equal to one year's salary in the event that labour relations are terminated due to dismissal or changes of control.

 $^{^{(2)}}$ The variation on 2014 is due to new appointments to the board in 2014 and 2015 or to committee work.

 $^{^{(3)}}$ Members who left the board in 2014.

⁽⁴⁾ Includes the cost of employee benefits forming part of the remuneration of the chairman and managing director, such as life insurance.



In addition, as is customary in such cases, as a result of his appointment as managing director, Mr. Juan Lasala Bernad's existing employment contract has been suspended. Should the employment contract be terminated, he would accrue the remuneration due at the date of suspension as an indemnity. For this purpose, his tenure at the Company on the date he was appointed managing director (14 years) would be taken into consideration, in accordance with prevailing employment legislation.

Annual variable remuneration is set by the Appointments and Remuneration Committee of the Parent at the start of each year, using predetermined quantifiable and objective criteria. The targets are in line with the strategies and actions established in the Company's strategic plan and the degree of compliance is assessed by the committee.

The Company has taken out life insurance policies for the executive directors, who are the beneficiaries in the event of disability. The beneficiaries in the event of death would be their heirs. The insured sum in each of the policies is Euros 500 thousand. The premiums paid by the Company are included in the other remuneration column and amount to Euros 5 thousand in 2015.

The Parent's Appointments and Remuneration Committee has considered various long-term incentive plans to be used as a management tool and mechanism for compliance with the new Strategic Plan. As a result of this work, at its session held on 17 February 2015 the committee approved a directors' remuneration scheme for 2014-2019. This scheme includes the chairman and managing director, although in the case of the chairman the remuneration is only considered up to 28 July, the date on which the managing director was appointed. The amount to which the chairman is entitled in this regard must be evaluated by the Appointments and Remuneration Committee in the first quarter of 2016.

Remuneration will be based on achieving the targets set out in the Group's Strategic Plan for this period and on meeting certain conditions. A minimum limit of 70% and maximum limit of 110% is established for evaluation of this scheme. Depending on the targets met, the total amount for the six-year period with 100% compliance would be 1.8 times the annual fixed remuneration. As in the case of annual targets, this scheme takes into account predetermined quantifiable and objective criteria, in line with the medium- and long-term outlook of the Group's strategic plan. These targets are set and assessed by the Appointments and Remuneration Committee. The Company's financial statements include a provision for accrual of this plan in December 2015.

At 31 December 2015 and 2014 no loans or advances have been granted to the members of the board of directors, nor have any guarantees been pledged on their behalf. The Company has no pension or life insurance obligations with the members of the board of directors at those dates, other than those previously mentioned, nor have any loans or advances been extended to board members.

In 2015 and 2014 the members of the board of directors did not engage in transactions with the Company or Group companies, either directly or through intermediaries, other than ordinary operations under market conditions.

Details of investments held by the members of the board of directors of the Company and their related parties, as defined in article 231 of the Spanish Companies Act, in the share capital of companies with identical, similar or complementary statutory activities to that of the Company at 31 December 2015,



as well as the positions they hold and duties they carry out, and any activities they perform, on their own account or on behalf of third parties, that are identical, similar or complementary to the statutory activity of the Company, are included in Appendix I, based on the information received from the Company's directors.

24. MANAGEMENT REMUNERATION

The Company has no management personnel besides the executive director and the managing director.

25. SEGMENT REPORTING

The Company does not consider it relevant to disclose the distribution of revenue by category of activity and geographical market, insofar as these categories and markets are not structured very differently in terms of the rendering of services as part of the Company's ordinary activities. Following the contribution of the branch of activities in 2008 pursuant to Law 17/2007, these activities are not regulated electricity activities. As such, the Company is not subject to the requirement to give separate disclosures by activity provided for in Royal Decree 437/1998 of 20 March 1998, which approves the standards adapting the Spanish General Chart of Accounts to electricity sector companies.

26. GUARANTEES AND OTHER COMMITMENTS WITH THIRD PARTIES AND OTHER CONTINGENT LIABILITIES

The Company, together with REE, has jointly and severally guaranteed the private issue in the United States, by the Group company RBV, of bonds totalling US Dollars 430 million (US Dollars 500 million in 2014), and REF's Eurobonds programme for an amount of up to Euros 4,500 million at 31 December 2015 (Euros 3,500 million in 2014).

Furthermore, at 31 December 2015 and 2014 the Company and REE have jointly and severally guaranteed the Euro Commercial Paper Programme (ECP Programme) carried out by REF for an amount of up to Euros 1,000 million.

At 31 December 2015 the Company has committed to invest Euros 3,600 thousand in a property in Tenerife during 2016. In 2014 the Company had no commitments to acquire buildings.

At 31 December 2015 the Company has extended bank guarantees to third parties in an amount of Euros 57 thousand (Euros 323 thousand in 2014).



27. ENVIRONMENTAL INFORMATION

At 31 December 2015 and 2014 the Company has no assets for the protection and improvement of the environment, nor has it incurred any environmental costs during the year.

The Company is not involved in any litigation relating to environmental protection or improvement that could give rise to significant contingencies. No environment-related grants were received in the year.

28. OTHER INFORMATION

KPMG Auditores, S.L. is the auditor of the Company's annual accounts for 2015 and 2014. The total fee accrued for audit services rendered to the Company in 2015 is Euros 77 thousand (Euros 42 thousand in 2014). Furthermore, in 2015 other companies directly or indirectly related to the auditor accrued fees of Euros 15 thousand for audit-related services (Euros 0 thousand in 2014).

29. SHARE-BASED PAYMENT

In 2015, a total of 152 shares were delivered (199 shares in 2014) with a fair value of Euros 78.88 (Euros 60.20 in 2014), resulting in an expense for the year of Euros 12 thousand (Euros 12 thousand in 2014). This remuneration was measured based on the closing quotation of these Company shares.

The shares delivered were approved by the Company's shareholders at their general meeting, and the related costs incurred have been recognised under personnel expenses in the income statement.

30. EVENTS AFTER 31 DECEMBER 2015

On 27 January, having obtained authorisation from the European Commission, the agreement signed on 4 December for the acquisition by Red Eléctrica Chile, SpA (RECH) of 50% of the share capital of Transmisora Eléctrica del Norte, S.A. (TEN) from the Chilean company E-CL, S.A., for an amount of US Dollars 218 million, was executed.

TEN is carrying out the Mejillones-Cardones project, primarily comprising the construction of a 500kV transmission line over a distance of 600 km in the north of Chile, connecting the country's Central Interconnected System with its Far North Interconnected System.



APPENDIX I

(Free translation from the original in Spanish. In the event of discrepancy, the Spanish-language version prevails.)

| Board member | Direct or indirect interests held by the directors and their related parties in the share capital of companies with identical, similar or complementary statutory activities to that of the Company | Positions and duties of the members of the board of directors at companies outside the Red Eléctrica Group with identical, similar or complementary statutory activities to that of the Company |
|--|---|---|
| Mr. José Folgado Blanco | | |
| Mr. Juan Lasala Bernad | | |
| Mr. Santiago Lanzuela Marina | | |
| Mr. José Luis Feito Higueruela | | |
| Mr. Fernándo Fernández Méndez de Andés | | |
| Ms. Paloma Sendín de Cáceres | | |
| Ms. Carmen de Barreda Tous de Monsalve | | |
| Ms. María de los Ángeles Amador Millán | | |
| Ms. Socorro Fernández Larrea | | |
| Ms. María José García Beato | | |
| Mr. Antonio Gómez Ciria | | |
| Mr. José Ángel Partearroyo Martín | | |

The members of the board of directors have declared that they have no conflicts of interest as defined in article 229 of the Spanish Companies Act. None of the members of the board of directors or their related parties have carried out, on their own account or on behalf of third parties, any other activities that are identical, similar or complementary to the statutory activity of the Company.



Directors' Report 2015

(Free translation from the original in Spanish. In the event of discrepancy, the Spanish-language version prevails.)



(Free translation from the original in Spanish. In the event of discrepancy, the Spanishlanguage version prevails.)

Contents

| 1. | BUSINESS PERFORMANCE. MOST SIGNIFICANT EVENTS | 4 |
|------------|---|---|
| 2. | KEY FINANCIAL INDICATORS | 4 |
| | STOCK MARKET PERFORMANCE AND SHAREHOLDER TURNS | 4 |
| 4. | OWN SHARES | 5 |
| 5 . | RISK MANAGEMENT | 5 |
| 6. | ENVIRONMENTAL ISSUES | 6 |
| 7. | RESEARCH, DEVELOPMENT AND INNOVATION (R&D&i) | 6 |
| 8. | EXCELLENCE AND CORPORATE RESPONSIBILITY | 6 |
| RE | LATE PAYMENTS TO SUPPLIERS. "REPORTING QUIREMENT", THIRD ADDITIONAL PROVISION OF LAW /2010 OF 5 JULY 2010 | 7 |
| | SIGNIFICANT EVENTS OCCURRING AFTER THE REPORTING RIOD | 7 |
| 11. | DIVIDEND POLICY | 7 |
| 12. | OUTLOOK | 8 |
| 13 | ANNUAL CORPORATE GOVERNANCE REPORT | 8 |



(Free translation from the original in Spanish. In the event of discrepancy, the Spanish-language version prevails.)

1. BUSINESS PERFORMANCE. MOST SIGNIFICANT EVENTS

Since July 2008, Red Eléctrica Corporación, S.A. (hereinafter REC) has been operating as the Parent of the RED ELÉCTRICA Group by holding interests in the share capital of the Group companies and rendering assistance and support services to these companies.

The commitments that the Company undertakes in carrying out these activities drive it towards ongoing generation of value for all its stakeholders.

2. KEY FINANCIAL INDICATORS

In 2015, profit after tax amounted to Euros 500.2 million, an increase of 7.6% on the prior year. This profit included:

- Revenue of Euros 507.7 million. This figure reflects Euros 481.7 million corresponding to dividends from Group companies and investees, given that one of the Company's activities as Parent of the Group is holding shares in Group companies.
- EBITDA amounted to Euros 508.3 million, up 6.9% on 2014.
- EBIT was Euros 506.6 million, climbing 6.9% compared to 2014.

The dividends paid in 2015 amounted to Euros 404.8 million, 17.8% more than in 2014.

REC's equity totalled Euros 2,283.2 million.

3. STOCK MARKET PERFORMANCE AND SHAREHOLDER RETURNS

All of the shares in REC, the Group's listed company, are quoted on the four Spanish stock exchanges and are traded through the Spanish automated quotation system. REC also forms part of the IBEX 35 index, of which it represented 2.18% at the end of 2015.

At 31 December 2015, the share capital of REC amounted to Euros 270.5 million and was represented by 135,270,000 shares with a par value of Euros 2 each, subscribed and fully paid. During 2015 there were no changes that affected the number of outstanding shares or their par value.

In 2015 REC's free float was 80%.

At the date of the last shareholders' meeting – 17 July 2015 – the free float comprised 108,216,000 shares, of which an estimated 13% is held by non-controlling shareholders, 6% by Spanish institutional investors and 81% by foreign institutional investors, primarily in the United States and the United Kingdom.



In stock market performance, most key equity markets climbed in 2015, reflecting a more favourable economic situation in developed countries than in prior years. The major European markets rose by 5%-10% over the course of the year, as did Japan's Nikkei. However, Wall Street has lagged somewhat, after six consecutive years in which gains clearly predominated. The S&P 500 and Dow Jones both closed the year with slight losses, although the NASDAQ Technology Sector Index ended the year higher. The FTSE and IBEX were the main exceptions. The high proportion of mining and commodity companies in the FTSE was behind the drop of approximately 5% in the British index. Meanwhile, the 7% slip in the Spanish index was possibly due to political uncertainty in Spain over the past year.

Once again, REC outperformed the IBEX in 2015. After the outstanding rally of over 50% in 2014, the stock climbed more than 5% in 2015 – more than 9% taking into account the dividends distributed by the company. A well-received strategic plan for 2014-2019 and visibility in terms of the dividend policy have allowed our Company to avoid losing ground in 2015.

The market capitalisation of the Company at the end of 2015 was Euros 10,431 million.

In total, 248.2 million shares were traded in 2015, which is 1.84 times the Company's share capital. In cash terms, Euros 18,537 million was traded in 2015, up 22.1% on the Euros 15,184 million traded in the prior year.

4. OWN SHARES

In order to provide investors with adequate levels of liquidity the Company acquired 2,097,449 shares with a total par value of Euros 4.2 million and a cash value of Euros 156.3 million in 2015. A total of 1,807,465 shares were sold, with an overall par value of Euros 3.6 million and a cash value of Euros 136.8 million.

At 31 December 2015 the Company held 437,187 own shares, representing 0.32% of its share capital. These shares had an overall par value of Euros 874 thousand (see note 13 to the accompanying annual accounts) and a market value of Euros 33.7 million.

The Company has complied with the requirements of article 509 of the Spanish Companies Act, which provides that the par value of acquired shares listed on secondary markets, together with those already held by the Company and its subsidiaries, must not exceed 10% of the share capital. The Company's subsidiaries do not hold own shares or shares in the Company.

5. RISK MANAGEMENT

The Group has implemented a Comprehensive Risk Management System, which aims to ensure that any risks that might affect its strategies and objectives are systematically identified, analysed, assessed, managed and controlled, according to uniform criteria and within the established risk levels, in order to facilitate compliance with the strategies and objectives of the Group. The Comprehensive Risk Management Policy and General Comprehensive Risk Management and Control Procedures approved by the board of directors are based on the COSO II (Committee of Sponsoring Organizations of the Treadway Commission) Enterprise Risk Management Integrated Framework.



The main risk identified as regards REC achieving its objectives is credit risk, inasmuch as debt transactions are carried out through Group companies, which assume the market, liquidity, regulatory, operational and environmental risks relating to the Group's activities.

The risk management policies are detailed in note 9 to the accompanying annual accounts.

6. ENVIRONMENTAL ISSUES

At 31 December 2015, REC has no assets for the protection and improvement of the environment. In 2015 the Company incurred no expenses in protecting and improving the environment.

REC is not involved in any litigation relating to environmental protection or improvement that could give rise to significant contingencies. No environment-related grants were received in the year.

7. RESEARCH, DEVELOPMENT AND INNOVATION (R&D&i)

REC does not carry out research, development or innovation activities (R&D&i).

8. EXCELLENCE AND CORPORATE RESPONSIBILITY

Corporate responsibility is part of the corporate culture of the RED ELÉCTRICA Group, providing a framework for all of its activities. The Group's objective is to consolidate its position as a sustainable, ethical and responsible group of companies, managed in accordance with criteria of excellence and responsibility in its operations.

This focus on sustainable development is reflected at a strategic level, as the pursuit of excellence and responsible business practices constitutes one of the Group's three cross-business strategies, and one that is rolled out to operations through management.

The RED ELÉCTRICA Group's performance in terms of corporate responsibility is subject to ongoing analysis and assessment. In 2015, the Group was included in the following sustainability indices: Dow Jones Sustainability Indices, FTSE4Good, Climate Disclosure Leader, Euronext Vigeo, Ethibel, MSCI and Stoxx Global ESG Leaders Indices.

Since 1999, the Company has applied the EFQM (European Foundation for Quality Management) Excellence Model, aiming for ongoing improvements to the Company's management and results.

In 2015 the Group's European Seal of Excellence 500+ was renewed, with a rating of 700 to 750 points, as awarded by Club Excelencia en Gestión (CEG), the official representative in Spain of the European Foundation for Quality Management.

The excellence management system is in turn based on a process management approach. In 2015, an alignment matrix was prepared for the purpose of linking key actions from the 2014-2019 Strategic Plan with key processes. All information relating to processes has also been updated in



the PROC IT tool. A key part of the management monitoring system in the year was the sixth edition of the internal customer satisfaction survey, which measures satisfaction with processes and services.

The Company's processes integrate a Corporate Quality Management System based on international standards. Since 2000, a certified system has been in place covering all of the Company's processes, which is audited annually. In 2015 all of the certified corporate management systems underwent a fourth audit (quality, environment, health and safety, corporate responsibility and energy efficiency).

As part of the development of corporate social responsibility best practices, major initiatives were undertaken in 2015 including, in relation to taxation, approval by the board of directors of the Group's Tax Strategy and elements of the Group's Tax Risk Management and Control Policy for inclusion in the Comprehensive Risk Management Policy. The Group also adopted the Code of Best Tax Practices launched by the Spanish taxation authorities within the framework of the Large Companies Forum, and published its total tax contributions in 2014.

9. LATE PAYMENTS TO SUPPLIERS. "REPORTING REQUIREMENT", THIRD ADDITIONAL PROVISION OF LAW 15/2010 OF 5 JULY 2010

In accordance with the Spanish Accounting and Auditing Institute (ICAC) resolution of 29 January 2016 regarding the information that must be disclosed in the notes to the annual accounts on average payment periods to suppliers in commercial transactions, the average payment period to suppliers was 37.8 days at the 2015 year end.

The disclosures required by this resolution are contained in note 20 to the Company's annual accounts for 2015.

10. SIGNIFICANT EVENTS OCCURRING AFTER THE REPORTING PERIOD

No significant circumstances have arisen after 31 December 2015.

11. DIVIDEND POLICY

The dividends paid in 2015 amounted to Euros 404.8 million, 17.8% more than in 2014.

The board of directors has proposed a dividend of Euros 3.21 per share with a charge to 2015 profit, pending approval by the shareholders at their general meeting, reflecting a year-on-year increase of 7%.

Based on the projections and estimates contained in the Group's Strategic Plan for 2014-2019, the dividend could grow at a rate of approximately 7%. This increase is considered as the average



annual rate for the period covered by the Strategic Plan, on the basis of the total dividend approved with a charge to 2014. This forecast is subject to fulfilment of the Plan.

The dividend will be paid in two instalments – an interim dividend in January and a supplementary dividend half way through the year following approval of the annual accounts by the shareholders at their general meeting.

12. OUTLOOK

As the Parent of the Red Eléctrica Group, REC will work to ensure that, through their activities, the Group companies contribute to fulfilment of the objectives laid down in the Group's Strategic Plan.

To this end, Group companies will be encouraged to conduct both their regulated and unregulated businesses, in Spain and abroad, in accordance with the principles defined, focusing on the efficiency required by current conditions.

Implementation of the strategy, based on excellence, innovation and personal development, will allow the Group to maintain its current leadership in terms of the reliability and security of the electricity grids it operates and the excellent standards in other activities.

REC remains committed to maximising value for its shareholders, offering an attractive dividend yield and contributing to a re-rating of its shares through efficient business management, analysing alternative means of generating value for shareholders.

The Group will therefore continue to seek the generation of long-term value, creating lasting, competitive advantages and improving our corporate reputation, whilst focusing on providing optimum service to society – the differentiating feature of our management practices.

13. ANNUAL CORPORATE GOVERNANCE REPORT

The Annual Corporate Governance Report forms an integral part of the Directors' Report and can be viewed at the following address:

http://www.cnmv.es/Portal/consultas/EE/InformacionGobCorp.aspx?nif=A-78003662

The various sections of this director's report contain certain prospective information that reflects projections and estimates based on underlying assumptions, statements referring to plans, objectives and expectations associated with future transactions, investments, synergies, products and services, as well as statements concerning results or future dividends, or estimates calculated by the directors and based on assumptions that those directors consider reasonable.

While the Company considers the expectations reflected in those statements to be reasonable, investors and holders of shares in the Company are advised that the information and statements containing future projections are subject to risks and uncertainties, many of which are difficult to foresee and generally beyond the Company's control. As a result of such risks, actual results and developments could differ substantially from those expressed, implied or forecast in the information and statements containing future projections.



The affirmations and statements containing future projections do not provide any guarantee as to future results and have not been reviewed by auditors outside the Company or by other independent third parties. It is recommended that no decisions be made on the basis of the affirmations and statements containing future projections that refer exclusively to the information available at the date of this report. All of the affirmations and statements containing future projections that are reflected in this report are expressly subject to the warnings given. The affirmations and statements containing future projections included in this document are based on the information available at the date of this directors' report. Except as required by applicable legislation, the Company is not obligated to publicly update its statements or review the information containing future projections, even where new data is published or new events arise.

Red Eléctrica Corporación, S.A. and Subsidiaries

Consolidated Annual Accounts 31 December 2015

Consolidated Directors' Report 2015

(With Independent Auditors' Report Thereon)

(Free translation from the original in Spanish. In the event of discrepancy, the Spanish-language version prevails.) **KPMG Auditores S.L.**Edificio Torre Europa
Paseo de la Castellana, 95
28046 Madrid

Independent Auditors' Report on the Consolidated Annual Accounts

(Translation from the original in Spanish. In the event of discrepancy, the Spanish-language version prevails.)

To the Shareholders of Red Eléctrica Corporación, S.A.

Report on the Consolidated Annual Accounts

We have audited the accompanying consolidated annual accounts of Red Eléctrica Corporación, S.A. (the "Company") and its subsidiaries (the "Group"), which comprise the consolidated statement of financial position at 31 December 2015 and the consolidated income statement, consolidated statement of comprehensive income, consolidated statement of changes in equity and consolidated statement of cash flows for the year then ended, and consolidated notes.

Directors' Responsibility for the Consolidated Annual Accounts

The Directors are responsible for the preparation of the accompanying consolidated annual accounts in such a way that they give a true and fair view of the consolidated equity, consolidated financial position and consolidated financial performance of Red Eléctrica Corporación, S.A. and subsidiaries in accordance with International Financial Reporting Standards as adopted by the European Union (IFRS-EU) and other provisions of the financial reporting framework applicable to the Group in Spain, and for such internal control that they determine is necessary to enable the preparation of consolidated annual accounts that are free from material misstatement, whether due to fraud or error.

Auditor's Responsibility

Our responsibility is to express an opinion on these consolidated annual accounts based on our audit. We conducted our audit in accordance with prevailing legislation regulating the audit of accounts in Spain. This legislation requires that we comply with ethical requirements and plan and perform the audit to obtain reasonable assurance about whether the consolidated annual accounts are free from material misstatement.

An audit involves performing procedures to obtain audit evidence about the amounts and disclosures in the consolidated annual accounts. The procedures selected depend on the auditor's judgement, including the assessment of the risks of material misstatement of the consolidated annual accounts, whether due to fraud or error. In making those risk assessments, the auditor considers internal control relevant to the Directors' preparation of the consolidated annual accounts in order to design audit procedures that are appropriate in the circumstances, but not for the purpose of expressing an opinion on the effectiveness of the entity's internal control. An audit also includes evaluating the appropriateness of accounting policies used and reasonableness of accounting estimates made by management, as well as evaluating the overall presentation of the consolidated annual accounts taken as a whole.

We believe that the audit evidence we have obtained is sufficient and appropriate to provide a basis for our audit opinion.

Opinion

In our opinion, the accompanying consolidated annual accounts give a true and fair view, in all material respects, of the consolidated equity and consolidated financial position of Red Eléctrica Corporación, S.A. and subsidiaries at 31 December 2015 and of their consolidated financial performance and consolidated cash flows for the year then ended in accordance with International Financial Reporting Standards as adopted by the European Union and other provisions of the financial reporting framework applicable in Spain.

Report on Other Legal and Regulatory Requirements

The accompanying consolidated directors' report for 2015 contains such explanations as the Directors of Red Eléctrica Corporación, S.A. consider relevant to the situation of the Group, its business performance and other matters, and is not an integral part of the consolidated annual accounts. We have verified that the accounting information contained therein is consistent with that disclosed in the consolidated annual accounts for 2015. Our work as auditors is limited to the verification of the consolidated directors' report within the scope described in this paragraph and does not include a review of information other than that obtained from the accounting records of Red Eléctrica Corporación, S.A. and subsidiaries.

KPMG Auditores, S.L.

(Signed on original in Spanish)

Ana Fernández Poderós

24 February 2016



CONSOLIDATED ANNUAL ACCOUNTS 2015

This version of our Annual Accounts is a free translation from the original, which was prepared in Spanish. All possible care has been taken to ensure that the translation is an accurate representation of the original. However, in all matters of interpretation of information, views or opinions, the original language version of our report takes precedence over this translation."

RED ELÉCTRICA GROUP CONSOLIDATED STATEMENT OF FINANCIAL POSITION AT 31 DECEMBER 2015 AND 2014 IN THOUSANDS OF EUROS

(Free translation from the original in Spanish. In the event of discrepancy, the Spanish-language version prevails.)

| ASSETS | 31/12/2015 | 31/12/2014 |
|--|------------|------------|
| | | |
| Intangible assets (note 5) | 118,471 | 109,069 |
| Property, plant and equipment (note 6) | 8,884,598 | 8,923,262 |
| Investment property (note 7) | 2,473 | 2,517 |
| Non-current financial assets (note 15) | 119,986 | 71,998 |
| Deferred tax assets (note 19) | 30,111 | 30,938 |
| Other non-current assets | 902 | 380 |
| NON-CURRENT ASSETS | 9,156,541 | 9,138,164 |
| Inventories (note 8) | 41,755 | 46,445 |
| Trade and other receivables (note 9) | 1,010,265 | 1,072,690 |
| Trade receivables | 14,023 | 28,400 |
| Other receivables | 993,784 | 1,003,501 |
| Current tax assets | 2,458 | 40,789 |
| Other current financial assets (note 15) | 2,522 | 1,304 |
| Cash and cash equivalents | 386,861 | 299,368 |
| CURRENT ASSETS | 1,441,403 | 1,419,807 |
| TOTAL ASSETS | 10,597,944 | 10,557,971 |

| EQUITY AND LIABILITIES | 31/12/2015 | 31/12/2014 |
|---|------------|------------|
| Capital and reserves | 2,774,745 | 2,589,360 |
| Capital | 270,540 | 270,540 |
| Reserves | 2,051,350 | 1,723,852 |
| Own shares (-) | (33,076) | (10,390) |
| Profit attributable to the Parent | 606,013 | 717,821 |
| Interim dividend (-) | (120,082) | (112,463) |
| Valuation adjustments | (29,482) | (59,894) |
| Available-for-sale financial assets | 15,480 | 7,950 |
| Hedging transactions | (48,613) | (69,273) |
| Translation differences and other | 3,651 | 1,429 |
| EQUITY ATTRIBUTABLE TO THE PARENT | 2,745,263 | 2,529,466 |
| Non-controlling interests | 15,350 | 22,986 |
| TOTAL EQUITY (note 10) | 2,760,613 | 2,552,452 |
| Grants and other (note 11) | 548,598 | 482,442 |
| Non-current provisions (note 12) | 84,528 | 105,522 |
| Non-current financial liabilities (note 15) | 4,827,113 | 5,037,125 |
| Loans and borrowings, bonds and other marketable securities | 4,770,841 | 4,955,001 |
| Other non-current financial liabilities | 56,272 | 82,124 |
| Deferred tax liabilities (note 19) | 512,286 | 482,584 |
| Other non-current liabilities (note 13) | 68,196 | 70,726 |
| NON-CURRENT LIABILITIES | 6,040,721 | 6,178,399 |
| Current financial liabilities (note 15) | 1,313,328 | 1,549,431 |
| Loans and borrowings, bonds and other marketable securities | 648,156 | 844,057 |
| Other current financial liabilities | 665,172 | 705,374 |
| Trade and other payables (note 17) | 483,282 | 277,689 |
| Suppliers | 402,334 | 200,128 |
| Other payables | 74,672 | 57,445 |
| Current tax liabilities | 6,276 | 20,116 |
| CURRENT LIABILITIES | 1,796,610 | 1,827,120 |
| TOTAL EQUITY AND LIABILITIES | 10,597,944 | 10,557,971 |

RED ELÉCTRICA GROUP CONSOLIDATED INCOME STATEMENT 2015 and 2014

IN THOUSANDS OF EUROS

(Free translation from the original in Spanish. In the event of discrepancy, the Spanish-language version prevails.)

| CONSOLIDATED INCOME STATEMENT | 2015 | 2014 |
|--|-----------|-----------|
| Revenues (note 20-a) | 1,938,939 | 1,846,714 |
| Self-constructed assets | 20,719 | 17,710 |
| Supplies (note 20-b) | (47,865) | (59,711) |
| Other operating income | 12,506 | 7,288 |
| Personnel expenses (note 20-c) | (139,635) | (132,967) |
| Other operating expenses (note 20-b) | (326,237) | (293,641) |
| Depreciation and amortisation (notes 5, 6 and 7) | (489,533) | (440,699) |
| Non-financial and other capital grants (note 11) | 20,084 | 13,651 |
| Impairment and gains/(losses) on disposal of fixed assets (notes 6 and 20-d) | 40 | (9,146) |
| RESULTS FROM OPERATING ACTIVITIES | 989,018 | 949,199 |
| Finance income | 8,932 | 11,973 |
| Finance costs (note 20-e) | (167,457) | (160,240) |
| Exchange gains/(losses) | (41) | 253 |
| Impairment and gains/(losses) on disposal of financial instruments (note 20-f) | (730) | 52,311 |
| NET FINANCE COST | (159,296) | (95,703) |
| Share in profit of equity-accounted investees | - | - |
| PROFIT BEFORE INCOME TAX | 829,722 | 853,496 |
| Income tax (note 19) | (222,962) | (134,434) |
| CONSOLIDATED PROFIT FOR THE YEAR | 606,760 | 719,062 |
| A) CONSOLIDATED PROFIT FOR THE YEAR ATTRIBUTABLE TO THE PARENT | 606,013 | 717,821 |
| B) PROFIT FOR THE YEAR ATTRIBUTABLE TO NON-CONTROLLING INTERESTS | 747 | 1,241 |
| EARNINGS PER SHARE IN EUROS | | |
| Basic earnings per share in Euros (note 29) | 4.49 | 5.31 |
| Diluted earnings per share in Euros (note 29) | 4.49 | 5.31 |

RED ELÉCTRICA GROUP CONSOLIDATED STATEMENT OF COMPREHENSIVE INCOME

IN THOUSANDS OF EUROS

2015 and 2014

(Free translation from the original in Spanish. In the event of discrepancy, the Spanish-language version prevails.)

2015 2014 Attributable to the Non-controlling Attributable to the Non-controlling CONSOLIDATED STATEMENT OF COMPREHENSIVE INCOME **Total Group Total Group Parent** interests **Parent** interests **CONSOLIDATED PROFIT FOR THE YEAR** 606,760 606,013 747 719,062 717,821 1,241 ITEMS THAT COULD BE RECLASSIFIED TO PROFIT OR LOSS 32,233 30,413 1,820 (15,532)(17,853) 2,321 Translation differences 5,389 2,962 2,427 6,347 3,252 3,095 Cash flow hedges 28,428 28,428 (27,115)(27,115)10,039 10,039 4,486 4,486 Available-for-sale financial assets Other items that could be reclassified to profit or loss (816)(816)Tax effect of items that could be reclassified to profit or loss (11,623)(11,016)(607)1,566 2,340 (774)ITEMS THAT WILL NOT BE RECLASSIFIED TO PROFIT OR LOSS 12,182 12,182 (13,170)(13,170)Actuarial gains and losses and other adjustments 16,242 16,242 (17,051)(17,051)Tax effect of items that will not be reclassified to profit or loss (4,060)(4,060)3,881 3,881 TOTAL OTHER COMPREHENSIVE INCOME 651,175 648,608 2,567 690,360 686,798 3,562 A) TOTAL OTHER COMPREHENSIVE INCOME 2,567 651,175 648,608 690,360 686,798 3,562

RED ELÉCTRICA GROUP CONSOLIDATED STATEMENT OF CHANGES IN EQUITY AT 31 DECEMBER 2015 AND 2014

IN THOUSANDS OF EUROS

(Free translation from the original in Spanish. In the event of discrepancy, the Spanish-language version prevails.)

| | Current period | | | | | | | | |
|---|-----------------------|---------------------------|-----------------------------|--------------------------|--|--------------------------|--------------------------------------|------------------------------|-----------------------------------|
| | | | | Equity attribu | utable to the Parent | ранов | | | |
| EQUITY | Subscribed capital | Reserves | Interim dividend | Own shares | Profit attributable to the Parent | Valuation adjustments | Equity attributable to the Parent | Non-controlling interests | Total equity |
| Balances at 1 January 2015 | 270,540 | 1,723,852 | (112,463) | (10,390) | 717,821 | (59,894) | 2,529,466 | 22,986 | 2,552,452 |
| I. Comprehensive income for the year | - | 12,183 | - | - | 606,013 | 30,412 | 648,608 | 2,567 | 651,175 |
| II. Transactions with shareholders or owners | - | 2,890 | (7,619) | (22,686) | (405,687) | - | (433,102) | (853) | (433,955) |
| - Distribution of dividends (note 11) | - | - | (7,619) | - | (405,687) | - | (413,306) | (853) | (414,159) |
| - Transactions with own shares (note 11) | - | 2,890 | - | (22,686) | - | - | (19,796) | - | (19,796) |
| III. Other changes in equity | - | 312,425 | - | - | (312,134) | - | 291 | (9,350) | (9,059) |
| - Transfers between equity line items | - | 312,134 | - | - | (312,134) | - | - | - | - |
| - Other changes | - | 291 | - | - | - | - | 291 | (9,350) | (9,059) |
| Balances at 31 December 2015 | 270,540 ===== | 2,051,350 ====== | (120,082) ====== | (33,076) | 606,013 ====== | (29,482) ====== | 2,745,263 ====== | 15,350 ====== | 2,760,613 ====== |
| | | | | | Prior | period | | | |
| | | | | Equity attribu | utable to the Parent | | | | |
| EQUITY | Subscribed capital | Reserves | Interim dividend | Own shares | Profit attributable to the Parent | Valuation adjustments | Equity attributable to the Parent | Non-controlling interests | Total equity |
| Balances at 1 January 2014 | 270,540 | 1,548,523 | (97,867) | (1,707) | 529,139 | (42,041) | 2,206,587 | 18,061 | 2,224,648 |
| I. Comprehensive income for the year | - | | | | | | | | |
| | | (13,170) | - | - | 717,821 | (17,853) | 686,798 | 3,562 | 690,360 |
| II. Transactions with shareholders or owners | - | (13,170) | - (14,596) | (8,683) | 717,821 (343,856) | (17,853) - | 686,798 (363,993) | 3,562 - | 690,360 (363,993) |
| II. Transactions with shareholders or owners - Distribution of dividends (note 11) | - | | | | | | | | |
| | - | | (14,596) | (8,683) | (343,856) | | (363,993) | - | (363,993) |
| - Distribution of dividends (note 11) | - | 3,142 | (14,596) (14,596) | (8,683) | (343,856) | | (363,993) (358,452) | - | (363,993) (358,452) |
| - Distribution of dividends (note 11) - Transactions with own shares (note 11) | - | 3,142 3,142 | (14,596) (14,596) | (8,683) - (8,683) | (343,856) (343,856) | - | (363,993) (358,452) (5,541) | - | (363,993) (358,452) (5,541) |
| Distribution of dividends (note 11) Transactions with own shares (note 11) III. Other changes in equity | - | 3,142 3,142 185,357 | (14,596) (14,596) | (8,683) - (8,683) | (343,856) (343,856) - (185,283) | - | (363,993) (358,452) (5,541) | 1,363 | (363,993) (358,452) (5,541) |

=======

=======

=======

=======

=======

RED ELÉCTRICA GROUP CONSOLIDATED STATEMENT OF CASH FLOWS 2015 and 2014

IN THOUSANDS OF EUROS

(Free translation from the original in Spanish. In the event of discrepancy, the Spanish-language version prevails.)

| CONSOLIDATED STATEMENT OF CASH FLOWS | 2015 | 2014 |
|---|-------------|---------------|
| CASH FLOWS FROM OPERATING ACTIVITIES | 1,326,140 | 511,985 |
| Profit before tax | 829,722 | 853,496 |
| Adjustments for: | 639,039 | 538,303 |
| Depreciation and amortisation (notes 5, 6 and 7) | 489,533 | 440,699 |
| Other adjustments (net) | 149,506 | 97,604 |
| Gains/losses on disposal/impairment of non-current assets and financial instruments (note 20-f) | 770 | (52,311) |
| Accrued finance income (note 20-e) | (8,932) | (11,973) |
| Accrued finance costs (note 20-e) | 167,457 | 160,240 |
| Charge to/surplus provisions for liabilities and charges (note 12) | 7,432 | 19,497 |
| Capital and other grants taken to income (note 11) | (17,221) | (17,849) |
| Changes in operating assets and liabilities | 196,879 | (497,681) |
| Changes in inventories, receivables, prepayments for current assets and other current assets | 25,409 | (493,291) |
| Changes in trade payables, current revenue received in advance and other current liabilities | 171,470 | (4,390) |
| Other cash flows used in operating activities: | (339,500) | (382,133) |
| Interest paid | (173,135) | (159,738) |
| Dividends received (note 20-e) | 4,566 | 4,566 |
| Interest received | 4,366 | 7,407 |
| Income tax received/(paid) | (163,112) | (227,442) |
| Other proceeds from and payments for operating activities | (12,185) | (6,926) |
| CASH FLOWS USED IN INVESTING ACTIVITIES | (384,257) | (1,049,095) |
| Payments for investments | (469,190) | (1,109,640) |
| Property, plant and equipment, intangible assets and investment property (notes 5, 6 and 7) | (458,890) | (1,104,920) |
| Other financial assets (note 15) | (10,300) | (4,720) |
| Proceeds from sale of investments | 3,346 | 29,636 |
| Property, plant and equipment, intangible assets and investment property (notes 5, 6 and 7) | 59 | 29,030 |
| Other financial assets (note 15) | 3,287 | 739 |
| Other assets (note 20-f) | 3,207 | 28,897 |
| Other cash flows from investing activities | 81,587 | 30,909 |
| Other proceeds from investing activities (note 11) | 81,587 | 30,909 |
| CASH FLOWS FROM (USED IN) FINANCING ACTIVITIES | (854,594) | 621,398 |
| Bounds from and account for a with instance of 100 | (40.705) | (5.544) |
| Proceeds from and payments for equity instruments (note 10) | (19,796) | (5,541) |
| Acquisition | (156,457) | (107,416) |
| Disposal | 136,661 | 101,875 |
| Proceeds from and payments for financial liability instruments (note 15) | (420,737) | 969,359 |
| Issue and drawdowns | 1,198,485 | 1,943,673 |
| Redemption and repayment | (1,619,222) | (974,314) |
| Dividends and interest on other equity instruments paid (note 10) | (404,825) | (343,782) |
| Other cash flows from (used in) financing activities (note 10) | (9,236) | 1,362 |
| EFFECT OF EXCHANGE RATE FLUCTUATIONS ON CASH AND CASH EQUIVALENTS | 204 | 219 |
| NET INCREASE IN CASH AND CASH EQUIVALENTS | 87,493 | 84,507 |
| Cash and cash equivalents at beginning of year | 299,368 | 214,861 |
| Cash and cash equivalents at year end | 386,861 | 299,368 |



Notes to the Consolidated Annual Accounts 2015

(Free translation from the original in Spanish. In the event of discrepancy, the Spanish-language version prevails.)."



RED ELÉCTRICA GROUP Consolidated Annual Accounts 2015

(Free translation from the original in Spanish. In the event of discrepancy, the Spanish-language version prevails.)



(Free translation from the original in Spanish. In the event of discrepancy, the Spanish-language version prevails.)

Contents

| 1. | ACTIVITIES OF THE GROUP COMPANIES | 8 |
|-------------|---|-----|
| 2. | BASIS OF PRESENTATION OF THE CONSOLIDATED ANNUAL ACCOUNTS | 8 |
| 3. | INDUSTRY REGULATIONS | .15 |
| 4. | SIGNIFICANT ACCOUNTING PRINCIPLES | .18 |
| 5. | INTANGIBLE ASSETS | .29 |
| 6. | PROPERTY, PLANT AND EQUIPMENT | .31 |
| 7. | INVESTMENT PROPERTY | .33 |
| 8. | INVENTORIES | .34 |
| 9. | TRADE AND OTHER RECEIVABLES | .35 |
| 10. | EQUITY | .36 |
| 11. | GRANTS AND OTHER | .39 |
| 12. | NON-CURRENT PROVISIONS | .40 |
| 13. | OTHER NON-CURRENT LIABILITIES | .42 |
| 14. | FINANCIAL RISK MANAGEMENT POLICY | .42 |
| 15. | FINANCIAL ASSETS AND FINANCIAL LIABILITIES | .45 |
| 16. | DERIVATIVE FINANCIAL INSTRUMENTS | .53 |
| 17. | TRADE AND OTHER PAYABLES | .55 |
| 18. ADDI | LATE PAYMENTS TO SUPPLIERS. "REPORTING REQUIREMENT", THIRD TIONAL PROVISION OF LAW 15/2010 OF 5 JULY 2010 | |
| 19. | TAXATION | .57 |
| 20. | INCOME AND EXPENSES | .62 |
| 21. | TRANSACTIONS WITH ASSOCIATES AND RELATED PARTIES | .65 |
| 22. | REMUNERATION OF THE BOARD OF DIRECTORS | .67 |
| 23. | MANAGEMENT REMUNERATION | .71 |



| 24. | SEGMENT REPORTING | 72 |
|------|--|------------|
| 25. | INVESTMENTS IN JOINT ARRANGEMENTS | 72 |
| | GUARANTEES AND OTHER COMMITMENTS WITH THIRD PARTIES AND ER CONTINGENT ASSETS AND LIABILITIES | |
| 27. | ENVIRONMENTAL INFORMATION | 73 |
| 28. | OTHER INFORMATION | 73 |
| 29. | EARNINGS PER SHARE | 73 |
| 30. | SHARE-BASED PAYMENT | 74 |
| 31. | EVENTS AFTER 31 DECEMBER 2015 | 74 |
| APPE | NDIX I | 7 5 |
| ΔPPF | NDIX II | 76 |



(Free translation from the original in Spanish. In the event of discrepancy, the Spanish-language version prevails.)

1. ACTIVITIES OF THE GROUP COMPANIES

Red Eléctrica Corporación, S.A. (hereinafter the Parent or the Company) is the Parent of a Group formed by subsidiaries. The Group is also involved in joint operations along with other operators. The Parent and its subsidiaries form the Red Eléctrica Group (hereinafter the Group or Red Eléctrica Group). The Company's registered office is located in Alcobendas (Madrid) and its shares are traded on the Spanish automated quotation system as part of the selective IBEX-35 index.

The Group's principal activity is electricity transmission, system operation and management of the transmission network for the Spanish electricity system. These regulated activities are carried out through Red Eléctrica de España, S.A.U. (hereinafter REE). Moreover, the Group constructs energy storage facilities in non-mainland and isolated systems through Red Eléctrica Infraestructuras en Canarias S.A.U. (hereinafter REINCAN).

The Group also conducts electricity transmission activities outside Spain through Red Eléctrica Internacional S.A.U. (hereinafter REI) and its investees, and provides telecommunications services to third parties through Red Eléctrica Infraestructuras de Telecomunicación, S.A.U. (hereinafter REINTEL).

In addition the Group carries out activities through its subsidiaries aimed at financing its operations and covering risks by reinsuring its assets and activities.

Appendix I provides details of the activities and registered offices of the Parent and its subsidiaries, as well as the direct and indirect investments held by the Parent in the subsidiaries.

2. BASIS OF PRESENTATION OF THE CONSOLIDATED ANNUAL ACCOUNTS

a) General information

The accompanying consolidated annual accounts have been prepared by the directors of the Parent to give a true and fair view of the consolidated equity and consolidated financial position of the Company and its subsidiaries at 31 December 2015, as well as the consolidated results of operations and consolidated cash flows and changes in consolidated equity for the year then ended.

The accompanying consolidated annual accounts, authorised for issue by the Company's directors at their board meeting held on 23 February 2016, have been prepared on the basis of the individual accounting records of the Company and the other Group companies, which together form the Red Eléctrica Group (see Appendix I). Each company prepares its annual accounts applying the accounting principles and criteria in force in its country of operations. Accordingly, the adjustments and reclassifications necessary to harmonise these principles and criteria with IFRS-EU have been made on consolidation. The accounting policies of the consolidated companies are changed when necessary to ensure their consistency with the principles adopted by the Company.

The consolidated annual accounts for 2014 were approved by the shareholders at their general meeting held on 15 April 2015. The consolidated annual accounts for 2015 are currently pending approval by the shareholders. However, the directors of the Company consider that these consolidated annual accounts will be approved with no changes.



These consolidated annual accounts have been prepared on the historical cost basis, except in the case of available-for-sale financial assets and derivative financial instruments at fair value through profit or loss, and with respect to the recognition criteria for business combinations.

The figures disclosed in the consolidated annual accounts are expressed in thousands of Euros, the Parent's functional and presentation currency, rounded off to the nearest thousand. The consolidated annual accounts have been prepared in accordance with International Financial Reporting Standards as adopted by the European Union (IFRS-EU), and other applicable provisions in the financial reporting framework.

The Group has not omitted any mandatory accounting principle with a material effect on the consolidated annual accounts.

b) New IFRS-EU and IFRIC

The consolidated annual accounts have been prepared in accordance with International Financial Reporting Standards as adopted by the European Union (IFRS-EU).

The following amendments have been applied for the first time in 2015:

- Annual improvements to International Financial Reporting Standards, Cycle 2011-2013 mandatory application for all annual periods beginning on or after 1 January 2015.
- IFRIC 21 Levies mandatory application for all annual periods beginning on or after 17 June 2014.

The application of these standards and interpretations did not have a significant impact on these consolidated annual accounts.

The standards approved by the European Union for which application is not mandatory in 2015 are as follows:

- IAS 19 Employee Benefits mandatory application for all annual periods beginning on or after 1 February 2015.
- Annual improvements to International Financial Reporting Standards, Cycle 2010-2012 mandatory application for all annual periods beginning on or after 1 February 2015.
- Amendments to IAS 16 and IAS 38, clarification of acceptable methods of depreciation and amortisation. Amendment effective for annual periods beginning on or after 1 January 2016.
- Annual improvements to International Financial Reporting Standards, Cycle 2012-2014 mandatory application for all annual periods beginning on or after 1 January 2016.
- Amendments to IFRS 11 Accounting for Acquisitions of Interests in Joint Operations mandatory application for all annual periods beginning on or after 1 January 2016.
- Amendment to IAS 27 Equity Method in Separate Financial Statements. This amendment
 allows investors to use the equity method in their separate financial statements. This
 standard is applicable for all annual periods beginning on or after 1 January 2016.
- Amendments to IAS 16 and IAS 41 Bearer Plants mandatory application for all annual periods beginning on or after 1 January 2016.



• Amendments to IAS 34 and IFRS 7 in order to ensure consistency between international accounting standards in view of the amendments introduced to IAS 1, applicable for all annual periods beginning on or after 1 January 2016.

The Company is currently studying the impact of applying these standards, amendments and interpretations. Based on its analyses to date, the Company estimates that first-time application will not have a significant impact on the consolidated annual accounts.

At 31 December 2015 the IASB and the IFRS Interpretations Committee published the following standards, amendments and interpretations, which are pending adoption by the European Union:

- IFRS 9 Financial Instruments. Available standard, pending adoption by the EU. Effective for annual periods beginning on or after 1 January 2018.
- Hedge accounting and amendments to IFRS 9, IFRS 7 and IAS 39. Effective in conjunction with the adoption of IFRS 9. Pending adoption by the EU.
- IFRS 14 Regulatory Deferral Accounts. Standard effective for annual periods beginning on or after 1 January 2016.
- IFRS 15 Revenue from Contracts with Customers. Standard effective for annual periods beginning on or after 1 January 2018.
- Amendments to IAS 28 and IFRS 10 regarding sale or contribution of assets between an investor and its associate or joint venture. Amendments effective for annual periods beginning on or after 1 January 2016.
- Amendments to IFRS 10, IFRS 12 and IAS 28 Investment Entities. Clarifications on the consolidation exception for investment entities. Amendments effective for annual periods beginning on or after 1 January 2016.
- Amendments to IAS 1 Disclosure Initiative. Clarifications regarding disclosures (materiality, aggregation of items, order of notes, etc.). This standard is applicable for all annual periods beginning on or after 1 January 2016.

The Company is currently analysing the impact of the new standards, amendments and interpretations on the Group's consolidated annual accounts, should they be adopted by the European Union. The Company does not expect any major impact from applying these standards.

c) Estimates and assumptions

The preparation of the consolidated annual accounts in accordance with IFRS-EU requires Group management to make judgements, estimates and assumptions that affect the application of accounting standards and the amounts of assets, liabilities, income and expenses. Estimates and judgements are assessed continually and are based on past experience and other factors, including expectations of future events that are considered reasonable given the circumstances. Actual results could differ from these estimates.

The consolidated annual accounts for 2015 occasionally include estimates calculated by management of the Group and of the consolidated companies, and subsequently endorsed by their directors, to quantify certain assets, liabilities, income, expenses and commitments disclosed therein.

These estimates are essentially as follows:



- Estimated asset recovery, calculated by determining the recoverable amount thereof. The recoverable amount is the higher of fair value less costs to sell and value in use. Asset impairment is generally calculated using discounted cash flows based on financial projections used by the Group. The discount rate applied is the weighted average cost of capital, taking into account the country risk premium (see note 6.)
- Estimated useful lives of property, plant and equipment (see note 4).
- The assumptions used in the actuarial calculations of liabilities and obligations to employees (see note 12).
- Liabilities are generally recognised when it is probable that an obligation will give rise to an
 indemnity or a payment. The Group assesses and estimates amounts to be settled in the
 future, including additional amounts for income tax, contractual obligations, pending lawsuit
 settlements and other liabilities. These estimates are subject to the interpretation of existing
 facts and circumstances, projected future events and the estimated financial effect of those
 events (see note 12).

In the absence of International Financial Reporting Standards (IFRSs) that give guidance on the accounting treatment for a particular situation, in accordance with IAS 8, management uses its best judgement based on the economic substance of the transaction and considering the most recent pronouncements of other standard-setting bodies that use the same conceptual framework as IFRS. Accordingly, as tax credits for investments are not within the scope of IAS 12 and IAS 20, after analysing the related facts and circumstances, Group management has considered that credits for investments granted to the Group by public entities are similar to capital grants. Therefore, in these cases management has taken into account IAS 20 on grants (see note 4-j).

To facilitate comprehension of the consolidated annual accounts, details of the different estimates and assumptions are provided in each separate note.

The Company has taken out insurance policies to cover the risk of possible claims that might be lodged by third parties in relation to its activities.

Although estimates are based on the best information available at 31 December 2015, future events may require increases or decreases in these estimates in subsequent years, which would be accounted for prospectively in the corresponding consolidated income statement as a change in accounting estimates, as required by IFRS.

d) Consolidation principles

The types of companies included in the consolidated group and the consolidation method used in each case are as follows:

Subsidiaries

Subsidiaries are entities, including structured entities, over which the Company, either directly or indirectly through subsidiaries, exercises control. The Company controls a subsidiary when it is exposed, or has rights, to variable returns from its involvement with the subsidiary and has the ability to affect those returns through its power over the subsidiary. The Company has power over a subsidiary when it has existing substantive rights that give it the ability to direct the relevant activities. The Company is exposed, or has rights, to variable returns from its involvement with the subsidiary when its returns from its involvement have the potential to vary as a result of the subsidiary's performance.



A structured entity is an entity that has been designed so that voting or similar rights are not the dominant factor in deciding who controls the entity, such as when any voting rights relate to administrative tasks only and the relevant activities are directed by means of contractual arrangements.

The income, expenses and cash flows of subsidiaries are included in the consolidated annual accounts from the date of acquisition, which is when the Group takes control, until the date that control ceases.

Transactions and balances with Group companies and unrealised gains or losses have been eliminated on consolidation. Nevertheless, unrealised losses have been considered as an indicator of impairment of the assets transferred.

The subsidiaries' accounting policies have been adapted to Group accounting policies for like transactions and events in similar circumstances.

The annual accounts or financial statements of the subsidiaries used in the consolidation process have been prepared as of the same date and for the same period as those of the Parent.

Joint arrangements

Joint arrangements are those in which there is a contractual agreement to share the control over an economic activity, in such a way that decisions about the relevant activities require the unanimous consent of the Group and the remaining venturers or operators. The existence of joint control is assessed considering the definition of control over subsidiaries.

The Group assesses all the facts and circumstances relating to each joint arrangement for the purpose of its classification as a joint venture or joint operation, including whether the arrangement contains rights over the assets and obligations for liabilities.

For joint operations, the Group recognises the assets, including its share of any assets held jointly, the liabilities, including its share of any liabilities incurred jointly with the other operators, the revenue from the sale of its share of the output arising from the joint operation, its share of the revenue from the sale of the output by the joint operation and the expenses, including its share of any expenses incurred jointly, in the consolidated annual accounts.

The Group's acquisition of an initial and subsequent share in a joint operation which constitutes a business is recognised following the same criteria used for business combinations, at the percentage of ownership of each individual asset and liability. However, in subsequent acquisitions of additional shares in a joint operation, the previous share in each asset and liability is not subject to revaluation.

In sales or contributions by the Group to the joint operation, it recognises the resulting gains and losses only to the extent of the other parties' interests in the joint operation. When such transactions provide evidence of a reduction in net realisable value or an impairment loss of the assets transferred, such losses are recognised in full.

In purchases by the Group from a joint operation, it only recognises the resulting gains and losses when it resells the acquired assets to a third party. However, when such transactions provide evidence of a reduction in net realisable value or an impairment loss of the assets, the Group recognises its entire share of such losses.



Associates

Associates are entities over which the Company, either directly or indirectly through subsidiaries, exercises significant influence. Significant influence is the power to participate in the financial and operating policy decisions of the investee but is not control or joint control over those policies. The existence of potential voting rights that are exercisable or convertible at the end of each reporting period, including potential voting rights held by the Group or other entities, are considered when assessing whether an entity has significant influence.

Investments in associates are accounted for using the equity method from the date that significant influence commences until the date that significant influence ceases. However, if on the acquisition date all or part of the investment qualifies for recognition as non-current assets or disposal groups held for sale, it is recognised at fair value less costs of disposal.

Investments in associates are initially recognised at cost of acquisition, including any cost directly attributable to the acquisition and any consideration receivable or payable contingent on future events or on compliance with certain conditions. Any excess of the cost of the investment over the Group's share of the net fair value of the associate's identifiable net assets at the acquisition date is recognised as goodwill under associates in the consolidated statement of financial position. Any excess of the Group's share of the net fair value of the associate's identifiable net assets over the cost of the investment at the acquisition date (bargain purchase) is recognised as income in the period in which the investment is acquired.

Appendix I provides details of the Company's subsidiaries, joint arrangements and associates, as well as the consolidation or measurement method used in preparing the accompanying consolidated annual accounts and other relevant information.

The financial statements of the subsidiaries, joint arrangements and associates used in the consolidation process have the same reporting date and refer to the same period as those of the Parent.

The operations of the Company and its subsidiaries have been consolidated applying the following basic principles:

- The accounting principles and criteria used by the Group companies have been harmonised with those applied by the Parent.
- Translation of foreign operations:
 - Balances in the financial statements of foreign companies have been translated using the closing exchange rate for assets and liabilities, the average exchange rate for income and expenses and the historical exchange rate for capital and reserves.
 - All resulting exchange differences are recognised as translation differences in other comprehensive income.
 - These criteria are also applicable when translating the financial statements of equityaccounted companies, with translation differences attributable to the Group recognised in other comprehensive income.
- All balances and transactions between fully consolidated companies have been eliminated on consolidation.
- Margins on invoices between Group companies for capitalisable goods or services were eliminated at the transaction date.



e) Non-controlling interests

Non-controlling interests in subsidiaries are recognised at the acquisition date at the proportional part of the fair value of the identifiable net assets. Non-controlling interests are disclosed in consolidated equity separately from equity attributable to shareholders of the Company. Non-controlling interests' share in consolidated profit or loss for the year and in consolidated comprehensive income for the year is disclosed separately.

Transactions with non-controlling interests are recognised as transactions with equity holders of the Group. As such, the difference between the consideration paid in the acquisition of a non-controlling interest and the corresponding proportion of the carrying amount of the subsidiary's net assets is recognised in equity. Similarly, the gains or losses on disposal of non-controlling interests are also recognised in the Group's equity.

f) Comparative information

Group management has included comparative information for 2014 in the accompanying consolidated annual accounts. As required by IFRS-EU, these consolidated annual accounts for 2015 include comparative figures for the prior year. As permitted by the Spanish Accounting and Auditing Institute (ICAC) resolution of 29 January 2016 regarding the information on average payment periods to suppliers which must be disclosed in the notes to the annual accounts, no comparative information for 2014 is provided in note 18.

g) Changes in the consolidated Group

The changes in the consolidated Group in 2015 are as follows:

Transmisora Eléctrica del Sur 2, S.A. (hereinafter TESUR2) was incorporated on 13 March 2015, with the principal activity of electricity transmission and the operation and maintenance of electricity transmission networks. Upon its incorporation, this company was 25% owned by REI, whilst the remaining 75% interest was held by Red Eléctrica del Sur, S.A. (hereinafter REDESUR).

On 29 June 2015, Red Eléctrica Corporación S.A., as sole shareholder, incorporated Red Eléctrica Infraestructuras de Telecomunicación S.A.U. (hereinafter REINTEL) following the partial spin-off of REI. The company's statutory activity comprises grid operations and the provision of telecommunications services to third parties.

An agreement was signed on 3 July for the sale of the shares in TESUR by REI (55% interest) and AC Capitales (45%) to REDESUR, which is now the sole shareholder of TESUR.

On 17 September 2015, the Company, as sole shareholder, incorporated Red Eléctrica de Infraestructuras en Canarias S.A.U. (REINCAN), whose statutory activity comprises the construction of energy storage facilities in non-mainland and isolated systems.

On 19 November 2015 REI, as sole shareholder, incorporated Red Eléctrica Chile SpA (hereinafter RECH), whose principal activity comprises the acquisition, holding, administration and management of the Group's investments in Chile.

There were no changes in the consolidated Group in 2014.



3. INDUSTRY REGULATIONS

Spanish electricity sector

The new legislative framework for the electricity sector continued to be applied and implemented throughout 2015. This framework arose from the electricity sector regulatory reform, which commenced in 2013 with the approval of Royal Decree-Law 9/2013 of 12 July 2013, adopting urgent measures to ensure the financial stability of the electricity system, and was consolidated with the publication of Electricity Industry Law 24/2013 of 26 December 2013, which repeals Law 54/1997, with the exception of certain additional provisions.

Electricity Industry Law 24/2013 of 26 December 2013 has a two-fold objective. On the one hand, it aims to compile into a single piece of legislation all the legal provisions published across the various facets of the regulation to adapt to the fundamental changes that have occurred in the electricity sector since Law 54/1997 came into force. On the other, it intends to provide measures to guarantee the long-term financial sustainability of the electricity sector, with a view to preventing the recurrence of the structural imbalance seen in recent years between revenues and costs.

Law 24/2013 also reviews the set of provisions that made up Law 54/1997, in particular those concerning the remit of the General State Administration, the regulation of access and connection to the networks, the penalty system, and the nomenclature used for the tariffs applied to vulnerable consumers and those still availing of the regulated tariff.

With respect to regulation of the activities conducted by Red Eléctrica de España, S.A.U., the new Law 24/2013 maintains the firm's appointment as the sole transmission agent and system operator, as well as assigning it the role of transmission network manager. Furthermore, Law 24/2013 upholds the current corporate structure for these activities since it does not repeal the twenty-third additional provision of Law 54/1997, which specifically mentioned the Group's Parent, Red Eléctrica Corporación, S.A., and assigned to the subsidiary Red Eléctrica de España, S.A.U. the functions of sole transmission agent, system operator and transmission network manager, the latter activity being conducted through a specific organisational unit that is sufficiently segregated from the transmission activity for accounting and functional purposes.

Other relevant aspects of the regulation pursuant to Law 24/2013 of the activities performed by the Company are as follows:

- This Law acknowledges the natural monopoly in the transmission activity, arising from the
 economic efficiency afforded by a sole grid. Transmission is liberalised by granting
 widespread third-party access to the network, which is made available to the different
 electricity system agents and consumers in exchange for payment of an access charge.
 - Remuneration for this activity has been set by the government on the basis of the general principles laid down in the Law, as developed in Royal Decree 1047/2013 of 27 December 2013, which sets out the new remuneration system for the transmission activity, and repeals both Royal Decree 2819/1998 and Royal Decree 325/2008.
- As electricity system operator and transmission network manager, REE's main function is
 to guarantee the continuity and security of the electricity supply, as well as to ensure the
 correct coordination of the production and transmission system, exercising its duties in
 cooperation with the operators and agents of the Spanish electricity market (*Mercado Ibérico de la Energía Eléctrica*) while observing the principles of transparency, objectivity
 and independence. REE has also been entrusted with developing and expanding the high-



voltage transmission network so as to guarantee the maintenance and improvement of a grid based on standardised and consistent criteria, managing the transit of electricity between external systems that use the Spanish electricity system networks, and refusing access to the transmission network in the event of insufficient capacity.

REE is also responsible for the functions of settlement, notification of payments and receipts, and management of guarantees relating to security of supply and the effective diversion of units generated and consumed, as well as for short-term energy exchanges aimed at maintaining the quality and security of supply.

Furthermore, REE manages the technical and economic dispatch for electricity supply from non-mainland electricity systems (Balearics, Canaries, Ceuta and Melilla), and is responsible for the settlements of payments and receipts arising from the economic dispatch of electricity generated by these systems.

As regards the remuneration framework for transmission activities, the methodology established by Royal Decree-Law 9/2013 of 12 July 2013, adopting urgent measures to ensure the financial stability of the electricity system, was applied from the second half of 2013 up to 2015. This legislation contains a number of wide-reaching urgent measures aimed at guaranteeing the financial stability of the electricity sector, having an impact on all electricity industry activities across the board. This Royal Decree-Law stipulates that the method to be used to calculate the remuneration for the transmission activity must take into account the costs that would necessarily be incurred by an efficient, well-managed company in conducting this activity; and must also determine what would be suitable remuneration for a low-risk activity that enables a reasonable profit to be obtained from the functions performed, for which it specifies a rate of return on assets that is linked to government bonds plus a spread. On the basis of these premises, Royal Decree-Law 9/2013 determines the specific method for calculating the transmission activity remuneration for the second half of 2013 and for 2014 and 2015.

In late 2015 a Ministerial Order was published, applicable from 1 January 2016 onwards, which establishes the reference unit values for investment in and operation and maintenance of each item of property, plant and equipment at the electricity transmission facilities to be applied during the first regulatory period, and the regulatory useful life of these facilities. Approval of this Order enforces the new remuneration methodology introduced in late 2013 through Royal Decree 1047/2013 of 27 December 2013 and the amendments set forth in Royal Decree 1073/2015 of 27 November 2015. With the entry into force of this new methodology in 2016, the transitional period and regime established in Royal Decree-Law 9/2013 are considered to be terminated.

In 2015 the certification process for REE as transmission network manager for the Spanish electricity system, as provided in article 31.1 of Law 24/2013 of 26 December 2013, was completed following publication in the Official Journal of the European Union of 12 February 2015 of the Notification of the Spanish Government pursuant to article 10(2) of Directive 2009/72/EC of the European Parliament and of the Council ('Electricity Directive') concerning common rules for the internal market in electricity regarding the designation of Red Eléctrica de España S.A.U. as transmission system operator in Spain.

Regarding REE's remit in the non-mainland electricity systems, in 2015 the Chira-Soria 200 MW reversible hydroelectric power plant project in Gran Canaria was transferred to the system operator, as stipulated in Order IET/728/2014 of 28 April 2014. Pursuant to this provision, on 23 January 2015 REE signed a sale-purchase agreement with UNELCO for the transfer of this power plant project. The transfer was carried out on 17 July 2015 following approval by the Gran Canaria Island Water Council of the agreement whereby Red Eléctrica de España, S.A.U. assumes the position of concession holder in the administrative concession for the water in the reservoirs and dam basin in Chira for hydroelectric purposes (Chira-Soria).



International electricity sector

The Red Eléctrica Group has built electricity transmission facilities through REI. At international level, it now operates and maintains these facilities in Peru. This country has liberalised its electricity industry and applies a regulation model entailing regulated tariffs for the transmission activity.

Regulation of the electricity industry in Peru is mostly set out in the Electricity Concessions Law, Decree Law No. 25844, enacted on 19 November 1992, as well as the pertinent regulations, Supreme Decree No. 009-93-EM, enacted on 25 February 1993, and the various amendments and/or extensions thereto, including Law No. 28832, "Law for the Efficient Development of Electricity Generation".

Under the Electricity Concessions Law, the National Interconnected System (SEIN) is divided into three major segments: generation, transmission and distribution. Pursuant to this law and the Law for the Efficient Development of Electricity Generation, the operations of generation power plants and transmission systems are subject to the provisions of the System Economic Operation Committee of the National Interconnected System (COES-SINAC), which coordinates operations at minimum cost, so as to ensure the security of electricity supply and enhance the use of energy resources, as well as plan development of the National Interconnected System (SEIN) and administrate the short-term market.

The concession arrangements signed in Peru comply with Supreme Decree No. 059-96-PCM (Public Works Concessions Law), Legislative Decree No. 1012 (Framework Law on Public-Private Partnerships) and Law No. 28832. The overall legal framework enables the State to provide special guarantees to concession holders and sets out the special tariff conditions, as the tariff regime may differ from that set out in the Electricity Concessions Law. Under these conditions, the values for investment and operation and maintenance stipulated in our concession arrangements are adjusted each year or when appropriate (according to the tariff regime) in line with the variation in the Finished Goods Less Food and Energy index (Series ID: WPSSOP3500) published by the Bureau of Labor Statistics of the United States Government.

The "Procedures for Setting Regulated Prices" were approved through OSINERGMIN (Peruvian Supervisory Body for Energy and Mining Investment) Resolution No. 080-2012-OS/CD and amendments thereto. These rules contain information relating to the bodies involved in setting regulated prices, their competences and obligations, the price-setting deadlines, the administrative appeals that may be filed, the terms for filing and resolving such appeals, as well as the body responsible for their resolution.

The rules on "Tariffs and Remuneration for Secondary Transmission Systems (STS) and Complementary Transmission Systems (CTS)" were approved through OSINERGMIN Resolution No. 050-2011-OS/CD and amendments. These rules set forth the criteria and methodology for determining the tolls and remuneration for the STS and/or CTS services.

Lastly, the "Annual Revenue Settlement Procedures for the Electricity Transmission Service" for the "Concession Arrangement Model", "Guaranteed Transmission System (GTS)" and "Complementary Transmission System (CTS)" were approved through OSINERGMIN Resolutions Nos. 335-2004-OS/CD, 200-2010-OS/CD and 004-2015-OS/CD, respectively. These rules provide for annual updates to remuneration, mainly in respect of the differences arising between the amounts stipulated in the concession arrangements (in US Dollars) and the tariff regime in Peru established in local currency (in Sols).



Telecommunications

The telecommunications sector in Spain is regulated at European level by Directive 2014/61/EU on measures to reduce the cost of deploying high-speed electronic communications networks, and within Spain by Telecommunications Law 9/2014, which was subject to reform in May 2014. This ex-ante regulation is centred on the development of competition in the market and ensuring access to networks.

As regards competition, in accordance with the European Commission Recommendation of 9 October 2014, the Spanish National Markets and Competition Commission (hereinafter CNMC) periodically defines the various telecommunications markets and assesses the existence of operators with sufficient market power. These tasks, which are considered in the Telecommunications Law, may lead to the implementation of specific regulations for that market.

To this end, and in order to authorise the acquisition by REINTEL of the rights to use and manage the operation of ADIF's fibre optic cables, the CNMC analysed the dark fibre backbone network lease activity, concluding that the environment is sufficiently competitive and this activity may therefore be conducted on a free competition basis.

The regulation also stipulates that access to infrastructure that may be used to host public communications networks must be guaranteed. In accordance with Directive 2014/61/EU and Law 9/2014, REINTEL is obliged to meet all access requests under fair and reasonable terms and conditions. This obligation is fulfilled in view of the nature of the dark fibre business.

4. SIGNIFICANT ACCOUNTING PRINCIPLES

The accounting principles used in preparing the accompanying consolidated annual accounts have been applied consistently to the reported periods presented and are as follows:

a) Business combinations

The Group has applied IFRS 3 Business Combinations, revised in 2008, to transactions carried out on or after 1 January 2010.

The Group applies the acquisition method for business combinations.

The acquisition date is the date on which the Group obtains control of the acquiree. The consideration transferred in a business combination is calculated as the sum of the acquisition-date fair values of the assets transferred, the liabilities incurred or assumed, the equity instruments issued and any consideration contingent on future events or compliance with certain conditions in exchange for control of the acquiree. The consideration transferred excludes any payment that does not form part of the exchange for the acquiree. Acquisition costs are recognised as an expense when incurred.



For business combinations achieved in stages, the excess of the consideration given, plus the value assigned to non-controlling interests and the fair value of the previously held interest in the acquiree, over the net value of the assets acquired and liabilities assumed, is recognised as goodwill. Any shortfall, after assessing the consideration given, the value assigned to non-controlling interests and to the previously held interest, and after identifying and measuring the net assets acquired, is recognised in profit or loss. The Group recognises the difference between the fair value of the previously held interest in the acquiree and the carrying amount in consolidated profit or loss, in accordance with its classification. The Group also reclassifies amounts deferred in other comprehensive income relating to the previously held interest to consolidated profit or loss or reserves, based on the nature of each item.

b) Property, plant and equipment

Property, plant and equipment primarily comprise technical electricity facilities and are measured at cost of production or acquisition, as appropriate, less accumulated depreciation and impairment. This cost includes the following items, where applicable:

- Borrowing costs directly attributable to property, plant and equipment under construction
 accrued on external financing solely during the construction period. Nevertheless,
 capitalisation of borrowing costs is suspended when active development is interrupted for
 extended periods, unless the delay is necessary in order to bring the asset to a working
 condition.
- Operating costs directly related with property, plant and equipment under construction for projects executed under the supervision and management of Group companies.

The Group companies transfer work in progress to property, plant and equipment in use once these items come into service and provided that the assets are in working condition.

Subsequent to initial recognition of the asset, only those costs incurred which will generate probable future profits and for which the amount may reliably be measured are capitalised. Repair and maintenance costs are recognised in consolidated profit or loss as incurred.

Property, plant and equipment are depreciated by allocating the depreciable amount of the asset on a straight-line basis over its useful life, which is the period during which the companies expect to use the asset.

Property, plant and equipment are depreciated applying the following rates:

| | Annual depreciation rate |
|--|--------------------------|
| Buildings | 2%-10% |
| Technical telecommunication electricity facilities | 5% |
| Technical electricity facilities | 2.5%-8.33% |
| Other installations, machinery, equipment, | |
| furniture and other items | 4%-25% |

The Group periodically assesses the depreciation criteria taking into account the useful life of its assets. There have been no significant changes in the depreciation criteria compared to the prior year.



Property, plant and equipment primarily comprise technical electricity facilities. The majority of undepreciated property, plant and equipment will be depreciated at a rate of 2.5%.

The Group reviews the residual values and useful lives of assets and adjusts them, if necessary, at the end of each reporting period. The Group will perform complementary analyses of these factors in view of the entry into force of the new remuneration regime applicable to electricity transmission assets in Spain (see note 3).

The Group measures and determines impairment to be recognised or reversed in respect of the value of its cash generating units (CGUs) based on the criteria in section h) of this note.

c) Intangible assets

Intangible assets are recognised at acquisition cost, which is periodically reviewed and adjusted in the event of a decline in value. Intangible assets include the following:

• Administrative concessions

The Group operates various assets under service concession contracts awarded by different public entities. Based on the characteristics of the contracts, the Group analyses whether they fall within the scope of IFRIC 12, Service Concession Arrangements.

For concession arrangements subject to IFRIC 12, construction and other services rendered are recognised using the criteria applicable to income and expenses.

The consideration received by the Group is recognised at the fair value of the service rendered, as a financial asset or intangible asset, based on the contract clauses. The Group recognises the consideration received for construction contracts as an intangible asset to the extent that it is entitled to pass on to users the cost of access to or use of the public service, or it has no unconditional contractual right to receive cash or another financial asset.

The contractual obligations assumed by the Group to maintain the infrastructure during the operating period, or to carry out renovation work prior to returning the infrastructure to the transferor upon expiry of the concession arrangement, are recognised using the accounting policy described for provisions, to the extent that such activity does not generate revenue.

Concession arrangements not subject to IFRIC 12 are recognised using general criteria.

Administrative concessions have a finite useful life and the associated cost is recognised as an intangible asset. Details of the useful and residual lives of these concessions are provided in note 5.

• Computer software

Computer software licences are capitalised at cost of acquisition or cost of preparation for use.

Computer software maintenance costs are charged as expenses when incurred. Computer software is amortised on a straight-line basis over a period of three to five years from the date on which each program comes into use.

• <u>Development expenses</u>

Development expenses directly attributable to the design and execution of tests for new or improved computer programs that are identifiable, unique and likely to be controlled by the Group, are recognised as intangible assets when it is probable that the project will be



successful, based on its economic and commercial feasibility, and the associated costs can be estimated reliably. Costs that do not meet these criteria are charged as expenses when incurred. Development expenses are capitalised and amortised, from the date the associated asset comes into service, on a straight-line basis over a period of no more than five years. Computer software maintenance costs are charged as expenses when incurred.

• Intangible assets under development

Administrative concessions at the construction stage are recognised as intangible assets under development and measured in line with the amount to be disbursed until completion of the works, in accordance with IFRIC 12.

d) Investment property

The Group companies measure their investment property at cost of acquisition. The market value of the Group's investment property is disclosed in note 7 to the accompanying consolidated annual accounts.

Investment property is depreciated on a straight-line basis over the estimated useful life, which is the period during which the companies expect to use the assets. Investment property is depreciated over a period of 50 years.

e) Leases

The Group classifies leases on the basis of whether substantially all the risks and rewards incidental to ownership of the leased asset are transferred.

Leases under which the lessor maintains a significant part of the risks and rewards of ownership are classified as operating leases.

Leases under which the significant risks and rewards of ownership of the goods are transferred to the Group are classified as finance leases. Assets recognised as finance leases are presented in the consolidated statement of financial position based on the nature of the leased asset.

f) Financial assets and financial liabilities

Financial instruments are classified on initial recognition as a financial asset, a financial liability or an equity instrument in accordance with the economic substance of the contractual arrangement and the definitions of a financial asset, a financial liability and an equity instrument in IAS 32 "Financial Instruments: Presentation".

The Group recognises financial instruments when it becomes party to the contract or legal transaction, in accordance with the terms set out therein.

Financial instruments are classified into the following categories: financial assets and financial liabilities at fair value through profit or loss, separating those initially designated from those held for trading, loans and receivables, held-to-maturity investments, available-for-sale financial assets and financial liabilities at amortised cost. Financial instruments are classified into different categories based on the nature of the instruments and the Group's intentions on initial recognition.

Financial assets: The Group classifies financial assets, excluding equity-accounted investments, into the following categories:



- <u>Loans and receivables:</u> Loans and receivables are non-derivative financial assets with fixed
 or determinable payments that are not quoted in an active market, other than those
 classified in other financial asset categories.
 - Loans and receivables are initially recognised at fair value, including transaction costs, and are subsequently measured at amortised cost using the effective interest method.
 - Loans and receivables arising from ordinary activities, for which the inflow of cash or cash equivalents is deferred, are measured at the fair value of the consideration, determined by discounting all future receipts using an imputed rate of interest.
 - The Company tests the assets for impairment at each reporting date. The impairment loss is measured as the difference between the asset's carrying amount and the present value of estimated future cash flows discounted at the financial asset's original effective interest rate. The carrying amount of the asset is reduced and the loss is recognised in consolidated profit or loss.
- Available-for-sale financial assets: The Group classifies in this category non-derivative financial instruments that are designated as such or which do not qualify for recognition in the aforementioned categories. These are basically investments that the Company intends to hold for an unspecified period of time which are likely to be disposed of to meet one-off liquidity needs or in response to interest rate fluctuations. They are classified as non-current, unless they are expected to be disposed of in less than one year and such disposal is feasible. These financial assets are initially recognised at fair value plus transaction costs directly attributable to the acquisition. They are subsequently measured at fair value, which is the quoted price at the reporting date in the case of securities quoted in an active market. Any gains or losses arising from changes in the fair value of these assets at the reporting date are recognised directly in equity until the assets are disposed of or impaired, whereupon the accumulated gains and losses are recognised in profit or loss. Impairment, where applicable, is calculated on the basis of discounted expected future cash flows. A significant or prolonged decline in the quotation of listed securities below their cost is also objective evidence of impairment.
 - Dividends from equity investments classified as available-for-sale are recognised in the consolidated income statement when the Company's right to receive payment is established.
- <u>Cash and cash equivalents:</u> Cash and cash equivalents include cash on hand and demand deposits in financial institutions. They also include other short-term, highly liquid investments that are readily convertible to known amounts of cash and which are subject to an insignificant risk of changes in value. An investment normally qualifies as a cash equivalent when it has a maturity of less than three months from the date of acquisition.

Financial liabilities: Financial liabilities, which include loans, payment obligations and similar commitments, are initially recognised at fair value less any transaction costs incurred. Such debt is subsequently measured at amortised cost, using the effective interest method, except in the case of transactions for which hedges have been arranged (see section n).

Financial debt is classified under current liabilities unless the debt falls due more than 12 months after the reporting date, in which case it is classified as non-current.



The Group derecognises all or part of a financial liability when it either discharges the liability by paying the creditor, or is legally released from primary responsibility for the liability either by process of law or by the creditor.

The exchange of debt instruments between the Group and the counterparty or substantial modifications of initially recognised liabilities are accounted for as an extinguishment of the original financial liability and the recognition of a new financial liability, providing the instruments have substantially different terms.

The Group considers the terms to be substantially different if the discounted present value of the cash flows under the new terms, including any fees paid net of any fees received and discounted using the original effective interest rate, is at least 10 per cent different from the discounted present value of the remaining cash flows of the original financial liability.

If the exchange is accounted for as an extinguishment of the financial liability, any costs or fees incurred are recognised as part of the gain or loss on the extinguishment. If the exchange is not accounted for as an extinguishment, any costs or fees incurred adjust the carrying amount of the liability and are amortised over the remaining term of the modified liability.

The difference between the carrying amount of a financial liability, or part of a financial liability, extinguished or transferred to another party and the consideration paid, including any non-cash assets transferred or liabilities assumed, is recognised in profit or loss.

The fair value measurements of financial assets and financial liabilities are classified on the basis of a hierarchy that reflects the relevance of the inputs used in measuring the fair value. The hierarchy comprises three levels:

- Level 1: measurement is based on quoted prices for identical instruments in active markets.
- Level 2: measurement is based on inputs that are observable for the asset or liability.
- Level 3: measurement is based on inputs derived from unobservable market data.

g) Inventories

Inventories of materials and spare parts are measured at cost of acquisition, which is calculated as the lower of weighted average price and net realisable value. The Group companies assess the net realisable value of inventories at the end of each reporting period, recognising impairment in the consolidated income statement when cost exceeds market value or when it is uncertain whether the inventories will be used. When the circumstances that previously caused inventories to be written down no longer exist or when there is clear evidence of an increase in net realisable value because of changed economic circumstances, the previously recognised impairment is reversed and recognised as income.

h) Impairment

The Group companies analyse the recoverability of their assets at each reporting date and whenever events or changes in circumstances indicate that the carrying amount might not be recoverable. Impairment is deemed to exist when the carrying amount of an asset exceeds its recoverable amount. Impairment losses are recognised in the consolidated income statement. An impairment loss is the difference between the carrying amount of an asset and its recoverable amount. The recoverable



amount of the assets is the higher of their fair value less costs of disposal and their value in use. Value in use is calculated on the basis of expected future cash flows. Impairment is calculated for individual assets. Where the recoverable amount of an individual asset cannot be determined, the recoverable amount of the cash-generating unit (CGU) to which that asset belongs is calculated. Any reversals are recognised in the consolidated income statement. Impairment losses on goodwill are not reversed in subsequent years.

i) Share capital, own shares and dividends

The share capital of the Company is represented by ordinary shares. The cost of issuing new shares, net of taxes, is deducted from equity.

Own shares are measured at cost of acquisition and recognised as a reduction in equity in the consolidated statement of financial position. Any gains or losses on the purchase, sale, issue or redemption of own shares are recognised directly in equity.

Interim dividends are recognised as a reduction in equity for the year in which the dividend is declared, based on the consensus of the board of directors. Supplementary dividends are not deducted from equity until approved by the shareholders at their general meeting.

j) Grants

Non-refundable government capital grants awarded by different official bodies to finance the Group's fixed assets are recognised once the corresponding investments have been made.

The Group recognises these grants under non-financial and other capital grants each year during the period in which depreciation is charged on the assets for which the grants were received.

Government assistance provided in the form of income tax deductions and considered as government capital grants is recognised applying the general criteria described in the preceding sections.

k) Non-current revenue received in advance

Non-current revenue received in advance, generally arising from long-term contracts or commitments, is recognised under revenue or other gains, as appropriate, over the term of the contract or commitment.

I) Provisions

- Employee benefits
 - Pension obligations

The Group has defined contribution plans, whereby the benefit receivable by an employee upon retirement – usually based on one or more factors such as age, fund returns, years of service or remuneration – is determined by the contributions made. A defined contribution plan is a pension plan under which the Group pays fixed contributions into a separate entity, and will have no legal or constructive obligation to pay further contributions if the fund does not hold sufficient assets to pay all employee benefits



relating to employee service in the current and prior periods. The contributions are recognised under employee benefits when accrued.

• Other long-term employee benefits

Other long-term employee benefits include defined benefit plans for benefits other than pensions (such as medical insurance) for certain serving and retired personnel of the Group. The expected costs of these benefits are recognised under provisions over the working life of the employees. These obligations are measured each year by independent qualified actuaries. Changes in actuarial assumptions are recognised, net of taxes, in reserves under equity in the year in which they arise, while the past service cost is recorded in the income statement.

This item also includes deferred remuneration schemes and the Structural Management Plan, which are measured each year. In 2015 the Company's Appointments and Remuneration Committee approved the implementation of a Structural Management Plan (hereinafter the "Plan") for certain members of the management team, with the aim of processing, in an orderly and efficient manner, the replacement and administration of the management positions covered in the Plan. Upon reaching the age of 62 whilst employed at the Group, the executives included in the Plan will be entitled to receive an amount equal to a maximum of 3.5 times their annual salary, depending on their category and annual fixed and variable remuneration at the date of leaving the Group. Participation in the Plan is subject to meeting certain conditions, and the Plan may be modified or withdrawn by the Group under certain circumstances, including a prolonged decline in the Group's results (see note 12).

Other provisions

The Group makes provision for present obligations (legal or constructive) arising as a result of a past event whenever it is probable that an outflow of resources will be required to settle that obligation and a reliable estimate can be made of the amount of the obligation. Provision is made when the liability or obligation is recognised.

Provisions are measured at the present value of the estimated expenditure required to settle the obligation using a pre-tax risk-free discount rate that reflects assessments of the time value of money. The increase in the provision due to the passage of time is recognised as an interest expense in the income statement.

m) Transactions in currency other than the Euro

Transactions in currency other than the Euro are translated by applying the exchange rate in force at the transaction date. Exchange gains and losses arising during the year due to balances being translated at the exchange rate at the transaction date rather than the exchange rate prevailing on the date of collection or payment are recognised as income or expenses in the consolidated income statement.

Fixed income securities and balances receivable and payable in currencies other than the Euro at 31 December each year are translated at the closing exchange rate. Any exchange differences arising are recognised under exchange gains/losses in consolidated profit or loss.

Transactions conducted in foreign currencies for which the Group has chosen to mitigate currency risk by arranging financial derivatives or other hedging instruments are recorded using the criteria for derivative financial instruments and hedging transactions.



n) Derivative financial instruments and hedging transactions

Derivative financial instruments are initially recognised in the consolidated statement of financial position at their fair value on the date the arrangement is executed (acquisition cost) and this fair value is subsequently adjusted as necessary. The criterion used to recognise the resulting gain or loss depends on whether the derivative is designated as a hedging instrument and, if so, the nature of the hedged item.

The total fair value of the derivative financial instruments is recognised under non-current assets or liabilities if the residual maturity of the hedged item is more than 12 months, and under current assets or liabilities if the residual maturity is less than 12 months.

IFRS 13 defines fair value as the price that would be received to sell an asset or paid to transfer a liability in an orderly transaction between market participants at the measurement date, whether that price is directly observable or estimated using another valuation technique.

At the inception of the hedge the Group formally designates and documents the hedging relationships and the objective and strategy for undertaking the hedges. Hedge accounting is only applicable when the hedge is expected to be highly effective at the inception of the hedge and in subsequent years in achieving offsetting changes in fair value or cash flows attributable to the hedged risk, throughout the period for which the hedge was designated (prospective analysis), and the actual effectiveness is within a range of 80%-125% (retrospective analysis) and can be reliably measured.

When a hedging instrument expires or is sold, or when it no longer qualifies for hedge accounting, any cumulative gain or loss recorded in equity at that time remains in equity and is reclassified to the consolidated income statement in the same period or periods during which the cash flows of the hedged item affect profit or loss. When the forecast transaction is no longer expected to occur, any cumulative gain or loss recognised in equity is immediately reclassified to the consolidated income statement.

The market value of the different derivative financial instruments is calculated as follows:

- The fair market value of derivative financial instruments quoted on an organised market is their quoted value at the reporting date.
- The Company calculates the fair value of derivative financial instruments that are not traded on organised markets using valuation techniques, including recent arm's length transactions between knowledgeable, willing parties, reference to other instruments that are substantially the same, discounted cash flow analyses using the market interest rates and exchange rates in force at the reporting date, and option pricing models enhanced to reflect the particular circumstances of the issuer.

The Group recognises the portion of the gain or loss on the measurement at fair value of a hedging instrument that is determined to be an effective hedge in other comprehensive income. The ineffective portion and the specific component of the gain or loss or cash flows on the hedging instrument, excluding the measurement of the hedge effectiveness, are recognised with a debit or credit to finance costs or finance income.

The separate component of other comprehensive income associated with the hedged item is adjusted to the lesser of the cumulative gain or loss on the hedging instrument from inception of the hedge and the cumulative change in fair value or present value of the expected future cash flows on the hedged item from inception of the hedge. However, if the Group expects that all or a portion of a loss recognised in other comprehensive income will not be recovered in one or more future periods, it reclassifies into finance income or finance costs the amount that is not expected to be recovered.



Details of the fair value of the hedging derivatives used are disclosed in note 16. Details of changes in equity are provided in note 10.

o) Trade payables

Trade payables are initially recognised at fair value and subsequently measured at amortised cost using the effective interest method. Trade payables falling due in less than one year that have no contractual interest rate and are expected to be settled in the short term are measured at their nominal amount.

p) Income and expenses

Revenue is measured at the fair value of the consideration received or receivable. Income and expenses are recognised on an accruals basis, irrespective of payments and receipts. The majority of the Group's revenues are regulated revenues from transmission and operation activities in Spain. Details of the implementing legislation governing the calculation of these revenues are provided in note 3 to the accompanying annual accounts.

Revenue and expenses from construction contracts are recognised using the percentage of completion method, whereby revenue is recognised based on the percentage of the contract work completed at the end of the accounting period.

Interest income is recognised using the effective interest method.

Dividends are recognised when the right to receive payment is established.

q) Taxation

The income tax expense or tax income for the year comprises current tax and deferred tax. Current and deferred taxes are recognised as income or an expense and included in profit or loss for the year, except to the extent that the tax arises from a transaction or event that is recognised in the same year, directly in equity, or from a business combination.

Current tax is the estimated tax payable for the year using the enacted tax rates applicable to the current year and to any adjustment to tax payable in respect of previous years.

Tax credits and deductions arising from economic events occurring in the year are deducted from the income tax expense, unless there are doubts as to whether they can be realised.

Deferred taxes and the income tax expense are calculated and recognised using the liability method, based on temporary differences arising between the balances recognised in the financial information and those used for tax purposes. This method entails calculating deferred tax assets and liabilities on the basis of the differences between the carrying amount of the assets and liabilities and their tax base, applying the tax rates that are objectively expected to apply to the years when the assets are realised and the liabilities settled.

Deferred tax assets are recognised provided that it is probable that sufficient taxable profits will be available against which the deductible temporary differences can be utilised.

Deferred tax assets and liabilities are recognised in respect of the temporary differences that arise from investments in subsidiaries and associates, except where the Group is able to control the timing of the reversal of the temporary differences and it is probable that they will reverse in the foreseeable future.



The Red Eléctrica Group, comprising Red Eléctrica Corporación, S.A., Red Eléctrica de España, S.A.U., Red Eléctrica Financiaciones, S.A.U., Red Eléctrica Internacional, S.A.U., Red Eléctrica de Infraestructuras de Telecomunicación, S.A.U. and Red Eléctrica de Infraestructuras en Canarias, S.A.U., files consolidated tax returns in Spain.

In addition to the factors to be considered for individual taxation, set out previously, the following factors are taken into account when determining the accrued income tax expense for the companies forming the consolidated tax group:

- Temporary and permanent differences arising from the elimination of profits and losses on transactions between Group companies, derived from the process of determining consolidated taxable income.
- Deductions and credits corresponding to each company forming the consolidated tax group. For these purposes, deductions and credits are allocated to the company that carried out the activity or generated the profit necessary to obtain the right to the deduction or tax credit.
- Temporary differences arising from the elimination of profits and losses on transactions between tax group companies are recognised by the company that generates the profit or loss, using the applicable tax rate.
- The Parent of the Group records the total consolidated income tax payable (recoverable) with a debit (credit) to receivables from (payables to) Group companies and associates.
- The amount of the debt (credit) relating to the subsidiaries is recognised with a credit (debit) to payables to (receivables from) Group companies and associates.

r) Earnings per share

Basic earnings per share are calculated by dividing the net profit for the year attributable to the Parent by the weighted average number of ordinary shares outstanding during the year, excluding own shares.

According to the consolidated annual accounts of the Red Eléctrica Group at 31 December 2015 and 2014, basic earnings per share are the same as diluted earnings per share, as no transactions that could have resulted in a change in those figures were conducted during those years.

s) Insurance

The Red Eléctrica Group companies have taken out various insurance policies to cover the risks to which the companies are exposed through their activities. These risks mainly comprise damage that could be caused to the Group companies' facilities and possible claims that might be lodged by third parties due to the companies' activities. Insurance premium expenses and income are recognised in the consolidated income statement on an accruals basis. Payouts from insurance companies in respect of claims are recognised in the consolidated income statement applying the matching of income and expenses principle.



t) Environmental issues

Costs derived from business activities intended to protect and improve the environment are charged as expenses in the year in which they are incurred. Property, plant and equipment acquired to minimise environmental impact and to protect and improve the environment are recognised as an increase in property, plant and equipment.

u) Non-current assets held for sale

Non-current assets are classified as held for sale when the carrying amount will be recovered principally through a sale transaction, provided that the sale is considered highly probable. These assets are recognised at the lower of the carrying amount and the fair value less costs to sell, provided that their carrying amount will be recovered principally through a sale transaction rather than through continuing use.

v) Share-based payments

The Group has implemented share purchase schemes whereby employees can opt to receive part of their annual remuneration in the form of shares in the Company. This remuneration is measured based on the closing quotation of these Company shares at the delivery date. The costs incurred on such schemes are recognised under personnel expenses in the consolidated income statement. All shares delivered as payment are taken from the own shares held by the Parent.

w) Contingent assets and liabilities

Contingent assets are not recognised in financial statements since this may result in the recognition of income that may never be realised. Contingent assets are assessed continually to ensure that developments are appropriately reflected in the financial statements. If it has become virtually certain that an inflow of economic benefits will arise, the asset and the related income are recognised in the financial statements of the period in which the change occurs.

Contingent liabilities are not recognised in financial statements. Contingent liabilities are assessed continually and if it becomes probable that an outflow of future economic benefits will be required for an item previously dealt with as a contingent liability, a provision is recognised in the financial statements of the period in which the change in probability occurs.

5. INTANGIBLE ASSETS

Movement in intangible assets and details of accumulated amortisation during 2015 and 2014 are as follows:



RED ELÉCTRICA GROUP Movement in intangible assets 2015 and 2014 (Expressed in thousands of Euros)

| | 31 December | | Exchange rate | 31 December | | Exchange rate | 31 December |
|---|----------------|------------------|---------------|----------------|-----------|---------------|----------------|
| | 2013 | <u>Additions</u> | fluctuations | <u>2014</u> | Additions | fluctuations | 2015 |
| Cost Administrative concessions | 44,456 | 12 | 6,040 | 112,903 | 418 | 13,006 | 126,327 |
| Development expenses | | | | | | | |
| and computer software | 17,647 | 7 | 1 | 17,655 | 12 | 1 | 17,668 |
| Intangible assets under development | 40,824 | 16,023 | 5,548 | - | 3,133 | - | 3,133 |
| Total cost | 102,927 | 16,042 | 11,589 | 130,558 | 3,563 | 13,007 | 147,128 |
| Accumulated amortisation Administrative concessions | (615) | (3,948) | (421) | (4,984) | (5,679) | (651) | (11,314) |
| Development expenses | (15 (21) | (002) | (2) | (16 505) | (025) | (2) | (17.242) |
| and computer software | (15,621) | (882) | (2) | (16,505) | (835) | (3) | (17,343) |
| Total accumulated amortisation | (16,236) | (4,830) | (423) | (21,489) | (6,514) | (654) | (28,657) |
| Carrying amount | 86.691 | 11,212 | 11,166 | 109.069 | (2,951) | 12.353 | 118,471 |
| Carrying amount | ====== | ===== | ===== | ====== | (2,931) | ===== | ====== |

Operating expenses of Euros 2,915 thousand incurred directly in connection with intangible assets were capitalised in 2015 (Euros 1,754 thousand in 2014).

During 2015, the companies did not capitalise any borrowing costs as an increase in intangible assets (Euros 975 thousand in 2014).

At 31 December 2015 the Company has fully amortised intangible assets amounting to Euros 18,485 thousand (Euros 18,105 thousand at 31 December 2014).

Administrative concessions reflect the technical energy facilities constructed and operated by the Group under concession in Peru.

Intangible assets under development in 2015 consist entirely of the work carried out by TESUR2 for the construction of the concession facilities formed by the Azángaro-Juliaca-Puno transmission line and related substations. After their entry into service, in 2014 TESUR transferred the Tintaya-Socabaya transmission line and related substations to administrative concessions.

Details of service concession contracts awarded by different public entities and under operation and/or construction at 31 December 2015 are as follows:



| (In thousands of Euros) | REDESUR | TESUR | TESUR 2 |
|--|----------------------------|----------------------------|---|
| Grantor | Peruvian State | Peruvian State | Peruvian State |
| Activity | Electricity transmission | Electricity transmission | Electricity transmission |
| Country | Peru | Peru | Peru |
| Concession period from start-up of commercial operations | 30 years | 30 years | 30 years |
| Remaining useful life | 16 years | 29 years | 27 months construction + 30 years operation |
| Tariff review frequency | Annual | Annual | Annual |
| Carrying amount at 31/12/2015 | 48,694 | 66,319 | 3,133 |
| Carrying amount at 31/12/14 | 46,735 | 61,184 | - |
| Revenue in 2015 | 13,978 | 5,877 | 445 |
| Profit/(loss) for 2015 | 3,382 | (1,012) | 68 |
| Renewal options | Not stipulated in contract | Not stipulated in contract | Not stipulated in contract |

On 16 December 2015 REI was awarded a tender in Peru for the construction, operation and maintenance of the 129 km, 220 kV Montalvo-Los Héroes transmission line and the extension of the Montalvo and Los Héroes substations, under a 30-year concession. Construction is expected to take 33 months, with the required investment forecast at approximately US Dollars 40 million.

6. PROPERTY, PLANT AND EQUIPMENT

Movement in property, plant and equipment and details of accumulated depreciation and impairment during 2015 and 2014 are as follows:



| Cost | 31 December <u>2013</u> | Additions | Exchange rate fluctuations | Disposals, reductions and write-downs | <u>Transfers</u> | 31 December <u>2014</u> | <u>Additions</u> | Exchange rate <u>fluctuations</u> | Disposals, reductions and write-downs | <u>Transfers</u> | 31 December <u>2015</u> |
|--|---------------------------------|-----------|----------------------------------|---------------------------------------|------------------|-------------------------------|------------------|---|---------------------------------------|------------------|---------------------------------|
| | co co2 | 4.553 | 40 | | | 74.207 | 04 | 26 | | 4.706 | 76.420 |
| Land and buildings | 69,602 | 4,557 | 48 | - | - | 74,207 | 91 | 36 | - | 1,786 | 76,120 |
| Technical telecommunications facilities | - | 431,088 | - | - | - | 431,088 | 326 | - | - | 2,587 | 434,001 |
| Technical electricity facilities | 11,673,335 | 510 | - | - | 749,488 | 12,423,333 | - | - | (4) | 374,529 | 12,797,858 |
| Other installations, machinery, | | | | | | | | | | | |
| equipment, furniture and other items Technical electricity facilities | 160,184 | 824 | 215 | (290) | 6,672 | 167,605 | 156 | 65 | (54) | 23,166 | 190,938 |
| under construction | 957,398 | 471,255 | - | - | (726,604) | 702,049 | 397,101 | - | - | (359,260) | 739,890 |
| Advances and under construction | 18,089 | 33,294 | 9 | | (29,556) | 21,836 | 46,581 | 6 | _ | (42,808) | 25,615 |
| under construction | 18,089 | 33,294 | | | (29,550) | 21,830 | 40,581 | | | (42,808) | 25,015 |
| Total cost | 12,878,608 | 941,528 | 272 | (290) | - | 13,820,118 | 444,255 | 107 | (58) | - | 14,264,422 |
| Accumulated depreciation | | | | | | | | | | | |
| Buildings | (17,764) | (1,195) | (11) | - | - | (18,970) | (1,293) | (2) | - | - | (20,265) |
| Technical telecommunications facilities | - | (2,392) | - | - | - | (2,392) | (21,561) | - | - | - | (23,953) |
| Technical electricity facilities Other installations, machinery, | (4,239,130) | (420,701) | (1) | - | - | (4,659,832) | (449,272) | - | - | - | (5,109,104) |
| equipment, furniture and other items | (120,454) | (11,537) | (112) | | - | (132,037) | (10,849) | (17) | 26 | - | (142,877) |
| Total accumulated depreciation | (4,377,348) | (435,825) | (124) | 66 | - | (4,813,231) | (482,975) | (19) | 26 | - | (5,296,199) |
| Impairment | (74,478) | (9,147) | - | - | - | (83,625) | - | - | - | - | (83,625) |
| Carrying amount | ======= 8,426,782 ======= | 496,556 | 148 | ======= (224) | - | 8,923,262 | (38,720) | ====== 88 ======= | (32) | - | ======= 8,884,598 ======= |



At 31 December 2015 the Company has fully depreciated property, plant and equipment amounting to Euros 1,399,721 thousand, of which Euros 1,282,531 thousand comprise technical electricity facilities (Euros 1,358,556 thousand in 2014, of which Euros 1,253,815 thousand consisted of technical electricity facilities).

The main additions to technical electricity facilities in 2015 and 2014 are investments in electricity transmission facilities in Spain.

Technical telecommunication facilities essentially consist of the concession of the rights to use and manage the operation of the fibre optic cable network and other related items, pursuant to the 20-year agreement entered into with ADIF in November 2014. The agreement has been classified as a finance lease, given that substantially all the risks and rewards incidental to ownership of the assets were transferred.

In 2015 disposals of property, plant and equipment amounted to Euros 58 thousand (Euros 290 thousand in 2014).

During 2015, the companies capitalised construction-related borrowing costs of Euros 13,475 thousand as an increase in property, plant and equipment (Euros 20,871 thousand in 2014). The weighted average rate used to capitalise borrowing costs was 2.57% in 2015 (2.80% in 2014).

Operating expenses of Euros 17,804 thousand incurred directly in connection with property, plant and equipment under construction were capitalised in 2015 (Euros 15,956 thousand in 2014).

Details of capital grants and other non-current revenue received in advance in relation to property, plant and equipment are provided in note 11.

At 31 December 2015 and 2014 impairment losses essentially comprise adjustments to the carrying amount of facilities for which there are doubts as to whether they will generate sufficient future income. This item also includes impairment of certain transmission facilities due to the uncertainty that has arisen in respect of the remuneration of these facilities, in view of doubts regarding the generation of the associated income. Following an analysis of the uncertainties surrounding the generation of future revenues, no movement was recorded in impairment of property, plant and equipment in 2015 (charge of Euros 9,147 thousand in 2014).

The Group has taken out insurance policies to cover the risk of damage to its property, plant and equipment. The cover provided by these policies is considered sufficient.

7. INVESTMENT PROPERTY

Movement in the Group's investment property in 2015 and 2014 is as follows:



| | 31 December <u>2013</u> | <u>Additions</u> | 31 December <u>2014</u> | <u>Additions</u> | 31 December <u>2015</u> |
|--------------------------------|-------------------------------|------------------|-------------------------------|------------------|-------------------------------|
| Cost | | | | | |
| Investment property | 2,910 | - | 2,910 | - | 2,910 |
| Total cost | 2,910 | - | 2,910 | - | 2,910 |
| Accumulated depreciation | | | | | |
| Investment property | (349) | (44) | (393) | (44) | (437) |
| Total accumulated depreciation | (349) | (44) | (393) | (44) | (437) |
| | ====== | ====== | ====== | ====== | ====== |
| Carrying amount | 2,561 | (44) | 2,517 | (44) | 2,473 |
| | ====== | ====== | ====== | ====== | ====== |

Investment property has a market value of approximately Euros 3 million in 2015 and 2014 and does not generate or incur significant operating income or expenses.

8. INVENTORIES

Details of inventories at 31 December 2015 and 2014 are as follows:

| | Thousands of Euros | | |
|-------------|--------------------|-------------|--|
| | 2015 | <u>2014</u> | |
| | | | |
| | 60.400 | 67.047 | |
| Inventories | 63,122 | 67,047 | |
| Impairment | (21,367) | (20,602) | |
| Піраппенс | (21,307) | (20,002) | |
| | | | |
| | 41,755 | 46,445 | |
| | ===== | ===== | |

Inventories mainly reflect the spare parts related to the technical electricity facilities.

The Group companies regularly test inventories for impairment based on the following assumptions:

- Impairment of old inventories, using inventory turnover ratios.
- Impairment for excess inventories, on the basis of estimated use in future years.

As a result, the Group recorded impairment losses of Euros 765 thousand in the consolidated income statement for 2015 (Euros 2,573 thousand in 2014).



9. TRADE AND OTHER RECEIVABLES

Details of trade and other receivables at 31 December 2015 and 2014 are as follows:

| | Thousand | s of Euros |
|--------------------|-------------|------------|
| | <u>2015</u> | 2014 |
| | | |
| Trade receivables | 14,023 | 28,400 |
| Other receivables | 993,784 | 1,003,501 |
| Current tax assets | 2,458 | 40,789 |
| | | |
| | 1,010,265 | 1,072,690 |
| | ======= | ======= |

At 31 December 2015 and 2014 other receivables mostly comprise amounts pending invoicing and/or collection for regulated transmission and system operation activities. Under the settlement system set up by the Spanish regulator, some of these receivables are settled in the following year. This item also includes the revenue receivable under legislation applicable to transmission activities in Spain, which stipulates that facilities entering into service in year "n" are to be remunerated from year "n+2" onwards. The balance of these two items totalled Euros 723,956 thousand at 31 December 2015 (Euros 837,415 thousand in 2014).

Other receivables at 31 December 2015 and 2014 reflect the trend in settlements made by the regulator in 2015 and 2014 for regulated activities in Spain as a result of changes in collections and payments, and the application since 2014 of the new financing mechanism for temporary imbalances between system revenues and costs pursuant to Spanish Electricity Industry Law 24/2013 of 26 December 2013. This new mechanism determines that agents subject to the settlement system must finance, in proportion to the weight of their remuneration compared to other system costs, the temporary imbalances between system revenue and costs that are recorded in the monthly settlements on account for the yearly close.

Current tax assets declined due to the settlement in 2015 of the balances recognised in 2014. These balances included Euros 28,351 thousand in respect of recoverable income tax for 2013, based on the return filed by the Company in 2014 as the head of the tax group, and a recoverable amount of Euros 11,640 thousand, based on the tax return for 2012 filed by the Company in 2014 as the head of the tax group.

There are no significant differences between the fair value and the carrying amount at 31 December 2015 and 2014.



10. EQUITY

Capital risk management

The Group's management of its companies' capital is aimed at safeguarding their capacity to continue operating as a going concern, so as to provide shareholder remuneration while maintaining an optimum capital structure to reduce the cost of capital.

To maintain and adjust the capital structure, the Group can adjust the amount of dividends payable to shareholders, reimburse capital or issue shares.

The Group controls its capital structure on a gearing ratio basis, in line with sector practice. This ratio is calculated as net financial debt divided by the sum of the Group's equity and net financial debt. Net financial debt is calculated as follows:

| | Thousands of Euros | |
|------------------------------|--------------------|-----------|
| | 2015 | 2014 |
| | | |
| Non-current payables | 4,770,841 | 4,955,001 |
| Current payables | 562,658 | 752,881 |
| Foreign currency derivatives | (40,765) | 34 |
| Cash and cash equivalents | (386,861) | (299,368) |
| | | |
| Net financial debt | 4,905,873 | 5,408,548 |
| | | |
| Equity | 2,760,613 | 2,552,452 |
| | | |
| Gearing ratio | 64.0% | 67.9% |
| | ====== | ====== |

At 31 December 2015, the financial covenants stipulated in the contracts have been met.

On 13 October 2015 the rating agency Standard & Poor's upgraded Red Eléctrica from BBB+ to A-. This decision is due to the improved rating for Spain. Following this announcement, the Company and its subsidiary Red Eléctrica de España, S.A.U. have long-term ratings of A- and short-term ratings of A-2, with a neutral outlook.

On 1 April 2015 the rating agency Fitch Ratings confirmed the Company's long-term rating of A-, with a positive outlook. Following this announcement, the Company and Red Eléctrica de España, S.A.U. maintain long-term ratings of A- and short-term ratings of F2, with a positive outlook.

Equity attributable to the Parent

• Capital and reserves

Share capital

At 31 December 2015 and 2014 the share capital of the Parent is represented by 135,270,000 bearer shares with a par value of Euros 2 each, subscribed and fully paid, and



carrying the same voting and profit-sharing rights. The Parent's shares are quoted on the four Spanish stock exchanges.

The Company is subject to the shareholder limitations stipulated in the twenty-third additional provision of Law 54/1997 of 27 November 1997 and article 30 of the Electricity Industry Law 24/2013 of 26 December 2013. Pursuant to this legislation, any individual or entity may hold investments in the Company, provided that the sum of their direct or indirect interests in its share capital does not exceed 5% and their voting rights do not surpass 3%. These shares may not be syndicated for any purpose. Voting rights at the Parent are limited to 1% in the case of entities that carry out activities in the electricity sector, and individuals and entities that hold direct or indirect interests exceeding 5% of the share capital of such companies, without prejudice to the limitations for generators and suppliers set forth in article 30 of the Electricity Industry Law 24/2013 of 26 December 2013. The shareholder limitations with regard to the Parent's share capital are not applicable to Sociedad Estatal de Participaciones Industriales (SEPI), which in any event will continue to hold an interest of no less than 10%. At 31 December 2015 and 2014 SEPI holds a 20% interest in the Company's share capital.

Reserves

This item includes:

Legal reserve

Spanish companies are obliged to transfer 10% of the profits for the year to a legal reserve until such reserve reaches an amount equal to 20% of the share capital. This reserve is not distributable to shareholders and may only be used to offset losses if no other reserves are available. Under certain circumstances, it may also be used to increase share capital. At 31 December 2015 and 2014 the legal reserve amounts to 20% of share capital (Euros 54,199 thousand).

Other reserves

Other reserves include voluntary reserves of the Parent, reserves in consolidated companies and first-time application reserves. These reserves totalled Euros 1,703,495 thousand at 31 December 2015 (Euros 1,405,107 thousand in 2014).

In addition, this item includes statutory reserves amounting to Euros 293,656 thousand (Euros 264,546 thousand in 2014), particularly the following:

The property, plant and equipment revaluation reserve amounting to Euros 247,022 thousand created by the Parent in 1996 (this reserve may be used, free of taxation, to offset accounting losses and increase share capital or, ten years after its creation, it may be transferred to freely distributable reserves, in accordance with Royal Decree-Law 2607/1996).

As provided for by article 25 of Law 27/2014 of 27 November 2014, the tax group headed by the Company has created a capitalisation reserve of Euros 29,110 thousand, which is held by REE, as permitted by article 62.1 d) of the aforementioned Law. This reserve will be restricted for a period of five years. Each tax group company has adjusted income tax for the year in connection with this reserve (see note 19).



Own shares

At 31 December 2015 the Parent held 437,187 own shares representing 0.32% of its share capital, with a total par value of Euros 874 thousand and an average acquisition price of Euros 75.66 per share (at 31 December 2014 the Parent held 147,203 own shares representing 0.11% of its share capital, with a total par value of Euros 294 thousand and an average acquisition price of Euros 70.59 per share).

These shares have been recognised as a reduction in equity for an amount of Euros 33,076 thousand at 31 December 2015 (Euros 10,390 thousand in 2014).

The Parent has complied with the requirements of article 509 of the Spanish Companies Act, which provides that the par value of acquired shares listed on official secondary markets, together with those already held by the Parent and its subsidiaries, must not exceed 10% of the share capital. The Group subsidiaries do not hold own shares or shares in the Parent.

Profit for the year attributable to the Parent

Profit for 2015 totals Euros 606,013 thousand (Euros 717,821 thousand at 31 December 2014).

Interim dividends and proposed distribution of dividends by the Parent

The interim dividend authorised by the board of directors in 2015 has been recognised as a Euros 120,082 thousand reduction in consolidated equity at 31 December 2015 (Euros 112,463 thousand at 31 December 2014) (see note 15).

On 22 December 2015 the Parent's board of directors agreed to pay an interim dividend of Euros 0.8906 (gross) per share with a charge to 2015 profit, payable on 4 January 2016 (interim dividend of Euros 0.8323 (gross) per share with a charge to 2014 profit).

Details of the dividends paid during 2015 and 2014 are as follows:

| | | 2015 | | | 2014 | |
|-----------------------------|------------------|--------------------|-----------------------------|-------------------|--------------------|-----------------------------|
| | % of par value | Euros per share | Amount (thousands of Euros) | % of par value | Euros per share | Amount (thousands of Euros) |
| Ordinary shares | 150.00% | 3.0000 | 404,825 | 127.11% | 2.5422 | 343,782 |
| Total dividends paid | 150.00% | 3.0000 | 404,825 | 127.11% | 2.5422 | 343,782 |
| | ===== | ===== | ==== | ==== | ==== | ==== |
| Dividends charged to profit | 150.00% ===== | 3.0000 | 404,825 ===== | 127.11% | 2.5422 ===== | 343,782 ===== |

The Parent's board of directors also proposed to the shareholders at their general meeting the distribution of a supplementary dividend of Euros 2.3194 per share, which would result in a total dividend for 2015 of Euros 3.2100 per share (Euros 3 per share in 2014).



• Valuation adjustments

Available-for-sale financial assets

At 31 December 2015 and 2014 this item reflects valuation adjustments to available-for-sale financial assets due to fluctuations in the share price of the Group's 5% investment in the listed company Redes Energéticas Nacionais (hereinafter REN), the benchmark index for which is the PSI 20. At 31 December 2015 this item totals Euros 15,480 thousand (Euros 7,950 thousand in 2014).

Hedging transactions

This line item reflects changes in the value of derivative financial instruments.

At 31 December 2015 this item totals Euros -48,613 thousand (Euros -69,273 thousand in 2014).

Translation differences and other

This line item mainly comprises the exchange gains and losses arising from translation of the financial statements of foreign businesses, specifically the Peruvian companies TESUR, TESUR2, REA and REDESUR and the Chilean company RECH. At 31 December 2015 they amount to Euros 3,651 thousand (Euros 1,429 thousand in 2014). This increase is primarily due to the performance of the US Dollar against the Euro.

Non-controlling interests

Non-controlling interests under equity in the accompanying consolidated statement of financial position reflect the non-controlling interests in REDESUR at 31 December 2015 and in TESUR and REDESUR at 31 December 2014 (see Appendix I). In 2015 they amount to Euros 15,350 thousand (Euros 22,986 thousand in 2014). Details of movements during 2015 are as follows:

| | <u>31</u> | | <u>Net</u> | | <u>31</u> | |
|---------------------------|-------------|----------------|--------------------|------------------|------------------|-------------|
| | December | Profit for the | <u>translation</u> | <u>Dividends</u> | Other changes in | December |
| | <u>2014</u> | <u>year</u> | differences | distributed | <u>equity</u> | <u>2015</u> |
| Non-controlling interests | 22,986 | 747 | 1,820 | (853) | (9,350) | 15,350 |

Other changes in equity primarily reflect the acquisition by REDESUR of the 45% non-controlling interest in TESUR.

11. GRANTS AND OTHER

Movement in grants and other in 2015 and 2014 is as follows:



RED ELÉCTRICA GROUP Details of movement in grants and other non-current revenue received in advance 2015 and 2014 (Expressed in thousands of Euros)

| | 31 December <u>2013</u> | Additions | <u>Disposals</u> | <u>Applications</u> | 31 December <u>2014</u> | Additions | <u>Disposals</u> | <u>Applications</u> | 31 December <u>2015</u> |
|---|-------------------------------|-----------------|------------------|---------------------|-------------------------------|-----------|------------------|---------------------|-------------------------------|
| Capital grants | 139,103 | 3,456 | - | (4,595) | 137,964 | 64,456 | - | (7,488) | 194,932 |
| Other grants | - | 53,985 | - | (5,143) | 48,842 | 11,031 | - | (2,863) | 57,010 |
| Other non-current revenue received in advance | 279,194 ===== | 25,498 ===== | - | (9,056) ===== | 295,636 ===== | 10,753 | - | (9,733) ====== | 296,656 ===== |
| | 418,297 | 82,939 | - | (18,794) | 482,442 | 86,240 | - | (20,084) | 548,598 |
| | ====== | ====== | ===== | ====== | ====== | ====== | ===== | ====== | ====== |

Capital grants include the amounts received by REE from official bodies for the construction of electricity facilities, while other non-current revenue received in advance reflects amounts received under agreements with third parties. Applications reflect the amounts taken to profit or loss on the basis of the useful life of the corresponding facilities and recognised under non-financial and other capital grants in the consolidated income statement.

Other grants mainly comprise income tax deductions for investments in the Canary Islands, which by their nature are similar to capital grants (see note 2 c). Applications reflect the amounts taken to profit or loss on the basis of the useful life of the assets linked to the deductions, recognised under non-financial and other capital grants in the consolidated income statement.

In 2010, the Company was awarded a grant by the European Commission for its involvement in an electricity interconnection project between Spain and France under joint development with Réseau de Transport d'Électricité (RTE), through Interconexión Eléctrica Francia-España, S.A.S (INELFE). The grant was awarded for a maximum amount of Euros 112.5 million, of which Euros 59,297 thousand were received in 2015 and recognised under additions in 2015. Following this collection, the full amount awarded has been received.

12. NON-CURRENT PROVISIONS

Movement in 2015 and 2014 is as follows:

RED ELÉCTRICA GROUP Movement in provisions 2015 and 2014 (Expressed in thousands of Euros)

| | 31 December <u>2013</u> | <u>Additions</u> | <u>Applications</u> | <u>Reversals</u> | Actuarial gains and losses | 31 December <u>2014</u> | Additions | <u>Applications</u> | <u>Reversals</u> | Actuarial gains and losses | 31 December <u>2015</u> |
|----------------------------------|-------------------------------|------------------|---------------------|------------------|----------------------------|-------------------------------|-----------|---------------------|------------------|----------------------------------|-------------------------------|
| Provisions for employee benefits | 51,702 | 6,518 | (6,925) | (577) | 17,049 | 67,767 | 6,310 | (940) | - | (16,242) | 56,895 |
| Other provisions | 32,449 | 6,366 | - | (1,060) | - | 37,755 | 1,125 | (11,244) | (3) | = | 27,633 |
| | ====== | ====== | ====== | ====== | ====== | ====== | ====== | ====== | ====== | ====== | ====== |
| | 84,151 | 12,884 | (6,925) | (1,637) | 17,049 | 105,522 | 7,435 | (12,184) | (3) | (16,242) | 84,528 |
| | | | | | | | | | | ====== | |

Provisions for employee benefits comprise defined benefit plans, which essentially include the future commitments – specifically medical insurance – undertaken by the Group vis-à-vis its personnel from the date of their retirement, calculated using actuarial studies carried out by an independent expert.



In 2015 and 2014 additions derive mainly from the annual accrual of these commitments, as well as changes in the actuarial assumptions used. These additions have been recognised as personnel expenses or finance costs, depending on their nature, and under reserves when they derive from changes in the actuarial assumptions (mainly in the case of obligations related to medical insurance) or in profit or loss (in the case of past service obligations). The personnel expenses and finance costs recognised in this connection in the consolidated income statement for 2015 amount to Euros 1,380 thousand and Euros 1,461 thousand, respectively (Euros 1,983 thousand and Euros 901 thousand, respectively, in 2014), whilst the reserves recognised in 2015 totalled Euros -16,242 thousand, net of tax (Euros 17,049 thousand in 2014).

The assumptions made with regard to 2015 and 2014 were as follows:

| | <u>2015</u> | <u>2014</u> | | |
|-----------------|----------------------------|----------------------------|--|--|
| | Actuarial assumptions | Actuarial assumptions | | |
| Discount rate | 2.33% | 2.06% | | |
| Cost increase | 3.0% | 4.0% | | |
| Mortality table | PERM/F 2000 new production | PERM/F 2000 new production | | |

Details of the effect of an increase/decrease of one percentage point in the cost of medical insurance are as follows:

| | 20 | 15 | 2014 | |
|--|--------|---------|--------|----------|
| (In thousands of Euros) | +1% | -1% | +1% | -1% |
| Current service cost | 436 | (314) | 688 | (487) |
| Interest cost of net post-employment medical costs | 10 | (7) | 14 | (10) |
| Accumulated post-employment benefit obligation for medical insurance | 10,165 | (7,437) | 15,210 | (10,923) |

Conversely, the effect of a decrease of half a percentage point in the discount rate used for medical insurance costs from 2.33% to 1.83%, in thousands of Euros, is as follows:

| | | <u>Discount rate</u> | |
|--|--------|----------------------|-------------|
| (Thousands of Euros) | 2.33% | 1.83% | Sensitivity |
| Current service cost | 1,280 | 1,479 | 200 |
| Interest cost of net post-employment medical costs | 1,318 | 1,040 | (278) |
| Accumulated post-employment benefit obligation for medical insurance | 41,956 | 47,372 | 5,416 |



Provisions for employee benefits also include deferred remuneration schemes and the Structural Management Plan (see note 4-I). At 31 December 2015 Euros 3,469 thousand and Euros 1 thousand have been recognised as personnel expenses and finance costs, respectively, in the income statement (Euros 3,635 thousand and Euros 1 thousand, respectively, in 2014).

Other provisions basically include the amounts recorded by the Group every year to cover the potential unfavourable rulings relating mainly to administrative proceedings, administrative disciplinary proceedings, judicial reviews of expropriation proceedings and out-of-court claims. The provisions recognised to cover these events are measured on the basis of the potential economic content of the ongoing appeals, litigation and general legal or out-of-court proceedings to which the Company is party. The remaining amount comprises numerous items for immaterial amounts, for which the possible outflow of resources cannot be estimated reliably.

In 2015, applications mainly relate to payment of the Euros 10 million penalty imposed by the Catalan regional government due to the disciplinary proceedings instituted as a result of the power cut in Barcelona in July 2007 (also the main legal proceedings included under this item in 2014).

13. OTHER NON-CURRENT LIABILITIES

Other non-current liabilities basically include the revenues received in advance from agreements with various telecommunications operators for the use of the telecommunications network capacity, recognised in the consolidated income statement based on the duration of the agreements, with expiry dates up to 2035, and amounting to Euros 42,467 thousand at 31 December 2015 (Euros 44,972 thousand at 31 December 2014).

This item also includes the non-current liabilities arising from the compensation paid by Électricité de France (hereinafter EDF) under the agreement signed in 1997 for the adaptation of electricity supply contracts, which amounted to Euros 23,625 thousand at 31 December 2015 (Euros 23,625 thousand at 31 December 2014). These commitments pertain to more than one year and are therefore subject to the construction of facilities that were not completed at 31 December 2015.

14. FINANCIAL RISK MANAGEMENT POLICY

The Group's financial risk management policy establishes principles and guidelines to ensure that any significant risks that could affect the objectives and activities of the Red Eléctrica Group are identified, analysed, assessed, managed and controlled, and that these processes are carried out systematically and adhering to uniform criteria.

A summary of the main guidelines that comprise this policy is as follows:

- Risk management should be fundamentally proactive and directed towards the medium and long term, taking into account possible scenarios in an increasingly global environment.
- Risk should generally be managed in accordance with consistent criteria, distinguishing between the importance of the risk (probability/impact) and the investment and resources required to reduce it.



• Financial risk management should be focused on avoiding undesirable variations in the Group's core value, rather than generating extraordinary profits.

The Group's finance management is responsible for managing financial risk, ensuring consistency with the Group's strategy and coordinating risk management across the various Group companies, by identifying the main financial risks and defining the initiatives to be taken, based on different financial scenarios.

The methodology for identifying, measuring, monitoring and controlling risk, as well as the management indicators and measurement and control tools specific to each risk, are documented in the financial risk manual.

The financial risks to which the Group is exposed are as follows:

Market risk

Market risk reflects variations in the financial markets in terms of prices, interest and exchange rates, credit conditions and other variables that could affect short-, medium- and long-term finance costs.

Market risk is managed on the borrowings to be arranged (the currency, maturity and interest rates), and through the use of hedging instruments that allow the financial structure to be modified. Market risk specifically includes:

Interest rate risk

Interest rate fluctuations change the fair value of assets and liabilities that accrue interest at fixed rates and the future cash flows from assets and liabilities indexed to floating interest rates. The debt structure at 31 December 2015 and 2014 is as follows:

| | 20 | 015 | 20 | 014 |
|-----------------------------|--------------------------|-------------|------------|---------------|
| _ | Thousand | ds of Euros | Thousand | ds of Euros |
| | Fixed rate Variable rate | | Fixed rate | Variable rate |
| Non-current issues | 3,112,780 | 14,905 | 3,250,059 | 14,899 |
| Non-current bank borrowings | 1,020,333 | 582,058 | 977,044 | 713,028 |
| Current issues | 323,585 | - | 57,661 | 241,796 |
| Current bank borrowings | 52,582 | 186,491 | 222,323 | 231,106 |
| Total debt | 4,509,280 | 783,454 | 4,507,087 | 1,200,829 |
| Percentage | 85% | 15% | 79% | 21% |
| | | | | |

The debt structure is low risk with moderate exposure to fluctuations in interest rates, as a result of the debt policy implemented, which aims to bring the cost of debt into line with the financial rate of return applied to the Group's regulated assets, among other objectives.



The interest rate risk to which the Group is exposed at 31 December 2015 and 2014 derives from changes in the fair value of derivative financial instruments and mostly affects equity, but not profit for the year. A sensitivity analysis of this risk is as follows (in thousands of Euros):

| | Effect on consolidated equity of market interest rate fluctuations (in thousands of Euros) | | | | |
|---|--|---------|--------|---------|--|
| | 20 | 15 | 20 | 14 | |
| | +0.10% | -0.10% | +0.10% | -0.10% | |
| Interest rate hedges: -Cash flow hedges Interest rate swap | 6,002 | (6,061) | 2,527 | (2,543) | |
| Interest rate and exchange rate hedges: -Cash flow hedges Cross Currency Swap | (94) | 93 | 488 | (498) | |

This rise or decline of 0.10% in interest rates on debt in 2015 would have decreased or increased profit by Euros 1,314 thousand.

The fair value sensitivity has been estimated using a valuation technique based on discounting future cash flows at prevailing market rates at 31 December 2015 and 2014.

• Currency risk

Currency risk management considers transaction risk, arising on cash inflows and outflows in currencies other than the Euro, and translation risk, i.e. a company's exposure when consolidating its subsidiaries and/or assets located in countries whose functional currency is not the Euro.

With a view to reducing the currency risk on issues in the US private placements (USPP) market, the Company has arranged cash flow hedges through US Dollar/Euro cross currency swaps on the principal and interest, which cover the amount and total term of the issue up to October 2035 (see note 16).

In order to mitigate the translation risk on assets located in countries whose functional currency is not the Euro, the Group finances a portion of its investments in the corresponding functional currency. Consequently, at 31 December 2015 had the US Dollar strengthened/weakened by 10% against the Euro, equity would have increased or decreased by approximately Euros 2 million (Euros 3 million at 31 December 2014).

Credit risk

In light of the nature of revenues from electricity transmission and electricity system operation, and the solvency of the electricity system agents, the Group's principal activities are not significantly exposed to credit risk. For the Group's other activities, credit risk is mainly managed through instruments to reduce or limit such risk.

In any event, credit risk is managed through policies that contain certain requirements regarding counterparty credit quality, and further guarantees are requested when necessary.



At year end the Group's exposure to credit risk in connection with the fair value of its derivatives is insignificant.

At 31 December, less than 1% of balances are past-due (1% in 2014), although the companies do not consider there to be any risk as regards recoverability. The credit quality of the receivables is considered to be high.

Liquidity risk

Liquidity risk arises due to differences between amounts or the dates of collection and payment of the Group companies' assets and liabilities.

Liquidity risk is mostly managed by controlling the timing of financial debt and maintaining a considerable volume of available capital during the year, setting maximum limits of amounts falling due for each period defined. This process is carried out at Group company level, in accordance with the practices and limits set by the Group. The limits established vary according to the geographical area, so as to ensure that the liquidity of the market in which each company operates is taken into account. Furthermore, the liquidity risk management policy entails preparing cash flow projections in the main currencies in which the Group operates, taking into consideration the level of liquid assets and funds available according to these projections, and monitoring the liquidity indicators as per the consolidated statement of financial position and comparing these with market requirements.

The Group's financial debt at 31 December 2015 has an average maturity of six years.

The Group's liquidity position for 2015 was based on its robust capacity to generate cash flows, supported by undrawn credit facilities amounting to Euros 1,924.6 million (non-current and current balances of Euros 1,312.8 million and Euros 611.8 million, respectively).

Price risk

The Group is exposed to price risk relating to capital investments classified as available for sale in the consolidated statement of financial position. Investments available for sale on quoted markets basically comprise the 5% interest held by the Group in REN. At 31 December 2015 had the listed price of the REN shares been 10% higher, equity would have increased by approximately Euros 6 million (Euros 5 million in 2014). Had the listed price been 10% lower, equity would have been approximately Euros 6 million lower (Euros 5 million in 2014).

15. FINANCIAL ASSETS AND FINANCIAL LIABILITIES

Financial assets

Details of the Red Eléctrica Group's current and non-current financial assets at 31 December 2015 and 2014 are as follows:



Current period (in thousands of Euros)

| | Available-for- sale financial assets | Loans and receivables (1) | <u>Hedging</u> <u>derivatives</u> | <u>Total</u> |
|------------------------|--|---------------------------|--------------------------------------|--------------|
| Equity instruments | 78,845 | - | - | 78,845 |
| Derivatives | - | - | 35,655 | 35,655 |
| Other financial assets | - | 5,486 | - | 5,486 |
| | ===== | ===== | ===== | ====== |
| Non-current | 78,845 | 5,486 | 35,655 | 119,986 |
| | ===== | ===== | ===== | ===== |
| Derivatives | - | - | - | - |
| Other financial assets | - | 2,522 | - | 2,522 |
| | | | | |
| Current | - | 2,522 | - | 2,522 |
| | ===== | ===== | ===== | ===== |
| Total | 78,845 | 8,008 | 35,655 | 122,508 |
| | ===== | ===== | ===== | ===== |
| | Pr | ior period (in tho | usands of Euros) | |

| | Available-for- sale financial | Loans and | <u>Hedging</u> | |
|------------------------|----------------------------------|-----------------|----------------|--------------|
| | <u>assets</u> | receivables (1) | derivatives | <u>Total</u> |
| Equity instruments | 65,102 | - | - | 65,102 |
| Derivatives | - | - | - | - |
| Other financial assets | - | 6,896 | - | 6,896 |
| Non-current | ===== 65,102 | ===== 6,896 | ===== | 71,998 |
| Non-current | ===== | ===== | ===== | 71,996 |
| | | | | |
| Derivatives | - | - | 620 | 620 |
| Other financial assets | - | 684 | - | 684 |
| Current | | 684 | 620 | 1,304 |
| | ===== | ===== | ===== | ===== |
| Total | 65,102 | 7,580 | 620 | 73,302 |
| | ===== | ===== | ===== | ===== |
| | | | | |



• Equity instruments

Equity instruments essentially comprise the 5% interest held by the Group in REN, a holding company that encompasses the operation and use of electricity transmission assets and various gas infrastructure in Portugal. This interest was acquired in 2007 for Euros 98,822 thousand. On 19 November 2015 the Parent contributed the interest it held in REN to REI.

The value of this investment is subject to the listed share price. In 2015 the fair value of this equity instrument increased and the corresponding valuation adjustment was recognised directly under equity.

At 31 December 2015 and 2014 the Company has calculated the increase resulting from the valuation adjustment recognised under equity at Euros 10,039 thousand (Euros 4,486 thousand in 2014).

In 2015 and 2014 there was no objective evidence of impairment of the investment in REN.

This item also comprises the investment in economic interest groups (EIGs) measured at Euros 4,435 thousand (Euros 8 in 2014). These EIGs engage in the lease of assets operated by an unrelated party, which retains most of the rewards and risks of the activity, while the Group only avails of the tax benefits pursuant to Spanish legislation. The Company recognises the tax losses incurred by these EIGs against the investments, together with the corresponding finance income (see note 20-e) reflecting the difference compared to income tax payable to the taxation authorities.

Derivatives

Details of derivative financial instruments are provided in note 16.

Other financial assets

Other financial assets essentially comprise security deposits and loans extended by REE to its personnel, which fall due in the long term. There are no significant differences between the fair value and the carrying amount at 31 December 2015 and 2014.

Fair value hierarchy levels

Details of the Group's financial assets measured at fair value using the inputs defined for this calculation at 31 December 2015 and 2014 are as follows:



| _ | Current period (in thousands of Euros) | | | | | | | | |
|---------------------------------|--|----------------|----------------|--------------------------------|--|--|--|--|--|
| | Level 1 | Level 2 | Level 3 | <u>Total</u> <u>balance</u> | | | | | |
| Equity instruments | 74,279 | 4,566 | - | 78,845 | | | | | |
| Derivatives | - | 35,655 | - | 35,655 | | | | | |
| Other financial assets | - | - | 8,008 | 8,008 | | | | | |
| | Prior period (in thousands of Euros) | | | | | | | | |
| | Prior | period (in tho | usands of Euro | os) | | | | | |
| | Prior <u>Level 1</u> | period (in tho | usands of Euro | Total balance | | | | | |
| Equity instruments | | | | <u>Total</u> | | | | | |
| Equity instruments Derivatives | Level 1 | Level 2 | | <u>Total</u> <u>balance</u> | | | | | |

Level 1 equity instruments reflect the 5% interest held by the Group in the listed company REN.

Financial liabilities

Details of the Red Eléctrica Group's current and non-current financial liabilities at 31 December 2015 and 2014 are as follows:



| | Current period (in thousands of Euros) | | | | | |
|---|---|--|---|--|--|--|
| | Debts and payables (1) | Hedging derivatives | <u>Total</u> | | | |
| Loans and borrowings | 1,602,391 | - | 1,602,391 | | | |
| Bonds and other marketable securities | 3,168,450 | - | 3,168,450 | | | |
| Derivatives | - | 56,048 | 56,048 | | | |
| Other financial liabilities | 224 | - | 224 | | | |
| Non-current | 4,771,065 ===== | 56,048 ===== | 4,827,113 ===== | | | |
| Loans and borrowings | 247,287 | - | 247,287 | | | |
| Bonds and other marketable securities | 400,869 | - | 400,869 | | | |
| Derivatives | - | 671 | 671 | | | |
| Other financial liabilities | 664,501 | - | 664,501 | | | |
| Current | 1,312,657 | 671 | 1,313,328 | | | |
| Total | ====== 6,083,722 | ===== 56,719 | 6,140,441 | | | |
| | ====== | ===== | ====== | | | |
| | | | | | | |
| | Prior perio | d (in thousands | of Euros) | | | |
| | Prior perio | d (in thousands Hedging derivatives | of Euros) Total | | | |
| Loans and borrowings | <u>Debts and</u> | <u>Hedging</u> | | | | |
| Loans and borrowings Bonds and other marketable securities | Debts and payables (1) | <u>Hedging</u> | <u>Total</u> | | | |
| - | Debts and payables (1) | <u>Hedging</u> | <u>Total</u> 1,690,072 | | | |
| Bonds and other marketable securities | Debts and payables (1) 1,690,072 3,264,929 | Hedging derivatives 81,904 | Total 1,690,072 3,264,929 81,904 220 | | | |
| Bonds and other marketable securities Derivatives | Debts and payables (1) 1,690,072 3,264,929 | Hedging derivatives - 81,904 - 81,904 | Total 1,690,072 3,264,929 81,904 220 5,037,125 | | | |
| Bonds and other marketable securities Derivatives Other financial liabilities Non-current | Debts and payables (1) 1,690,072 3,264,929 4,955,221 | Hedging derivatives 81,904 | Total 1,690,072 3,264,929 81,904 220 5,037,125 ===== | | | |
| Bonds and other marketable securities Derivatives Other financial liabilities | Debts and payables (1) 1,690,072 3,264,929 | Hedging derivatives - 81,904 - 81,904 | Total 1,690,072 3,264,929 81,904 220 5,037,125 | | | |
| Bonds and other marketable securities Derivatives Other financial liabilities Non-current | Debts and payables (1) 1,690,072 3,264,929 4,955,221 | Hedging derivatives - 81,904 - 81,904 | Total 1,690,072 3,264,929 81,904 220 5,037,125 ===== | | | |
| Bonds and other marketable securities Derivatives Other financial liabilities Non-current Loans and borrowings | Debts and payables (1) 1,690,072 3,264,929 4,955,221 463,492 | Hedging derivatives - 81,904 - 81,904 | Total 1,690,072 3,264,929 81,904 220 5,037,125 ==== 463,492 | | | |
| Bonds and other marketable securities Derivatives Other financial liabilities Non-current Loans and borrowings Bonds and other marketable securities | Debts and payables (1) 1,690,072 3,264,929 4,955,221 463,492 | Hedging derivatives | Total 1,690,072 3,264,929 81,904 220 5,037,125 ===== 463,492 380,565 | | | |
| Bonds and other marketable securities Derivatives Other financial liabilities Non-current Loans and borrowings Bonds and other marketable securities Derivatives | Debts and payables (1) 1,690,072 3,264,929 4,955,221 463,492 380,565 - 697,268 | Hedging derivatives | Total 1,690,072 3,264,929 81,904 220 5,037,125 ===== 463,492 380,565 8,106 697,268 | | | |
| Bonds and other marketable securities Derivatives Other financial liabilities Non-current Loans and borrowings Bonds and other marketable securities Derivatives Other financial liabilities | Debts and payables (1) 1,690,072 3,264,929 220 4,955,221 463,492 380,565 697,268 1,541,325 | Hedging derivatives | Total 1,690,072 3,264,929 81,904 220 5,037,125 ===== 463,492 380,565 8,106 697,268 1,549,431 | | | |



Loans and borrowings, bonds and other marketable securities

The carrying amount and fair value of loans and borrowings and issues of bonds and other marketable securities at 31 December 2015 and 2014 are as follows:

| | Carrying amount | | Fair va | r value | |
|-------------------------------------|-----------------|-------------|-------------|-------------|--|
| | Thousands | of Euros | Thousands | of Euros | |
| | <u>2015</u> | <u>2014</u> | <u>2015</u> | <u>2014</u> | |
| Issues in Euros | 2,998,351 | 3,152,791 | 3,256,816 | 3,479,949 | |
| Issues in US Dollars | 493,684 | 411,590 | 590,287 | 477,355 | |
| Bank borrowings in Euros | 1,841,464 | 2,107,823 | 1,825,363 | 2,112,135 | |
| Bank borrowings in foreign currency | - | 35,678 | - | 43,729 | |
| Total | 5,333,499 | 5,707,882 | 5,672,466 | 6,113,168 | |
| | ======= | ======= | ======= | ======= | |

The fair value of all loans and borrowings and issues of bonds and other marketable securities has been estimated using valuation techniques based on discounting future cash flows at market rates prevailing at each date.

At 31 December 2015 the accrued interest payable amounts to Euros 85,498 thousand (Euros 91,176 thousand in 2014).

Issues in Euros at 31 December 2015 include:

- Eurobonds issued by Red Eléctrica Financiaciones (hereinafter REF), totalling Euros 2,998,351 thousand (Euros 2,910,995 thousand in 2014). Bonds were issued twice in 2015 for amounts of Euros 500 million and Euros 75 million. The Euros 500 million issue was part of a bond exchange, through early redemption of outstanding issues totalling Euros 446 million (two issues of Euros 300 million and Euros 15 million in 2014).
- Promissory notes issued on the Euromarket by REF as part of the "Euro Commercial Paper Programme" (ECP Programme), with no outstanding balance at 31 December 2015 (Euros 241,796 thousand in 2014).

Issuance in US Dollars at 31 December 2015 amounts to Euros 493,684 thousand (Euros 411,590 thousand in 2014), comprising a US Dollars 500 million issue on the US private placement (USPP) market, of which US Dollars 70 million were redeemed in 2015, as well as two US Dollar bond issues in Peru for a total of US Dollars 110 million (US Dollars 70 million and US Dollars 40 million).

Bank borrowings in Euros at 31 December 2015 include non-current loans and credit facilities totalling Euros 1,606,864 thousand (Euros 1,678,712 thousand in 2014) and syndicated credit facilities amounting to Euros 234,600 thousand (Euros 429,111 thousand in 2014).



Details of the maturities of bond issues and bank borrowings at 31 December 2015 are as follows:

RED ELÉCTRICA GROUP Details of maturity of bond issues and bank borrowings at 31 December 2015

(Expressed in thousands of Euros)

| | | Thousands of Euros | | | | | | | |
|--------------------------|-------------|--------------------|---------|-------------|-------------|---------------------|--|--------------|--|
| | <u>2016</u> | 2017 | 2018 | <u>2019</u> | <u>2020</u> | Subsequent years | <u>Valuation</u> <u>adjustments</u> | <u>Total</u> | |
| Issues in Euros | 320,400 | - | 599,400 | 284,100 | 550,000 | 1,290,000 | (45,549) | 2,998,351 | |
| Issues in US Dollars | 3,603 | 3,790 | 3,986 | 4,193 | 169,745 | 308,952 | (585) | 493,684 | |
| Bank borrowings in Euros | 239,441 | 90,281 | 96,823 | 96,419 | 179,793 | 1,142,701 | (3,994) | 1,841,464 | |
| | | | | | | | | | |
| | 563,444 | 94,071 | 700,209 | 384,712 | 899,538 | 2,741,653 | (50,128) | 5,333,499 | |
| | ======= | ======= | ======= | ======= | ======= | ======= | ======= | ======= | |

The average interest rate was 3.20% in 2015 (3.49% in 2014).

At 31 December 2015 Group companies have undrawn credit facilities amounting to Euros 1,924.6 million, of which Euros 1,312.8 million expire in the long term (Euros 710.3 million at 31 December 2014) and Euros 611.8 million in the short term (Euros 275.3 million at 31 December 2014).

Details of bonds and other marketable securities at 31 December 2015 and 2014 are as follows:



| | Current period (thousands of Euros) | | | | | |
|--|--|-------------|---|---|---|--|
| | Opening outstanding balance at 31/12/2014 | (+) Issues | (-) Repurchases or repayments | (+/-) Exchange rate and other adjustments | Closing outstanding balance at 31/12/2015 | |
| Debt securities requiring a prospectus to be filed | 3,152,791 | 828,912 | (987,098) | 3,746 | 2,998,351 | |
| Debt securities not requiring a prospectus to be filed | - | - | - | - | - | |
| Other debt securities issued outside EU member states | 411,590 | 102,698 | , , , | 38,743 | 493,684 | |
| Total | 3,564,381 ====== | 931,610 | (1,046,445) | 42,489 ===== | 3,492,035 ====== | |
| | | | | | | |
| | | Prior perio | od (thousands o | f Euros) | | |
| | Opening outstanding balance at 31/12/13 | Prior perio | (thousands of (thousands of (-)) Repurchases or repayments | f Euros) (+/-) Exchange rate and other adjustments | Closing outstanding balance at 31/12/14 | |
| Debt securities requiring a prospectus to be filed | outstanding balance at | · | (-) Repurchases or repayments | (+/-) Exchange rate and other | outstanding balance at | |
| Debt securities requiring a prospectus to be filed Debt securities not requiring a prospectus to be filed | outstanding balance at 31/12/13 | (+) Issues | (-) Repurchases or repayments | (+/-) Exchange rate and other adjustments | outstanding balance at 31/12/14 | |
| | outstanding balance at 31/12/13 | (+) Issues | (-) Repurchases or repayments | (+/-) Exchange rate and other adjustments | outstanding balance at 31/12/14 | |

The outstanding balance at 31 December 2015 and 2014 of debt securities requiring a prospectus to be filed relates to issues registered in Dublin and Luxembourg.

Derivatives

Details of derivative financial instruments are provided in note 16.

• Other current financial liabilities

Details of other current financial liabilities at 31 December 2015 and 2014 are as follows:

| | Thousands of Euros | | |
|--|--------------------|-------------|--|
| | 2015 | <u>2014</u> | |
| | | | |
| | | | |
| Dividend payable | 120,082 | 112,463 | |
| Suppliers of fixed assets and other payables | 545,090 | 592,911 | |
| | | | |
| | 665,172 | 705,374 | |
| | ====== | ====== | |



Suppliers of fixed assets essentially reflect balances incurred on the construction of electricity facilities.

Other payables basically comprise items pending settlement with respect to the Spanish electricity system and security deposits received.

Fair value hierarchy levels

Details of the Group's financial liabilities measured at fair value using the inputs defined for this calculation at 31 December 2015 and 2014 are as follows:

| | Current period (in thousands of Euros) | | | | | | | |
|-----------------------------|--|----------------|------------------|----------------|--|--|--|--|
| | Level 1 | Level 2 | Level 3 | <u>Total</u> | | | | |
| | LEVELI | <u>LEVELZ</u> | <u>Level 3</u> | <u>balance</u> | | | | |
| Derivatives | - | 56,719 | - | 56,719 | | | | |
| Other financial liabilities | - | _ | 41,217 | 41,217 | | | | |
| | | | | | | | | |
| | | | | | | | | |
| | Prior | period (in tho | usands of Euros) | | | | | |
| | Level 1 | Level 2 | Level 3 | <u>Total</u> | | | | |
| | <u>LCVCI 1</u> | <u>LCVC1 Z</u> | <u>LCVCI 5</u> | <u>balance</u> | | | | |
| Derivatives | - | 90,010 | - | 90,010 | | | | |
| Other financial liabilities | - | - | 11,122 | 11,122 | | | | |

Level 2 comprises foreign currency and interest rate derivatives. Level 3 comprises security deposits pledged to the Group. There are no significant differences between the fair value and the carrying amount at 31 December 2015 and 2014. Liabilities at amortised cost are not disclosed by fair value hierarchy level.

16. DERIVATIVE FINANCIAL INSTRUMENTS

In line with its financial risk management policy, the Red Eléctrica Group has arranged two types of derivative financial instruments: interest rate swaps and cross currency swaps. Interest rate swaps consist of exchanging debt at variable interest rates for debt at fixed rates, in a swap where the future cash flows to be hedged are the interest payments. Similarly, cross currency swaps allow fixed-rate debt in US Dollars to be exchanged for fixed-rate debt in Euros, thereby hedging the interest and capital to be paid in US Dollars.

The adoption of IFRS 13 (see note 4-o) on derivative financial instruments and hedging transactions entails an adjustment to the valuation techniques used to calculate the fair value of derivative financial instruments. The Group has incorporated a credit risk adjustment to reflect own and counterparty risk in the fair value of derivative financial instruments using generally accepted measurement models.



To eliminate the credit risk from the cross currency swaps arranged to hedge the exchange rate for USPP issuance, pledge agreements with collateral swaps were entered into with the counterparties in 2015.

When determining the credit risk adjustment for other derivatives, the Group applied a technique based on calculating total expected exposure (which considers current and potential exposure) through the use of simulations, adjusted for the probability of default over time and for loss given default allocable to the Company and to each counterparty.

The total expected exposure of derivative financial instruments is determined using observable market inputs, such as interest rate curves, exchange rates and volatilities based on market conditions at the measurement date.

The inputs used to determine own and counterparty credit risk (probability of default) are mostly based on own credit spreads and those of comparable companies currently traded on the market (credit default swap curves, IRR of debt issues, etc.). In the absence of own credit spreads or those of comparable companies, and with a view to maximising the use of relevant observable inputs, the benchmark quotations used are the most appropriate according to each case at hand (quoted credit spread indexes). For counterparties with available credit information, the credit spreads used were based on the credit default swaps quoted on the market.

Furthermore, adjustments of fair value for credit risk take into account credit enhancements for guarantees and collateral when determining the loss given default to be used for each position. Loss given default is considered to be constant over time. A minimum recovery rate of 40% has been used in cases where there is no credit enhancement for guarantees or collateral.

Based on the hierarchy levels detailed in note 4, the Company has considered that the majority of the inputs used to determine the fair value of derivative financial instruments are categorised within Level 2, including the data used to calculate the own and counterparty credit risk adjustment.

The Company has observed that the impact of using Level 3 inputs for the overall measurement of derivative financial instruments is not significant. Consequently, the Company has determined that the entire derivative financial instrument portfolio can be categorised within level 2.

As regards observable inputs, the Group uses mid-market prices obtained from reputable external information sources in the financial markets.

Details of hedges at 31 December 2015 and 2014 in thousands of Euros are as follows:



| | | | Thousands of Eu | ros | | | Thousands of Euro | os | | |
|---|---------------------------------|------------|-----------------|-------------|--------|-------------|-------------------|-------------|--------|-------------|
| | | | | 201 | 5 | | | 2014 | | |
| | | Maturity | Non-o | urrent | Curre | ent | Non-c | urrent | Curr | ent |
| _ | Principal | | Assets | Liabilities | Assets | Liabilities | Assets | Liabilities | Assets | Liabilities |
| Interest rate hedges: | | | | | | | | | | |
| -Cash flow hedges: | | | | | | | | | | |
| Interest rate swap | Euros 245,000 thousand | Up to 2015 | - | - | - | - | - | - | - | (8,106) |
| Interest rate swap | Euros 75,000 thousand | Up to 2016 | - | - | - | (671) | - | (1,665) | - | - |
| Interest rate swap | Euros 330,000 thousand | Up to 2020 | - | (48,036) | - | - | - | (56,153) | - | - |
| Interest rate swap | Euros 81,480 thousand | Up to 2021 | - | (1,048) | - | - | - | (793) | - | - |
| Interest rate swap | Euros 160,000 thousand | Up to 2023 | 326 | (1,440) | - | - | - | - | - | - |
| Interest rate swap | Euros 140,000 thousand | Up to 2025 | - | (3,136) | - | - | - | - | - | - |
| Interest rate swap | Euros 300,000 thousand | Up to 2026 | 4,519 | (2,388) | - | - | - | - | - | - |
| Interest rate and exchange rate hedges: | | | | | | | | | | |
| -Cash flow hedges: (Cross currency swap) | US Dollars 430,000 thousand (*) | Up to 2035 | | | | | | | | |
| Interest rate hedge | | | (9,955) | - | | _ | - | (23,264) | 625 | - |
| Exchange rate hedge | | | 40,765 | - | - | - | - | (29) | (5) | - |
| | | | | | | | | | | |
| | | | 35,655 | (56,048) | - | (671) | - | (81,904) | 620 | (8,106) |
| | | | ===== | | | | ===== | | | |
| | | | | | | | | | | |

^(*) US Dollars 500,000 thousand in 2014. US Dollars 70,000 thousand were redeemed in 2015.

Details of derivative financial instruments by expiry date at 31 December 2015, in thousands of Euros, are as follows:

| | _ | | | | | Thousands o | f Euros | | |
|--|-----------------------------|------------|-------|--------|-------|-------------|----------|------------|----------|
| | | Maturity | | | | | | 2021 and | |
| | <u>Principal</u> | - | 2016 | 2017 | 2018 | 2019 | 2020 | thereafter | Total |
| Interest rate hedges: | | | | | | | | | |
| -Cash flow hedges: | | | | | | | | | |
| Interest rate swap | Euros 75,000 thousand | Up to 2016 | (671) | - | - | - | - | - | (671) |
| Interest rate swap | Euros 330,000 thousand | Up to 2020 | - | - | - | - | (48,036) | - | (48,036) |
| Interest rate swap | Euros 81,480 thousand | Up to 2021 | - | - | - | - | - | (1,048) | (1,048) |
| Interest rate swap | Euros 160,000 thousand | Up to 2023 | | | | | | (1,114) | (1,114) |
| Interest rate swap | Euros 140,000 thousand | Up to 2025 | | | | | | (3,136) | (3,136) |
| Interest rate swap | Euros 300,000 thousand | Up to 2026 | | | | | | 2,131 | 2,131 |
| Interest rate and exchange rate hedges: | | | | | | | | | |
| -Cash flow hedges: (Cross currency swap) | US Dollars 430,000 thousand | Up to 2035 | | | | | | | |
| Interest rate hedge | | | - | - | - | - | (2,205) | (7,750) | (9,955) |
| Exchange rate hedge | | | - | - | - | - | 17,065 | 23,700 | 40,765 |
| | | | | | | | | | |
| | | | (671) | - | - | - | (33,176) | 12,783 | (21,064) |
| | | | ===== | ====== | ===== | ====== | ===== | | ====== |

17. TRADE AND OTHER PAYABLES

Details of trade and other payables at 31 December 2015 and 2014 are as follows:



| | Thousands of Euros | |
|-------------------------|--------------------|-------------|
| | <u>2015</u> | <u>2014</u> |
| Suppliers | 402,334 | 200,128 |
| Other payables | 74,672 | 57,445 |
| Current tax liabilities | 6,276 | 20,116 |
| | 483,282 | 277,689 |
| | ===== | ===== |

Suppliers essentially reflect payables arising from repairs and maintenance work and modifications to electricity facilities, as well as balances pending settlement vis-à-vis Spanish electricity system agents.

Other payables in 2015 and 2014 basically comprise balances with public entities, for the most part value added tax (VAT) on the latest regulated remuneration settlements announced by the Spanish National Markets and Competition Commission (CNMC) each year.

18. LATE PAYMENTS TO SUPPLIERS. "REPORTING REQUIREMENT", THIRD ADDITIONAL PROVISION OF LAW 15/2010 OF 5 JULY 2010

The Spanish Accounting and Auditing Institute (ICAC) resolution of 29 January 2016, concerning the information that must be disclosed in the notes to the annual accounts in relation to the average payment period for suppliers in commercial transactions, clarifies and systematises the information that trading companies must include in the notes to individual and consolidated annual accounts, in compliance with the reporting requirement of the third additional provision of Law 15/2010 of 5 July 2010, which amends Law 3/2004 of 29 December 2004, establishing measures to combat late payments in commercial transactions.

The scope of this resolution also extends to trading companies that prepare consolidated annual accounts, although only with respect to fully consolidated subsidiaries or equity-accounted investees registered in Spain, irrespective of the financial reporting framework under which the accounts are prepared.

In accordance with the resolution, which applies to annual accounts for years beginning on or after 1 January 2015, the information concerning late payments to suppliers for 2015 is as follows:



| (In days) | 2015 |
|---------------------------------|---------|
| Average supplier payment period | 50.1 |
| Transactions paid ratio | 51.1 |
| Transactions payable ratio | 15.9 |
| | |
| (Thousands of Euros) | 2015 |
| Total payments made | 404,854 |
| Total payments outstanding | 12,794 |

Availing of the sole additional provision of the Spanish Accounting and Auditing Institute resolution of 29 January 2016, the Company has opted not to include information for 2014. This sole additional provision stipulates that comparative information relating to this new obligation shall not be disclosed in the annual accounts for the first year to which the resolution applies, and the annual accounts shall be classified as initial accounts for this sole purpose with regard to application of the principle of uniformity and the comparability requirement.

However, if the same criteria had been applied to 2014, the results would not have been significantly different from those for 2015.

19. TAXATION

The tax group headed by Red Eléctrica Corporación, S.A. has filed consolidated tax returns in Spain since 2002.

Companies that do not form part of the tax group are subject to the legislation applicable in their respective countries.

At 31 December 2015, the tax group includes the Parent, REE, REI, REF, REINTEL and REINCAN.

A reconciliation of the prevailing tax rate in Spain with the effective tax rate applicable to the Group is as follows:



| | Thousands of Euros | |
|--|------------------------------|----------------------|
| | 2015 | 2014 |
| Consolidated accounting profit for the year before tax | 829,722 | 853,496 |
| Permanent differences and consolidation adjustments | (26,906) | 3,821 |
| Consolidated taxable accounting income | 802,816 ===== | • |
| Tax rate | 28% | 30% |
| Profit multiplied by tax rate | 224,788 | 257,195 |
| Effect of applying different tax rates | 643 | 247 |
| Tax calculated at the tax rate of each country | 225,431 | 257,442 |
| Deductions | (2,392) | (6,769) |
| Income due to changes in tax rate (Law 27/2014) | (3,001) | (106,135) |
| Income tax adjustments | 2,924 | (10,104) |
| Income tax Current income tax Deferred income tax | 222,962 208,296 14,666 | 239,283 (104,849) |
| Effective tax rate | 26.87% | 15.75% |

The effective rate of income tax is primarily influenced by permanent differences, deductions and changes in the tax rate. The difference between the effective rates for 2015 and 2014 is primarily due to the impact of the reduction in the tax rate for 2014.

Permanent differences in 2015 essentially reflect the capitalisation reserve adjustment, as a result of the increase in equity, in accordance with article 25 of Income Tax Law 27/2014 of 27 November 2014. In 2014, permanent differences primarily arose from provisions for liabilities recorded in the year and other non-deductible expenses (see note 10).

Deductions mainly comprise those for research, development and technological innovation expenditure, as well as international double taxation relief.

Given the financial nature of the deduction for investments in fixed assets in the Canary Islands, it is treated as a grant, and its impact on the income statement is deferred over several years based on the useful lives of the assets for which it was awarded (see note 4-j).

Deductions recognised as grants in 2015 amount to Euros 2,863 thousand (Euros 5,142 thousand in 2014) and the amount still to be recognised at 31 December 2015 is Euros 57,010 thousand (Euros 48,842 thousand in 2014)



Law 27/2014 of 27 November 2014, effective from 1 January 2015, which amends the Spanish Income Tax Law and reduces the tax rate from 30 per cent to 28 per cent in 2015 and to 25 per cent from 2016 onwards, has resulted in a reduction in the income tax expense for 2015 of Euros 3,001 thousand (Euros 106,135 thousand in 2014), reflecting the Company's adjustment of deferred tax assets and liabilities to the new tax rates.

In 2014, the Group did not recognise the tax effect of the tax rate reform introduced by Law 27/2014 on the deferred tax assets arising from the right to deduct 2% and 3% from the gross tax payable due to the inclusion in the tax base of depreciation and amortisation not deducted in the tax periods commencing in 2013 and 2014, and the amortisation of the net increase in value resulting from the balance revaluations carried out pursuant to Law 16/2012. For these purposes the Company considered the deduction for the reversal of the temporary measures pursuant to the thirty-seventh transitional provision as an adjustment to the tax rate applicable to the deductible temporary difference associated with these items.

Adjustments to income tax at Group level primarily reflect deductions in 2015 and impairment of international investments in 2014.

Current receivables from and payables to public entities at 31 December 2015 and 2014 are as follows:

| | Thousands of Euros | |
|-------------------------|-------------------------|--------|
| | <u>2015</u> <u>2014</u> | |
| Construct allo | | |
| Current receivables | | |
| Recoverable VAT | 2,873 | 95,216 |
| Recoverable income tax | 1,494 | 40,093 |
| Other recoverable taxes | 1,283 | 696 |
| Current payables | | |
| VAT payable | 60,063 | 43,544 |
| Other taxes payable | 4,362 | 4,420 |
| Income tax payable | 6,276 | 20,116 |

In 2015 and 2014, adjustments were made to taxable income to reflect recognition of the EIGs in which the Group has interests, amounting to Euros 34,798 thousand and Euros 18,470 thousand, respectively.

In the consolidated statement of financial position the Group has offset deferred tax assets and deferred tax liabilities arising from the Spanish tax group in an amount of Euros 92,264 thousand, as permitted by IAS 12 (Euros 114,001 thousand in 2014).

Temporary differences in the recognition of income and expenses for accounting and tax purposes in the Red Eléctrica Group at 31 December 2015 and 2014, and the corresponding cumulative tax effect (assets and liabilities) are as follows:



Thousands of Euros $\underline{2015}$

Thousands of Euros 2014

| | Income statement | Income and expense recognised directly in equity | Income statement | Income and expense recognised directly in equity |
|---|-------------------|--|-------------------|--|
| Deferred tax assets: | Increases | <u>Increases</u> | <u>Increases</u> | Increases |
| Originating in prior years | 112,365 | 32,574 | 92,809 | 39,215 |
| Movement in the year | (11,410) | (10,957) | 23,524 | (1,310) |
| Adjustments due to change in tax rate (Law 27/2014) | (197) | - | (3,968) | (5,331) |
| Total deferred tax assets | 100,758 | 21,617 ====== | 112,365 ====== | 32,574 ====== |
| Deferred tax liabilities: | | | | |
| Originating in prior years | 579,244 | 17,341 | 667,109 | 29,184 |
| Movement in the year | 6,257 | 4,906 | 22,238 | (11,313) |
| Adjustments due to change in tax rate (Law 27/2014) | (3,198) | - | (110,103) | (530) |
| Total deferred tax liabilities | 582,303 ====== | 22,247 ===== | 579,244 ====== | 17,341 ====== |

Deferred tax assets and liabilities at 31 December 2015 and 2014 are as follows:

| | Thousands of Euros | |
|---|--------------------|-------------|
| | | |
| | <u>2015</u> | <u>2014</u> |
| Retirement and commitments with personnel | 15,251 | 18,198 |
| Grants | 838 | 895 |
| Financial derivatives | 16,204 | 23,770 |
| Tax loss carryforwards | 994 | 679 |
| Balance revaluations, Law 16/2012 | 31,308 | 35,751 |
| Limit on deductible amortisation / | | |
| depreciation, Law 16/2012 | 50,147 | 59,279 |
| Other | 7,633 | 6,367 |
| | | |
| Total deferred tax assets | 122,375 | 144,939 |
| | ===== | ===== |
| | | |
| | | |
| Accelerated depreciation | 553,580 | 548,865 |
| Non-deductible assets | 23,027 | 27,066 |
| Other | 27,943 | 20,654 |
| | | |
| Total deferred tax liabilities | 604,550 | 596,585 |
| | ===== | ===== |
| | | |



The deferred tax assets and liabilities are expected to be recovered and settled as follows:

| 31/12/2015 | Total | Less than 1 year | More than 1 year |
|--------------------------|---------|------------------|------------------|
| Deferred tax assets | 122,375 | 9,631 | 112,744 |
| Deferred tax liabilities | 604,550 | 23,609 | 580,941 |

The recovery/settlement of the Group's deferred tax assets/liabilities is dependent on certain assumptions, which could change.

In 2015, deferred tax assets primarily comprise reversals of tax advances in 2013 and 2014 as a result of applying the limitation on the tax deductibility of depreciation and amortisation charges stipulated in article 7 of Law 16/2012 of 27 December 2012, which introduced several fiscal measures to consolidate public finances and boost economic activity, and as a result of the first-time amortisation in 2015 of the net increase in value resulting from the revaluations applied to the balance sheet at 31 December 2012, pursuant to article 9 of the same Law. In 2014 and 2015 this item also primarily comprises amounts relating to changes in value of cash flow hedges and long-term employee benefits.

Deferred tax liabilities essentially relate to the accelerated depreciation for tax purposes of certain fixed assets and the inclusion of the assets and liabilities of REDALTA and INALTA, the companies absorbed by REC in 2006. In 2015, deferred tax liabilities for accelerated depreciation as provided for in the 11th additional provision of Royal Legislative Decree 4/2004, and the 34th transitional provision of Income Tax Law 27/2014, amounted to Euros 495,641 thousand. At 31 December 2015, the Company has made investments during the accelerated depreciation application period (between 2009 and March 2012) which are expected to result in income tax deferrals of approximately Euros 45,000 thousand over the coming years, as provided for by Royal Decree-Law 12/2012 of 30 March 2012, which introduced various tax and administrative measures aimed at reducing the public deficit.

The notes to REC's annual accounts for 2006 contain disclosures on the merger by absorption of REDALTA and INALTA, as required by article 86 of Law 27/2014. The notes to the 2008 annual accounts include disclosures on REC's contribution to REE of the branch of activities encompassing the duties of the system operator, transmission network manager and transmission agent of the Spanish electricity system.

The notes to the annual accounts of REC and REINTEL for 2015 also include the disclosures stipulated in article 86 of Law 27/2014, regarding the spin-off of the telecommunications services business from REI to REINTEL in 2015, and regarding the non-monetary contribution of shares in REN.

In 2014 the inspection of the main applicable taxes in Spain for 2008, 2009 and 2010 was completed. The Company has signed the tax assessments in acceptance. These reflect the correct filing of all taxes in the tax inspectors' view.

In addition, inspections in Peru have resulted in tax assessments that have been appealed. The Group considers it reasonably probable that these appeals will be successful.

In general, Group companies in Spain have open to inspection by the taxation authorities all main applicable taxes since 2012, except income tax, which is open to inspection since 2011. However, this period may be different for Group companies that are subject to other tax legislation.



Due to the treatment permitted by fiscal legislation of certain transactions, additional tax liabilities could arise in the event of future inspections, which cannot be objectively quantified at present. Nevertheless, any additional liabilities that could arise therefrom are not expected to have a significant impact on the Company's future consolidated profits.

20. INCOME AND EXPENSES

a) Revenue

Details of revenue in 2015 and 2014, by geographical area, are as follows:

| | Thousands of Euros | | |
|----------------------|--------------------|--------------|--|
| | Current | | |
| | <u>period</u> | Prior period | |
| | | | |
| Domestic market | 1,898,275 | 1,799,881 | |
| International market | 40,664 | 46,833 | |
| a) European Union | 20,013 | 19,802 | |
| b) OECD countries | - | - | |
| c) Other countries | 20,651 | 27,031 | |
| TOTAL | 1,938,939 | 1,846,714 | |
| | ======= | ======= | |

Domestic market essentially includes the revenue from transmission and electricity system operation services in Spain, which is set each year by the Ministry of Industry, Energy and Tourism.

International markets in 2015 mostly reflect revenue of REDESUR and TESUR from the rendering of transmission services, revenue from the construction of the Azángaro-Juliaca-Puno transmission line in Peru and income from reinsurance services. International markets in 2014 reflected revenue of REDESUR and TESUR from the rendering of transmission services since June, when their facilities came into service, the income from reinsurance services and revenue until June from the construction of the Tintaya-Socabaya line in Peru.

b) Supplies and other operating expenses

Details of supplies and other operating expenses in 2015 and 2014 are as follows:



| | Thousand | Thousands of Euros | | |
|--------------------------|-------------|--------------------|--|--|
| | <u>2015</u> | <u>2014</u> | | |
| Supplies | 47,865 | 59,711 | | |
| Other operating expenses | 326,237 | 293,641 | | |
| | 374,102 | 353,352 | | |
| | ====== | ====== | | |

Supplies and other operating expenses mainly comprise repair and maintenance costs incurred at technical electricity facilities as well as IT, advisory, leasing and other services.

c) Personnel expenses

Details of personnel expenses in 2015 and 2014 are as follows:

| | Thousands of Euros | |
|--|--------------------|-------------|
| _ | <u>2015</u> | <u>2014</u> |
| | | |
| Salaries and wages | 107,177 | 101,153 |
| Social Security | 23,316 | 22,692 |
| Contributions to pension funds and similar obligations | 2,093 | 2,007 |
| Other items and employee benefits | 7,049 | 7,115 |
| | | |
| | 139,635 | 132,967 |
| | ===== | ===== |

The Group companies have capitalised personnel expenses totalling Euros 15,816 thousand at 31 December 2015 (Euros 14,119 thousand at 31 December 2014).

Workforce

The average headcount of the Group in 2015 and 2014, distributed by professional category, is as follows:



Average headcount

| | <u>2015</u> | <u>2014</u> |
|--|-------------|-------------|
| Management | 128 | 127 |
| Senior technicians and middle management | 524 | 532 |
| Technicians | 575 | 565 |
| Specialist and administrative staff | 528 | 513 |
| | | |
| | 1,755 | 1,737 |
| | ===== | ===== |

This distribution of the Group's employees at 31 December, by gender and category, is as follows:

Distribution of employees by gender:

| | | <u>2015</u> | | | <u>2014</u> | |
|--|-------------|---------------|--------------|-------------|---------------|--------------|
| | <u>Male</u> | <u>Female</u> | <u>Total</u> | <u>Male</u> | <u>Female</u> | <u>Total</u> |
| Management | 106 | 25 | 131 | 105 | 27 | 132 |
| Senior technicians and middle management | 347 | 184 | 531 | 353 | 175 | 528 |
| Technicians | 483 | 91 | 574 | 476 | 89 | 565 |
| Specialist and administrative staff | 420 | 107 | 527 | 412 | 105 | 517 |
| | | | | | | |
| | 1,356 | 407 | 1,763 | 1,346 | 396 | 1,742 |
| | ===== | ==== | ===== | ===== | ==== | ===== |

In 2015, the Company's governing bodies appointed a managing director. At 31 December 2015, the board of directors, including the executive director and the managing director, comprises 12 members (10 at 31 December 2014), of which 7 are men and 5 are women (5 men and 5 women in 2014).

d) Impairment and gains/losses on disposal of fixed assets

In 2014 this item included the impairment recorded on certain transmission facilities (see note 6).

e) Finance income and costs

Finance income mainly comprises the dividends received on the Company's 5% interest in REN, amounting to Euros 4,566 thousand. This item also includes Euros 1,255 thousand finance income (Euros 499 thousand in 2014) on the investment in the EIGs (see notes 15 and 19).



Finance costs basically reflect borrowing costs on loans and borrowings, net of any amounts capitalised, as well as bonds and other marketable securities for an amount of Euros 180,932 thousand (see note 15). Capitalised borrowing costs totalled Euros 13,475 thousand in 2015 (Euros 21,846 thousand in 2014).

f) Impairment and gains/losses on disposal of financial instruments

At 31 December 2015 this item includes a loss of Euros 730 thousand following the decision to dispose of interests in a number of entities.

At 31 December 2014 it reflected the result of the final agreement of 13 November 2014 between Red Eléctrica Internacional and the Plurinational State of Bolivia on the compensation for the nationalisation of Transportadora de Electricidad, S.A. (TDE), following a Supreme Decree nationalising the company, published by the Bolivian Government on 1 May 2012. The Group's interest in the subsidiary amounted to 99.94% of its shares. This agreement generated a gain of Euros 52,311 thousand for the Group.

21. TRANSACTIONS WITH ASSOCIATES AND RELATED PARTIES

a) Balances and transactions with associates

In 2015 and 2014 the Group had no associates.

b) Related party transactions

Related party transactions are carried out under normal market conditions. Details in thousands of Euros are as follows:



<u>2015</u>

| EXPENSES AND INCOME: | Significant shareholders | <u>Directors and</u> <u>management</u> | Group employees, companies or entities | Other related parties | <u>Total</u> |
|---|---|---|---|----------------------------|--|
| Management or cooperation agreements | - | - | - | - | - |
| Other expenses | - | - | - | 9 | 9 |
| EXPENSES | | | | 9 | 9 |
| | ==== | ==== | ==== | ==== | ==== |
| Dividends received | - | - | - | - | - |
| Other income | - | - | - | 2 | 2 |
| INCOME | | | | 2 | 2 |
| | ==== | ==== | ==== | ==== | ==== |
| OTHER TRANSACTIONS | | | | | |
| Other transactions | - | - | - | - | - |
| OTHER TRANSACTIONS | | | | | |
| | ==== | ==== | ==== | ==== | ==== |
| | | | | | |
| EXPENSES AND INCOME: | <u>Significant</u> <u>shareholders</u> | Directors and management | Group employees, companies or entities | Other related parties | <u>Total</u> |
| EXPENSES AND INCOME: Management or cooperation agreements | | | Group employees, companies or | | <u>Total</u> - |
| | | | Group employees, companies or | | <u>Total</u> - 49 |
| Management or cooperation agreements Other expenses | | | Group employees, companies or | <u>parties</u> - 49 | - 49 |
| Management or cooperation agreements | | | Group employees, companies or entities | parties - | 49 |
| Management or cooperation agreements Other expenses | shareholders - - | management - | Group employees, companies or entities | parties - 49 49 | 49 49 |
| Management or cooperation agreements Other expenses EXPENSES | shareholders - - | management - | Group employees, companies or entities | 49 49 49 38 | 49 49 ==== 4,566 |
| Management or cooperation agreements Other expenses EXPENSES Dividends received | shareholders - - | management - | Group employees, companies or entities | 49 49 49 | 49 49 ==== 4,566 |
| Management or cooperation agreements Other expenses EXPENSES Dividends received Other income | shareholders - - | management - | Group employees, companies or entities | 49 49 49 38 | 49 49 ==== 4,566 38 |
| Management or cooperation agreements Other expenses EXPENSES Dividends received Other income INCOME | shareholders | management | Group employees, companies or entities | 49 49 49 49 4,566 38 4,604 | 49 49 ==== 4,566 38 4,604 |



Dividends received in 2014 were those received from REN, which, as of 2015, is no longer a related party.

22. REMUNERATION OF THE BOARD OF DIRECTORS

At their meeting on 23 December 2014, the Company's directors approved the remuneration of the board of directors for 2015, as required by the articles of association and the regulations of the board of directors, based on a proposal from the Appointments and Remuneration Committee (formerly the Corporate Responsibility and Governance Committee). Both the remuneration policy for directors and the annual remuneration report were subsequently submitted for approval by the shareholders at their general meeting on 15 April 2015.

The individual remuneration of the members of the board of directors was identical in all items and amounts in 2015 and 2014.

Until 2015, the Company's chairman was both its chief executive and chairman of the board of directors.

At the chairman's proposal, the board of directors decided to propose to the shareholders at their general meeting that the two positions be separated.

On 17 July 2015, at their extraordinary general meeting, the shareholders approved the appointment of Mr. Juan Lasala Bernad as executive director of the Company for a period of four years, as stipulated in the articles of association. As a result of this appointment, the number of directors has increased to 12. This is within the limit established in article 20 of the Company's articles of association, which stipulates a minimum of 9 and a maximum of 13 board members.

At its meeting on 28 July 2015, the board of directors unanimously approved the appointment and agreed to jointly and unselectively delegate all of the board of directors' powers that may be delegated pursuant to the law and the articles of association.

The Company has established a transitional period of six to nine months ending on the date of the shareholders' general meeting for 2016, with full segregation of duties between the chairman of the board and the managing director.

The remuneration of the board of directors includes fixed annual remuneration, allowances for attending board meetings, remuneration for work on the board of directors' committees and specific annual remuneration both for the chairs of the committees and the coordinating independent director.

The total amounts accrued by the members of the Parent's board of directors in 2015 and 2014 were Euros 2,653 thousand and Euros 2,387 thousand, respectively. Details are as follows:



| _ | 2015 | 2014 |
|---|-------|-------|
| Total remuneration for members of the board of directors | 1.916 | 1.788 |
| Directors' remuneration in respect of executive duties ⁽¹⁾ | 737 | 599 |
| | | |
| Total | 2.653 | 2.387 |
| | ===== | ===== |

⁽¹⁾ At 31 December this includes fixed and variable annual remuneration accrued during the year.

The increase on the prior year is primarily due (in an amount of Euros 244 thousand) to the aforementioned segregation of duties, whereby the remuneration for the new managing director, as both a member of the board and the Company's chief executive, was included from 28 July. To a lesser degree, the rise is also attributable to the increase in the number of members of the board's two committees from four to five, with the aim of increasing directors' involvement in the board's committees.

A breakdown of this remuneration by type of director at 31 December 2015 and 2014, in thousands of Euros, is as follows:

| | 2015 | 2014 |
|--------------------------------|-------|-------|
| | | |
| Type of director: | | |
| Executive directors | 951 | 746 |
| External proprietary directors | 488 | 483 |
| External independent directors | 1,214 | 1,158 |
| | | |
| | | |
| Total remuneration | 2,653 | 2,387 |
| | ===== | ===== |
| | | |

The remuneration accrued by individual members of the Company's board of directors in 2015, in thousands of Euros, by components and directors, is as follows:



| | | | Allowances | | Chairperson of committee or board and | | | |
|---|----------------|-----------------|---------------|------------------|---|------------------|-------------------|-------------------|
| | | | for attending | | coordinating | | | |
| | <u>Fixed</u> | <u>Variable</u> | <u>board</u> | <u>Committee</u> | independent | Other (4) | | |
| | remuneration i | remuneration | meetings | <u>work</u> | director | remuneration (4) | <u>Total 2015</u> | <u>Total 2014</u> |
| Mr. José Folgado Blanco | 530 | 157 | 16 | 0 | 0 | 4 | 707 | 746 |
| Mr. Juan Lasala Bernad | 160 | 50 | 8 | 0 | 0 | 26 | 244 | 0 |
| Ms. María de los Angeles Amador Millán | 131 | 0 | 16 | 15 | 0 | 0 | 162 | 175 |
| Mr. Fernando Fernández Méndez de Andés | 131 | 0 | 16 | 28 | 0 | 0 | 175 | 175 |
| Ms. Paloma Sendín de Cáceres | 131 | 0 | 16 | 28 | 7 | 0 | 182 | 190 |
| Ms. Carmen Gómez de Barreda | 131 | 0 | 16 | 28 | 15 | 0 | 190 | 190 |
| Ms. María José García Beato ⁽²⁾ | 131 | 0 | 16 | 28 | 0 | 0 | 175 | 152 |
| Ms. Socorro Fernandez Larrea ⁽²⁾ | 131 | 0 | 16 | 28 | 0 | 0 | 175 | 95 |
| Mr. Antonio Gómez Ciria ⁽²⁾ | 131 | 0 | 16 | 28 | 0 | 0 | 175 | 95 |
| Mr. Santiago Lanzuela Marina ⁽²⁾ | 131 | 0 | 16 | 3 | 0 | 0 | 150 | 61 |
| Mr. Francisco Ruíz Jiménez ⁽¹⁾ | 117 | 0 | 16 | 25 | 0 | 0 | 158 | 171 |
| Mr. Jose Luis Feito Higueruela | 115 | 0 | 16 | 16 | 8 | 0 | 155 | 0 |
| Mr. Jose Angel Partearroyo Martin ⁽¹⁾⁽²⁾ | 3 | 0 | 2 | 0 | 0 | 0 | 5 | 64 |
| Other board members ⁽³⁾ | 0 | 0 | 0 | 0 | 0 | 0 | 0 | 273 |
| Total remuneration accrued | 1,973 ===== | 207 | 186 ===== | 227 ===== | 30 | 30 | 2,653 ===== | 2,387 ===== |

 $^{^{(1)}}$ Amounts received by Sociedad Estatal de Participaciones Industriales (SEPI).

The executive chairman's remuneration includes the fixed and variable annual components corresponding to the role as the Company's chief executive and the fixed remuneration for being a member of the board of directors.

The executive chairman's variable remuneration is equal to 50% of his fixed remuneration as chief executive. However, from 28 July 2015, following the aforementioned segregation of duties and during the transitional period, the chairman's annual variable remuneration — in accordance with the remuneration policy for directors approved by the shareholders at their general meeting on 15 April 2015, and the agreements adopted by the board of directors at their meeting on 12 June 2015 — is 25% of his fixed remuneration, accruing at this rate from that date.

The managing director's remuneration also includes the fixed and variable annual components corresponding to executive duties and the fixed remuneration for being a member of the board of directors. In both cases, remuneration is accrued from the date of appointment to year end.

The chairman's contract was proposed by the Corporate Responsibility and Governance Committee and approved by the Company's board of directors in March 2012. The managing director's contract was proposed by the Appointments and Remuneration Committee and approved by the Company's board of directors on 28 July 2015. In line with standard market practices, both contracts consider termination benefits equal to one year's salary in the event that labour relations are terminated due to dismissal or changes of control.

In addition, as is customary in such cases, as a result of his appointment as managing director, Mr. Juan Lasala Bernad's existing employment contract has been suspended. Should the employment contract be terminated, he would accrue the remuneration due at the date of suspension as an indemnity. For

 $^{^{(2)}}$ The variation on 2014 is due to new appointments to the board in 2014 and 2015 or to committee work.

⁽³⁾ Members who left the board in 2014.

⁽⁴⁾ Includes the cost of employee benefits forming part of the remuneration of the chairman and managing director, such as life insurance.



this purpose, his tenure at the Company on the date he was appointed managing director (14 years) would be taken into consideration, in accordance with prevailing employment legislation.

Annual variable remuneration is set by the Appointments and Remuneration Committee of the Parent at the start of each year, using predetermined quantifiable and objective criteria. The targets are in line with the strategies and actions established in the Company's strategic plan and the degree of compliance is assessed by the committee.

The Company has taken out life insurance policies for the executive directors, who are the beneficiaries in the event of disability. The beneficiaries in the event of death would be their heirs. The insured sum in each of the policies is Euros 500 thousand. The premiums paid by the Company are included in the other remuneration column and amount to Euros 5 thousand in 2015.

The Parent's Appointments and Remuneration Committee has considered various long-term incentive plans to be used as a management tool and mechanism for compliance with the new Strategic Plan. As a result of this work, at its session held on 17 February 2015 the committee approved a directors' remuneration scheme for 2014-2019. This scheme includes the chairman and managing director, although in the case of the chairman the remuneration is only considered up to 28 July, the date on which the managing director was appointed. The amount to which the chairman is entitled in this regard must be evaluated by the Appointments and Remuneration Committee in the first quarter of 2016.

Remuneration will be based on achieving the targets set out in the Group's Strategic Plan for this period and on meeting certain conditions. A minimum limit of 70% and maximum limit of 110% is established for evaluation of this scheme. Depending on the targets met, the total amount for the six-year period with 100% compliance would be 1.8 times the annual fixed remuneration. As in the case of annual targets, this scheme takes into account predetermined quantifiable and objective criteria, in line with the medium- and long-term outlook of the Group's strategic plan. These targets are set and assessed by the Appointments and Remuneration Committee. The Company's financial statements include a provision for accrual of this plan in December 2015.

At 31 December 2015 and 2014 no loans or advances have been granted to the members of the board of directors, nor have any guarantees been pledged on their behalf. The Group has no pension or life insurance obligations with the members of the board of directors at those dates, other than those previously mentioned, nor have any loans or advances been extended to board members.

In 2015 and 2014 the members of the board of directors did not engage in transactions with the Company or Group companies, either directly or through intermediaries, other than ordinary operations under market conditions.

Details of investments held by the members of the board of directors of the Company and their related parties, as defined in article 231 of the Spanish Companies Act, in the share capital of companies with identical, similar or complementary statutory activities to that of the Company at 31 December 2015, as well as the positions they hold and duties they carry out, and any activities they perform, on their own account or on behalf of third parties, that are identical, similar or complementary to the statutory activity of the Company, are included in Appendix II, based on the information received from the Company's directors.



23. MANAGEMENT REMUNERATION

In 2015 total remuneration accrued by senior management personnel amounted to Euros 740 thousand (Euros 729 thousand in 2014) and is recognised as personnel expenses in the consolidated income statement. These amounts include the variable annual remuneration accrued on a straight-line basis, on the assumption that the objectives set each year were met. After the fulfilment of these objectives has been assessed, the variable remuneration, adjusted to the actual fulfilment rate, is paid in the opening months of the following year.

The senior management personnel who have rendered services for the Group during 2015 are as follows:

| <u>Name</u> | <u>Position</u> |
|-----------------------------|--|
| Carlos Collantes Pérez-Ardá | General Manager of Transmission ⁽¹⁾ |
| Eva Pagán Díaz | General Manager of Transmission (2) |
| Andrés Seco García | General Manager of Operations ⁽³⁾ |
| Miguel Duvisón García | General Manager of Operations (4) |

- (1) Position held until 26 November 2015, continuing subsequently as Assistant General Manager.
- (2) Position held since 26 November 2015.
- (3) Left the Company on 18 November 2015.
- (4) Position held since 26 November 2015.

Euros 13 thousand of the total remuneration accrued by these senior managers consisted of contributions to life insurance and pension plans (Euros 16 thousand in 2014).

No advances have been extended to these senior managers at 31 December 2015 and 2014.

No loans have been extended to senior management personnel at 31 December 2015. At 31 December 2014 the outstanding balance of loans was Euros 218 thousand.

The Parent's Appointments and Remuneration Committee has considered various long-term incentive plans to be used as a management tool and mechanism for compliance with the new Strategic Plan. As a result of this work, at its session held on 17 February 2015 the committee approved a directors' remuneration scheme for 2014-2019. This scheme includes senior management personnel and remuneration is based on achieving the targets set out in the Group's Strategic Plan for this period and on meeting certain conditions. A minimum limit of 70% and maximum limit of 110% is established for evaluation of this scheme. Depending on the targets met, the total amount for the six-year period with 100% compliance would be 1.8 times the annual fixed remuneration for senior management personnel. As in the case of annual targets, this scheme takes into account predetermined quantifiable and objective criteria, in line with the medium- and long-term outlook of the Company's strategic plan. These targets are set and assessed by the Appointments and Remuneration Committee. The Company's financial statements include a provision for accrual of this plan at December 2015.

The contracts in place with serving senior management personnel do not include guarantee or golden parachute clauses, in the event of dismissal. In the event the employment relationship were terminated, the indemnity to which these managers would be entitled would be calculated in



accordance with applicable legislation. The contracts for these executives have been approved by the Appointments and Remuneration Committee and the board of directors has received notice thereof.

Senior managers who have not yet turned 60 are included in the Structural Management Plan implemented by the Company in 2015 (see note 4-I).

In 2015, in accordance with the terms of the employment contract, accrued expenses of Euros 914 thousand were recognised in relation to a senior manager leaving the Company. This amount includes the accrued fixed remuneration, annual variable remuneration and long-term remuneration for 2014-2019.

24. SEGMENT REPORTING

The principal activity of the Red Eléctrica Group is electricity transmission and operation of the electricity system in Spain, carried out through REE, which represents 93% of consolidated revenue and 94% of the Group's total assets (95% and 94%, respectively, in 2014). Other activities account for the remaining 7% of revenue and 6% of total assets (5% and 6%, respectively, in 2014). Consequently, the Group did not consider it necessary to provide information by activity or geographical segment.

25. INVESTMENTS IN JOINT ARRANGEMENTS

RTE and REE each hold a 50% investment in the INELFE joint arrangement, which has its registered office in Paris. Its statutory activity is the study and execution of interconnections between Spain and France that will increase the electricity exchange capacity between the two countries. Decisions are taken with the unanimous consent of the parties. RTE and REE both have rights to the assets and obligations for the liabilities of INELFE. The joint arrangement has therefore been classified as a joint operation.

The Group recognises the assets, including its interest in the jointly controlled assets, and the liabilities, including its share of the liabilities that have been incurred jointly in INELFE, in its consolidated annual accounts.

Due to the existence of contractual agreements under which decisions on relevant activities require the unanimous consent of both parties, the Group also has joint control of a temporary joint venture. The Group has classified the investments as joint operations because the parties have rights to the assets and obligations for the liabilities. The temporary joint venture has been formed to provide a dark fibre link, with an availability guarantee, between the Balearic Islands and the Mediterranean Coast of the Spanish mainland.

26. GUARANTEES AND OTHER COMMITMENTS WITH THIRD PARTIES AND OTHER CONTINGENT ASSETS AND LIABILITIES

The Company, together with REE, has jointly and severally guaranteed the private issue in the United States, by the Group company RBV, of bonds totalling US Dollars 430 million (US Dollars 500 million in 2014), and REF's Eurobonds programme for an amount of up to Euros 4,500 million at 31 December 2015 (Euros 3,500 million in 2014).



Furthermore, at 31 December 2015 and 2014 the Company and REE have jointly and severally guaranteed the Euro Commercial Paper Programme (ECP Programme) carried out by REF for an amount of up to Euros 1,000 million.

On 19 February 2015, REDESUR, TESUR and Scotia Sociedad Titulizadora S.A. created a securitisation trust to hold the REDESUR-TESUR trust assets, in order to back the obligations arising from the US Dollar 110 million bond issue.

At 31 December 2015 the Company has committed to invest Euros 3,600 thousand in a property in Tenerife during 2016. In 2014 the Company had no commitments to acquire buildings.

At 31 December 2015 the Group has extended bank guarantees to third parties in relation to its normal business operations, amounting to Euros 46,481 thousand (Euros 55,311 thousand in 2014).

27. ENVIRONMENTAL INFORMATION

During 2015 Group companies incurred ordinary expenses of Euros 18,957 thousand in protecting and improving the environment (Euros 19,852 thousand in 2014), essentially due to the implementation of environmental initiatives aimed at protecting biodiversity, fire prevention, slowing climate change, minimising pollution and safeguarding the countryside.

In 2015 the Parent also carried out environmental impact and monitoring studies in relation to its new electricity facilities. The costs incurred in these studies amounted to Euros 3,923 thousand (Euros 2,652 thousand in 2014).

The Group companies are not involved in any litigation relating to environmental protection or improvement that could give rise to significant contingencies. The Group companies received no environment-related grants in 2015 or 2014.

28. OTHER INFORMATION

KPMG is the main auditor of the annual accounts of the Group companies, except in the case of INELFE, which is audited by PricewaterhouseCoopers.

The total fees accrued for the audit services rendered to the Group companies in 2015 were Euros 245 thousand (Euros 191 thousand in 2014). Fees were also accrued for other assurance services performed by KPMG in Group companies totalling Euros 63 thousand (Euros 45 thousand in 2014).

Furthermore, in 2015 other companies directly or indirectly related to the main auditor accrued fees of Euros 66 thousand for professional advisory services (Euros 57 thousand in 2014).

29. EARNINGS PER SHARE

Details of earnings per share in 2015 and 2014 are as follows:



| | <u>2015</u> | <u>2014</u> |
|------------------------------------|-------------|-------------|
| Net profit (thousands of Euros) | 606,013 | 717,821 |
| Number of shares | 135,270,000 | 135,270,000 |
| Average number of own shares | 333,739 | 96,171 |
| Basic earnings per share (Euros) | 4.49 | 5.31 |
| Diluted earnings per share (Euros) | 4.49 | 5.31 |

At 31 December 2015 and 2014 the Group has not conducted any operations that would result in any difference between basic earnings per share and diluted earnings per share.

30. SHARE-BASED PAYMENT

Details of share-based payment at 31 December 2015 and 2014 are as follows:

| | | 2015 | | | 2014 | |
|------------|---------------|----------------|-----------|---------------|----------------|-----------|
| | | <u>Average</u> | Amount in | | <u>Average</u> | Amount in |
| | Number of | price | thousands | Number of | <u>price</u> | thousands |
| | <u>shares</u> | (Euros) | of Euros | <u>shares</u> | (Euros) | of Euros |
| Management | 456 | 78.88 | 36 | 597 | 60.20 | 36 |
| Employees | 21,285 | 78.88 | 1,679 | 18,379 | 66.59 | 1,224 |
| | ===== | ===== | ===== | ===== | ===== | ===== |
| TOTAL | 21,741 | 78.88 | 1,715 | 18,976 | 66.39 | 1,260 |

These shares have been valued at the listed price on the delivery date. All shares delivered were approved by the Parent's shareholders at the general meeting, and the related costs incurred have been recognised under personnel expenses in the consolidated income statement.

31. EVENTS AFTER 31 DECEMBER 2015

On 27 January, having obtained authorisation from the European Commission, the agreement signed on 4 December for the acquisition by Red Eléctrica Chile, SpA (RECH) of 50% of the share capital of Transmisora Eléctrica del Norte, S.A. (TEN) from the Chilean company E-CL, S.A., for an amount of US Dollars 218 million, was executed.

TEN is carrying out the Mejillones-Cardones project, primarily comprising the construction of a 500kV transmission line over a distance of 600 km in the north of Chile, connecting the country's Central Interconnected System with its Far North Interconnected System.



APPENDIX I

(Free translation from the original in Spanish. In the event of discrepancy, the Spanish-language version prevails.)

RED ELÉCTRICA GROUP
Details of investments at 31 December 2015 and 2014
(Expressed in thousands of Euros)

| Company | | 2015 centage | 2014 Percentage | | |
|--|--------|-----------------|--------------------|----------|--|
| - Registered office | | ership (1) | owner | | |
| - Principal activity | Direct | Indirect | Direct | Indirect | |
| | | | | | |
| ed Eléctrica Corporación S.A., Parent, incorporated in 1985. | | | | | |
| - Paseo Conde de los Gaitanes, 177. Alcobendas. Madrid. (Spain). | | | | | |
| - Management of the business Group; rendering of assistance or support services to investees and operation of the property | | | | | |
| owned by the Company. | | | | | |
| Fully consolidated subsidiaries | | | | | |
| AFKANA AFFANTA OAH (DFF) | 100% | | 4000/ | | |
| d Eléctrica de España, S.A.U. (REE) Paseo Conde de los Gaitanes, 177. Alcobendas. Madrid. (Spain). | 100% | - | 100% | - | |
| - Transmission and operation of the Spanish electricity system and management of the transmission network. | | | | | |
| d Eléctrica Internacional, S.A.U. (REI) | 100% | | 100% | | |
| Paseo Conde de los Gaitanes, 177. Alcobendas. Madrid. (Spain). | 100% | - | 100% | - | |
| International investments. Rendering of advisory, engineering, and construction services. | | | | | |
| - Performance of electricity activities outside the Spanish electricity system. | | | | | |
| ed Eléctrica Infraestructuras de Telecomunicación, S.A.U.(REINTEL) | 100% | | _ | _ | |
| Paseo Conde de los Gaitanes, 177. Alcobendas. Madrid. (Spain). | 10076 | | | | |
| Rendering of advisory, engineering, construction and telecommunications services. | | | | | |
| AFILIST LAND AND AND AND AND AND AND AND AND AND | 1000/ | | | | |
| ed Eléctrica Infraestructuras en Canarias, S.A.U (REINCAN) - Calle Juan de Quesada, 9. Las Palmas de Gran Canaria. (Spain). | 100% | - | - | - | |
| Construction of energy storage facilities in non-mainland and isolated systems. | | | | | |
| ed Eléctrica de España Finance, B.V. (RBV) | 100% | | 100% | | |
| · Hoogoorddreef 15. Amsterdam (Netherlands). | 100% | - | 100% | - | |
| Financing activities. | | | | | |
| Incorporated in 2003 in the Netherlands to issue debt on behalf of the Red Eléctrica Group. | | | | | |
| d Eléctrica Financiaciones, S.A.U. (REF) | 100% | - | 100% | _ | |
| Paseo Conde de los Gaitanes, 177. Alcobendas. Madrid. (Spain). | | | | | |
| Financing activities. | | | | | |
| dcor Reaseguros, S.A (REDCOR) | 100% | - | 100% | _ | |
| 26, Rue Louvigny. (Luxembourg). | | | | | |
| - Reinsurance activities. | | | | | |
| Incorporated in 2010 in Luxembourg in order to reinsure the risks of the Group companies, thereby guaranteeing better access to international reinsurance markets. | | | | | |
| ed Eléctrica Andina, S.A. (REA) | - | 100%(a) | - | 100%(a) | |
| - Av. Alfonso Ugarte № 536 Cercado. Arequipa (Peru). | | | | | |
| - Rendering of line and substation maintenance services. | | | | | |
| ed Eléctrica del Sur, S.A. (REDESUR) | - | 55%(a) | - | 55%(a) | |
| Juan de la Fuente, 453. Lima (Peru). | | | | | |
| · Electricity transmission and operation and maintenance of electricity transmission networks. | | | | | |
| ansmisora Eléctrica del Sur , S.A. (TESUR) | - | 55%(d) | - | 55%(d) | |
| Juan de la Fuente, 453. Lima (Peru). Electricity transmission and operation and maintenance of electricity transmission networks. | | | | | |
| | | 66 350((a) | | | |
| ansmisora Eléctrica del Sur 2, S.A. (TESUR 2) - Juan de la Fuente. 453. Lima (Peru). | | 66.25%(c) | - | - | |
| Electricity transmission and operation and maintenance of electricity transmission networks. | | | | | |
| | | | | | |
| ed Eléctrica Chile SpA (RECH) - Avenida El Golf nº40, piso 20. Comuna de Las Condes, Santiago (Chile) | - | 100%(a) | | | |
| - Avenida Et Goil 1140, piso 20. Comuna de Las Condes, Samiago (Chile) - Acquisition, holding, management and administration of securities. | | | | | |
| | | | | | |
| Proportionately consolidated companies | | | | | |
| | | | | | |
| terconexión Eléctrica Francia-España, S.A.S. (INELFE) | - | 50%(b) | - | 50%(b) | |
| Tour Initiale, 1 Terrasse Bellini – 92919 Paris La Défense Cedex. Paris (France). Study and execution of Spain-France interconnections. | | | | | |
| orday and execution of Spaniffication interconnections. | | | | | |
| | | | | | |
| | | | | | |
| | | | | | |
| | | | | | |

(a) Investment through Red Eléctrica Internacional, S.A.U.
(b) Investment through Red Eléctrica de España S.A.U.
(c) Espá investment through Red Eléctrica Internacional and 75% through REDESUR
(d) Investment in 2014 through Red Eléctrica Internacional S.A.U. and in 2015 through REDESUR



APPENDIX II

(Free translation from the original in Spanish. In the event of discrepancy, the Spanish-language version prevails.)

RED ELÉCTRICA CORPORACIÓN, S.A. Information on the members of the board of directors at 31 December 2015

| Board member | Direct or indirect interests held by the directors and their related parties in the share capital of companies with identical, similar or complementary statutory activities to that of the Company | Positions and duties of the members of the board of directors at companies outside the Red Eléctrica Group with identical, similar or complementary statutory activities to that of the Company |
|--|---|---|
| Mr. José Folgado Blanco | | |
| Mr. Juan Lasala Bernad | | |
| Mr. Santiago Lanzuela Marina | | |
| Mr. José Luis Feito Higueruela | | |
| Mr. Fernándo Fernández Méndez de Andés | | |
| Ms. Paloma Sendín de Cáceres | | |
| Ms. Carmen de Barreda Tous de Monsalve | | |
| Ms. María de los Ángeles Amador Millán | | |
| Ms. Socorro Fernández Larrea | | |
| Ms. María José García Beato | | |
| Mr. Antonio Gómez Ciria | | |
| Mr. José Ángel Partearroyo Martín | | |

The members of the board of directors have declared that they have no conflicts of interest as defined in article 229 of the Spanish Companies Act. None of the members of the board of directors or their related parties have carried out, on their own account or on behalf of third parties, any other activities that are identical, similar or complementary to the statutory activity of the Company



Red Eléctrica Group

Consolidated Directors' Report

2015

(Free translation from the original in Spanish. In the event of discrepancy, the Spanish-language version prevails.)



(Free translation from the original in Spanish. in the event of discrepancy, the Spanish-language version prevails.)

Contents

| 1. C | OMPANY POSITION | . 5 |
|-------|---|-----|
| 1.1. | ORGANISATIONAL STRUCTURE | . 5 |
| 1.2. | ACTIVITIES AND BUSSINES PERFORMANCE | . 8 |
| 2. BI | JSSINES PERFORMANCE | 12 |
| 2.1. | KEY FINANCIAL INDICATORS | 12 |
| 2.2. | ENVIRONMENTAL ISSUES AND PERSONNEL | 14 |
| 2.2.1 | . ENVIROMENTAL ISSUES | 14 |
| 2.2.2 | . PERSONNEL | 15 |
| 3. LI | QUIDITY AND CAPITAL | 17 |
| 4. RI | SK MANAGEMENT | 18 |
| RI | TTE PAYMENTS TO SUPPLIERS "REPORTING EQUIREMENT", THIRD ADDITIONAL PROVISION OF LAW 5/2010 OF 5 JULY 2010 | 19 |
| | GNIFICANT EVENTS OCCURING AFTER THE REPORTING | 19 |



| 7. | OUTLOOK 1 | <u>1</u> 9 |
|----|--|------------|
| 8. | RESEARCH, DEVELOPMENT AN INNOVATION (R&D&I) 2 | 20 |
| 9. | OWN SHARES 2 | 22 |
| 10 | OTHER RELEVANT INFORMATION 2 | 22 |
| 10 | .1. STOCK MARKET PERFORMANCE AND SHAREHOLDER RETURNS | |
| 10 | .2. DIVIDEND POLICY | 24 |
| 10 | .3. CREDIT RATING 2 | 24 |
| 10 | .4. EXCELLENCE AND CORPORATE RESPONSIBILITY 2 | 25 |
| 11 | .ANNUAL CORPOTATE GOVERNANCE REPORT 2 | 26 |



(Free translation from the original in Spanish. In the event of discrepancy, the Spanish-language version prevails.)

1. COMPANY POSITION

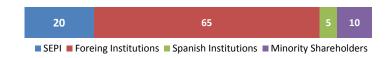
1.1. ORGANISATIONAL STRUCTURE

Corporate bodies

The board of directors and the shareholders are responsible for governing and managing the Red Eléctrica Group (hereinafter the Red Eléctrica Group) and its Parent, Red Eléctrica Corporación, S.A. (hereinafter REC).

The shareholders' general meeting is governed by the articles of association and the general meeting regulations, in accordance with the Spanish Companies Act. The ownership structure at the date of the 2015 shareholders' ordinary general meeting was as follows:

Ownership structure 2015 shareholders' meeting data



The board of directors has formed two permanent committees: the Audit Committee and the Appointments and Remuneration Committee, which are regulated by the articles of association and the regulations of the board of directors, as well as by all applicable corporate governance legislation.



The composition and powers of the board of directors and the various committees are as follows:

BOARD OF DIRECTORS

58.33% independent members

41.66% women (50% external directors)

Separation of the positions of Chairman of the Board and Chief Executive Office

Lead Independent Director

POWERS

Approval of the general strategies and policies of both the Company and the Group.

Group risk control.

Effective supervision of the management team.

Annual assessment of the quality and efficiency of the Board and functioning of its Committees.

AUDIT COMMITTEE

APPOINTMENTS AND REMUNERATION COMMITTEE

60% independent members 40% nominee 20% women Chairperson:

Independent

irector

Powers relating to:

Supervision of the process to prepare the Company's financial and economic information.

Supervision of internal control and risk management systems.

External auditor independence.

Compliance with legal provisions and internal regulations.

Powers regarding shareholder relations.

Appointment and rem

100% independent members

100% women Chairperson: Independent director **Powers relating to:**Appointment and removal of

directors.

Board and senior management remuneration policy.

Compliance with director duties.

Management of the Board assessment process.

Information, supervision and proposals in relation to corporate governance and responsibility.

Preparation of the gender diversity report that is submitted to the Board for approval.

In July 2015, REC's board of directors proposed to the shareholders – at a specially convened extraordinary general meeting – that the positions of Chairman of the Board and Chief Executive be separated, also proposing the appointment of Juan Lasala Bernad as Executive Director. The two motions were passed, with votes in favour from 99% of the shareholders, compared to the required quorum of 58%.

A transitional period was established that will end, at the latest, on the date of the shareholders' ordinary general meeting in 2016, resulting in full segregation of duties between the positions of Chairman of the Board and Managing Director. After the meeting, the Chairman of the Board of Directors will only have the responsibilities inherent in that position.

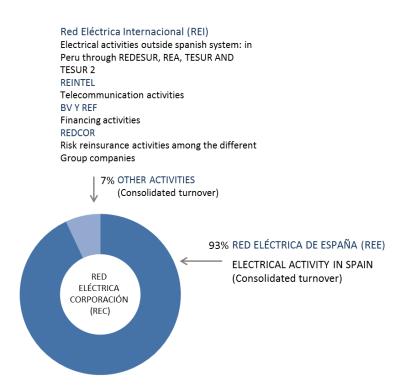
The position of Coordinating Independent Director – created in 2013 – has been maintained, with the primary task of organising the common positions of executive directors, in particular independent directors, and acting as a liaison between holders of such positions and the Chairman of the Board, the Board itself and its committees.

The Annual Corporate Governance Report, which is attached hereto, contains detailed information regarding the composition and operation of the governing bodies of the Parent.



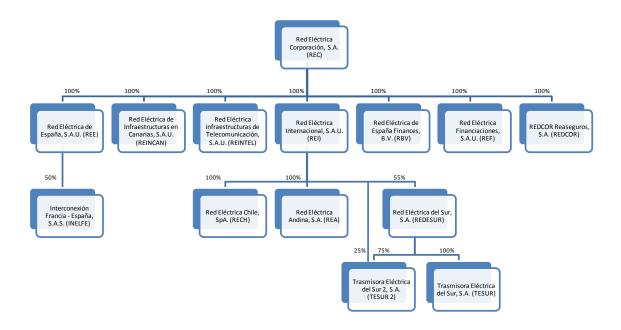
Composition of the RED ELÉCTRICA Group

The Red Eléctrica Group's principal activity is electricity transmission and system operation in Spain via Red Eléctrica de España S.A.U. (REE), which generates 93% of the consolidated revenues and 94% of the Group's total assets (95% and 94%, respectively, in 2014). Other activities together account for the remaining 7% of revenues and 6% of total assets (5% and 6%, respectively, in 2014). It was therefore not considered relevant to provide information by segment of activity or geographic area. The Group is present in six countries (Spain, Peru, Chile, the Netherlands, Luxembourg and France).



During 2015, there were changes in the consolidated Group, as described in note 2f. At 31 December 2015, the composition of the Group was as follows (for more information on the activities of each company, see Appendix I to the notes to the consolidated annual accounts):





1.2. ACTIVITIES AND BUSSINES PERFORMANCE

The Group carries out the aforementioned activities in Spain and abroad, most notably electricity transmission in Spain and Peru and rendering telecommunications services to third parties.

Role of transmission agent and system operator for the Spanish electricity system

The mission of Red Eléctrica de España, S.A.U. (hereinafter REE), as transmission agent and system operator for the Spanish electricity system, is that of ensuring that the Spanish electricity system functions correctly and guaranteeing the continuity and security of the electricity supply at all times. To this end, it oversees and coordinates the generation and transmission system and manages the development of the transmission network. The Company seeks to fulfil its mission while adhering to the principles of neutrality, transparency, independence and economic efficiency, so as to offer a secure, efficient and high quality electricity service to society as a whole.

The recent approval of the Plan for 2015-2020 provides the required certainty to implement the Investment Plan.

Reference unit values for investment (remuneration standards) were approved by the Ministry of Industry, Energy and Tourism on 11 December 2015 (Order IET/2659/2015). As a result, the new remuneration framework for transmission provided in Royal Decree 1047/2013 will be applied from 1 January 2016.

In 2015, 414 km of new lines came into service, bringing the total for the national transmission network to approximately 43,000 km at year end. Transformation capacity was also increased by 605 MVA to a national total of 84,544 MVA.



The most significant initiatives in terms of development and renewal of the transmission network, by major works or axes, were as follows:

- Asturias-Galicia Link: the purpose of this axis is to ensure security and quality of supply
 throughout the north axis, connecting the north of Galicia and the west of Asturias to
 address forecast consumption in the region and facilitate evacuation of energy
 generated by new facilities by incorporating 361 km of lines, 46 substation bays and 3
 transformers. A large portion of this axis entered into service before 2011. In 2015,
 work continued on the Boimente-Pesoz line, which is expected to start operating in
 2016.
- Torrent Axis: the purpose of this axis is to connect Ibiza and Mallorca and, in the
 future, to increase the voltage on Ibiza from 66 kV to 132 kV. The axis has a 3.7 km
 line, 23 substation bays, 2 transformers and 6 reactors. In 2015, the Torrent substation
 entered into service.
- Baix Llobregat Axis: the purpose of this axis is to power the high-speed train between
 Madrid and Barcelona, improve Barcelona's electricity supply, reinforce the mesh of
 the 220 kV network in the Baix Llobregat area of the province of Barcelona and
 support the power supply for the high-speed train between Barcelona and the border
 with France. The axis has an 18.8 km line and 8 substation bays. In 2015, the Nudo
 Vario-Zal line entered into service.
- Aragón-Levante line: this line was created to connect the Aragón, Fuendetodos, Muniesa, Mezquita and Morella substations, enabling wind power generated by the new facility to be evacuated and reinforcing the mesh of the transmission network with 414 km of lines, 31 substation bays and a transformer. In 2015, the Morella substation entered into service.
- Santa Ponsa Axis: the purpose of this axis is to reinforce the interconnection of the Balearic Islands and the mainland, and the transmission network on Mallorca. The axis has a 4.7 km line, 39 substation bays, 4 transformers and 2 reactors. In 2015, the 132 kV facility for the Santa Ponsa substation came into service. As a result the axis is fully operational.

Actions to reinforce international and inter-island interconnections included the following:

Interconnections with France: REE is planning three new interconnections with France
in order to increase the transmission capacity to Europe through this country. One of
the interconnections will link Spain and France through the Bay of Biscay and the other
two through the central Pyrenees. All of these facilities are expected to enter into
service after 2020.

These projects are being carried out in conjunction with Réseau de Transport d'Électricité (RTE) through the French company INELFE, in which the Spanish and French transmission system operators each have a 50% stake, and have been classified as a priority by the European Union.



- Inter-island interconnections: the main goal of the Mallorca-Ibiza interconnection is to put an end to the present isolation of Ibiza in electricity terms, as well as to enable system cost savings and encourage competition in energy generation on the islands. This new link reinforces the electrical integration of the Balearic Islands and the Spanish mainland and is essential to guarantee a reliable supply of energy to the archipelago. In 2015, cable 1 of the Mallorca-Ibiza link was laid (125.6 km). Other interisland interconnection projects are also underway to connect Mallorca-Menorca, Ibiza-Formentera and Lanzarote-Fuerteventura.
- Other facilities that entered into service in 2015 include: the Morella-Mudéjar line (51 km), the Plasencia input/output line (29.9 km), the Penagos-Güeñes line (21.9 km), and a number of 400, 220, 132 and 66 kV substations.

The most notable events in 2015 were as follows:

- Mainland energy demand closed the year at 248,025 GWh, up 1.8% on 2014.
 Corrected for the effect of working patterns and temperatures, the rise in demand attributable primarily to the economic activity was 1.6%, confirming a change of trend from the prior year, when there was a drop of 0.1%.
- Maximum instantaneous power was recorded on Wednesday 4 February at 19:56 hours, at a rate of 40,726 MW. This is up 4.6 % on the maximum for the prior year, but 10.4% lower than the record of 45,450 MW reached on 17 December 2007. Peak demand in terms of time was also posted on 4 February (between 20:00 and 21:00 hours) at 40,324 MWh, 10.1% below the record reached in 2007.
- Installed capacity on the mainland has increased slightly on the prior year, ending 2015 at 100,966 MW, up 394 MW (0.4%) on December 2014. The largest changes were recorded in fuel gas, with a 506 MW drop in capacity as a result of the closure of the Foix plant; and in hydro, with a 868 MW increase, primarily as a result of the La Muela II plant entering into service. The capacity of other technologies either did not vary or changed only insignificantly.
- In 2015 the auctions for the rendering of the 2016 interruptibility service were successfully completed. Specifically, the country's major industrial players competed to be assigned the service in auctions that awarded 2,890 MW of interruptible resources for 2016.
- In 2015, renewable energy's percentage contribution to total energy generation in the electricity system declined to 36.9% (42.8% in 2014).
- Electricity exchanges through the mainland-Balearic Islands link resulted in a net balance of exports to the islands of 1,333 GWh (2.7% more than in 2014), covering 23% of their demand.
- At the 2015 year end, total annual demand for electricity in non-mainland systems had increased by 2.0% on the prior year. By systems, demand rose by 3.7% in the Balearics, 1% in the Canary Islands and 1.7% in Melilla, but declined by 3.2% in Ceuta.



- Once again, international electricity exchanges resulted in a net export balance, reaching 133 GWh in 2015, despite dropping by approximately 96% on the prior year.
- Exports amounted to 15,089 GWh (15,716 GWh in 2014) and imports totalled 14,955 GWh (12,310 GWh in 2014).

Telecommunications business

The Group's telecommunications business primarily operates in Spain, doing so through the subsidiary Red Eléctrica Infraestructuras de Telecomunicación, S.A.U. (REINTEL).

REINTEL is the RED ELÉCTRICA Group company responsible for operating telecommunications networks and rendering telecommunications services to third parties.

REINTEL was incorporated on 29 June 2015 through a partial spin-off of the telecommunications business previously operated by Red Eléctrica Internacional, S.A.U. (REI).

REINTEL is a neutral provider of telecommunications infrastructure. Its principal activity is leasing dark fibre and associated infrastructure, enabling telecommunications operators to render services to their customers. REINTEL has a fibre optic network in excess of 33,000 km rolled out over the electricity transmission grid and the railway network.

No significant events were recorded in 2015 that could influence the performance of the business. However, 2015 is the first year to reflect the impact of the twelve months of activity since the award of the 20-year concession of the rights to use and operate the fibre optic network not used for railway services, and related infrastructure, owned by Adif-Alta Velocidad. This transaction was executed on 20 November 2014.

International business

The Red Eléctrica Group's international business has mainly been carried out through its subsidiaries REDESUR and TESUR, which manage transmission infrastructure in Peru.

In 2015, REDESUR and TESUR's management excellence and their commitment to satisfying stakeholders allowed them to offer a transmission service with maximum availability, while supporting development in their operating environment.

For REDESUR, consolidation of the Integrated Management System (IMS) has allowed the company to continue delivering excellent operating standards, with a network availability factor of 99.83% in 2015 and an average of 99.79% for the past five years.

In addition, TESUR is in the initial operating stage of the 30-year concession awarded in 2010, after the 220 kV Tintaya-Socabaya transmission line started operating commercially in mid-2014. In this period, the availability factor for TESUR's network was 99.84%.

REA renders maintenance services for the REDESUR and TESUR facilities. Furthermore, in 2015 REA completed all of the tasks required to implement the special projects undertaken by REDESUR and pending actions relating to TESUR facilities. The company also carried out



facilities maintenance and supervised work for other clients, consolidating its position in southern Peru as a leading provider of such services.

In 2015, new projects contributed to expanding the Red Eléctrica Group's international business, enabling controlled low-risk diversification.

On 12 February 2015, Red Eléctrica Internacional S.A.U., in consortium with AC Capitales, was awarded the concession of the 115km/220kV Azángaro-Juliaca-Puno line and associated substations in Peru. This project involves the design, construction, operation and maintenance of the line for 30 years and the expected investment is USD 70 million. To carry out the project and commercially operate this concession, the company Transmisora Eléctrica del Sur 2 has been incorporated.

On 16 December 2015, REI was awarded the concession of the 128km/220kV Montalvo-Los Héroes line and associated substations, also in southern Peru. This project involves the design, construction, operation and maintenance of the line for 30 years and expected investment of approximately USD 40 million.

On 19 November 2015, REI acquired 100% of Red Eléctrica Chile, SpA (RECH), whose principal activity will consist of acquiring, holding, administering and managing the Group's interests in Chile. The company's share capital amounts to US Dollars 110 million, uncalled at 31 December 2015.

On 4 December 2015 Red Eléctrica Chile, a subsidiary of REI, and the Chilean company E-CL, a subsidiary of ENGIE, signed an agreement whereby Red Eléctrica Chile will acquire 50% of the share capital of Transmisora Eléctrica del Norte (TEN), owned by E-CL, for an amount of US Dollars 218 million. This acquisition will allow the two companies to jointly invest in the construction and commercial operation of the Mejillones-Cardones transmission line in Chile, which is being developed by TEN. The project, which is already in the construction stage, forms part of Chile's backbone transmission system, comprising a 500kV line spanning a distance of 600 km, connecting the Central Interconnected System (SIC) and the Far North Interconnected System (SING). As a result of this acquisition, the Red Eléctrica Group has started operating in Chile and consolidated its position in the border regions of northern Chile and southern Peru.

From a financial management perspective, an important milestone was reached in 2015. In April the first issue of REDESUR-TESUR bonds was carried out, through a securitisation structure, for an amount of US Dollars 110 million (US Dollars 70 million at 15 years and US Dollars 40 million at 28 years). It was the first issue of bonds in Peru through a fund comprising two cross-guaranteed concessions and also the first longer-term corporate issue on the local market.

2. BUSSINES PERFORMANCE

2.1. KEY FINANCIAL INDICATORS

Revenue for 2015 amounted to Euros 1,938.9 million, up by 5.0% on the prior year. This increase reflects a rise in transmission revenue as a result of the facilities that started operating in 2014. It also includes revenue from telecommunications services amounting to



Euros 83.5 million and resulting from the rights to use and operate Adif's fibre optic network for the full year, whereas in the prior year the rights were only reflected for a month and a half, as the agreement was signed in November 2014.

EBITDA amounted to Euros 1,458.4 million, up 5.3% on the prior year, of which approximately 50% was generated by the telecommunications business.

With regard to operating expenses:

- Costs of supplies and other operating expenses climbed by 5.9% in 2015. This
 item would have grown by just 1% excluding the expenses relating to the
 telecommunications business, reflecting the improvements achieved in terms of
 efficiency.
- **Personnel expenses** were 5.0% higher than in the prior year. Slightly more than half the increase is due to the trend in salaries and wages, reflecting the larger workforce. The remainder is a result of the rise in employee benefits and similar expenses.

The **headcount** was 1,763 at 31 December 2015, while the average workforce was 1,755 employees, representing an increase of around 1% on 2014.

EBIT amounted to Euros 989.0 million, 4.2% higher than in the prior year, due to an 11.1% rise in depreciation charges for non-current assets in relation to the facilities that started operating in 2014, including the new electricity interconnection with France, and the impact of amortisation of the rights to use and operate Adif's fibre optic network.

The **net finance cost** amounted to Euros 159.3 million, compared to Euros 95.7 million recognised in the same period of the prior year, which included the positive impact of Euros 52.3 million arising from the indemnity received from the Bolivian government in relation to the nationalisation of TDE. Eliminating this effect, the net finance cost would have been Euros 11.3 million lower than in the prior year, primarily due to a lower balance of capitalised borrowing costs.

As a result, **profit for the year** was Euros 606.0 million, 15.6% lower than in the previous year. Eliminating the non-recurrent items included in 2014, the aforementioned indemnity for TDE and the Euros 106.1 million impact of applying the tax reform under Income Tax Law 27/2014, the result for the year would have been 8.3% higher.

The **investments** carried out by the Group in 2015 amounted to Euros 447.8 million, of which Euros 410.7 million was used to develop the national transmission network and Euros 12.0 million was invested in energy storage in the Canary Islands. Investments in 2015 were 53.2% lower than in the prior year, as 2014 also included the acquisition of the rights to use and manage Adif's fibre optic network, in an amount of Euros 433.7 million.

Dividends paid with a charge to the prior year's profit totalled Euros 404.8 million, equivalent to Euros 3 per share.

At the end of 2015, 89% of the Group's **financial debt** is non-current. In terms of interest, 85% is fixed-rate and the remaining 15% is variable-rate. In 2015, the average cost of the Group's financial debt was 3.20%, compared to 3.49% in the prior year.



Lastly, the Red Eléctrica Group's **equity** amounted to Euros 2,760.6 million, 8.2% higher than at the end of 2014, primarily as a result of the profit for the year less the corresponding distribution of dividends.

| Financial indicators (millions of Euros) | 2014 | 2015 | Δ% |
|---|----------|----------|--------|
| Revenue | 1,846.7 | 1,938.9 | 5.0% |
| EBITDA | 1,385.4 | 1,458.4 | 5.3% |
| EBIT | 949.2 | 989.0 | 4.2% |
| Net profit | 717.8 | 606.0 | -15.6% |
| ROE (PAT/Equity) | 28.1% | 22.0% | -28.8% |
| Cash flows from operating activities | 512.0 | 1,326.1 | 159.0% |
| Distribution of dividends | 343.8 | 404.8 | 17.7% |
| Equity | 2,552.5 | 2,760.6 | 8.2% |
| Gearing | 67.9% | 64.0% | -5.7% |
| Investments | 957.6 | 447.8 | -53.2% |
| Total assets | 10,558.0 | 10,597.9 | 0.4% |
| Debt service coverage ratio (Net debt/EBITDA) | 3.90 | 3.36 | -13.7% |

2.2. ENVIRONMENTAL ISSUES AND PERSONNEL

2.2.1. ENVIROMENTAL ISSUES

The Group carries out its activities in accordance with strict environmental criteria incorporated into and enforced through the Group's environmental policy.

The commitment to the environment originates from Group management, which defines the environmental policy (reviewed and approved in October 2014) and implements measures to comply with environmental requirements. The General Manager of Transmission at REE has been appointed as the specific representative of the Environmental Management System, which is ISO 14001 certified.

The involvement of all of the organisational units and the commitment of all of the Group's employees are essential to the implementation of this system. A specific environmental department therefore exists to provide technical support.

The main environmental challenges facing the Group are as follows:

- Ensuring that facilities are compatible with the environment, selecting layouts and locations to minimise environmental impact. Its application of preventative and corrective measures and strict environmental criteria in all stages of activity means that the potential impact on the environment is immaterial.
- Ensuring the protection and conservation of biodiversity, to which end a specific strategy has been implemented covering the following areas of action: protection



of fauna and flora (particularly birdlife), fire prevention and development of conservation projects.

Contributing to the fight against climate change, which has led the Group to define
its climate change strategy (reviewed and approved in May 2014) and action plan
to reduce emissions (approved in May 2015). Various measures have been
implemented concerning energy savings and energy efficiency, primarily in relation
to sustainable transport and reducing electricity consumption.

Ordinary expenses incurred by the Group in 2015 in relation to the protection and improvement of the environment amounted to Euros 18,957 thousand. In addition, investment in environmental actions totalled approximately Euros 3,857 thousand in 2015.

2.2.2. PERSONNEL

The Human Resources master plan (2014-2018), linked to the Strategic Plan and the Corporate Responsibility Plan, enables corporate targets to be achieved in a setting of commitment and good social relations. All of the actions and projects contained in the plan are founded on the principles of efficiency, equal opportunities, achieving full potential and work-life balance, respect for diversity, and fair and individual treatment of all of the professionals within the Group.

The Human Resources master plan is based on four pillars: strategic business partners, management excellence, talent management and leadership in health and safety. The effectiveness of the plan is monitored through human resources scorecards and regular climate and satisfaction surveys. The plan is reviewed and updated annually to include proposed improvements and suggestions.

Stable, high quality employment

A highly qualified, motivated and committed team is key to the Group fulfilling its responsibilities and addressing the challenges and key actions of the coming years.

At the end of 2015, the Group's workforce comprised 1,763 professionals, having grown by 1.2%.

Variations in the average and final headcount in 2014 and 2015 were as follows:

| | 2014 | 2015 | Δ% |
|-------------------|-------|-------|-------|
| Average headcount | 1,737 | 1,755 | 1.0% |
| % Men | 77.1% | 77.9% | 1.1% |
| % Women | 22.9% | 22.1% | -3.6% |
| Final headcount | 1,742 | 1,763 | 1.2% |



We have continued to work on enhancing our global remuneration and incentives package so that it attracts and motivates people. Fair, internally equitable and externally competitive, it recognises and respects diversity and encourages professional development and the desire to excel. A remuneration package has been implemented for the management team comprising deferred variable remuneration and remuneration tied to management objectives.

In 2015, as part of the integral talent management model, we have worked to increase the internal employability of our personnel during their tenure, through integration, development and mobility programmes.

Red Eléctrica is placed 21st in the 2015 Merco Talento ranking.

Diversity and integration

During 2015, we have continued to undertake actions to increase representation of women in positions traditionally occupied by men

The equality grant received by the company from the Ministry of Health, Social Services and Equality was renewed in 2015.

The Group took a significant step forward in 2015 with its strategy for integration of disabled professionals, by approving a Management Model. The Model and Action Plan for its roll-out were approved in early 2015.

In 2015, a Workforce Ageing Management Plan was approved, along with an associated Action Plan, allowing for integral, sustainable and comprehensive management of workforce ageing, as part of the Group's strategy.

Talent management

In 2015, the Global Knowledge Management Model designed in 2014 was developed, accompanied by the methodological and practical support of a White Paper. The model was finalised with the design and approval of an associated action plan that will be implemented from 2016 onwards.

The Group's Corporate Academy (ECRE) has continued to consolidate its position as a unified channel for management of knowledge and in-company business training, drawing on in-house instructors and experts from across the various company units.

All employees are assessed annually in terms of skills, commitment and contribution. In 2015, assessment of all employees' digital skills was included in the model, supporting the digital transformation in the company. The multi-level assessment of the management team has also been extended to include lateral assessment by processes.

Dialogue and transparency

Providing information and promoting internal dialogue are the key objectives of internal communication, supporting fulfilment of targets through the company's professionals.



Face to face communication has been a key tool in publicising strategies, policies and objectives. In 2015, the focus was on the code of ethics, healthy working conditions and corporate responsibility.

The new miRED intranet was the main addition to internal channels, focusing on shared communication between all of the organisation's units and collaborative spaces to connect people and promote dialogue.

The 2015 edition of the climate survey saw a very significant increase in participation (91%), providing detailed feedback on key issues relating to human resource management.

Health and safety

The Red Eléctrica Group aims to cut down on occupational accidents and ensure continuous, ongoing improvement to levels of health and safety among its employees and the employees of suppliers collaborating or working at the company's facilities.

Although levels of inspection and control of activities at facilities improved in 2015, regrettably there were two fatal accidents during work carried out by employees of suppliers.

Work-life balance

Developments in recent years in the work-life balance model have enabled REE to enhance its HR management strategy. The challenge lies in being able to assess, on a case-by-case basis, the dual demands placed on people (work-personal life) in order to manage the work-life balance more flexibly, based on a mutual commitment between the company and its people, with a view to enhancing wellbeing and quality of life.

3. LIQUIDITY AND CAPITAL

The RED ELÉCTRICA Group's liquidity policy has been designed to ensure payment obligations are met, by diversifying how financing requirements are covered and when debt matures.

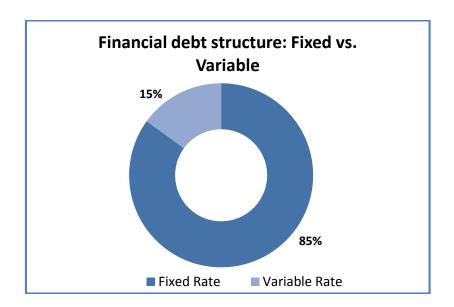
The Group's liquidity position is essentially based on robust cash flow generation, primarily through regulated activities. Coupled with appropriate management of collection and payment periods and current financial capacity through short and long-term credit facilities, this allows the Group to prudently manage its liquidity risk.

The undrawn balance on credit facilities at 31 December 2015 amounts to Euros 1,924.6 million.

The average maturity of the debt drawn down at the end of the year is 6 years.

The Group's traditional financial strategy has aimed to reflect the nature of its businesses, at all times adhering to legislation in force. The activities conducted by the Group are very capital-intensive, wherein investments mature over long periods. In addition, these assets are remunerated over long periods of time, meaning that financial debt is primarily long-term and fixed-rate.





The RED ELÉCTRICA Group's capital structure policy ensures a financial structure that optimises the cost of capital through a sound financial position, which balances the generation of value for shareholders with competitive costs of financing. Capital is periodically monitored through the gearing ratio, which in 2015 stood at 64%, compared to 67.9% in 2014. This ratio is calculated as net financial debt divided by equity plus net financial debt.

To maintain and adjust the capital structure, the Company can adjust the amount of dividends payable to shareholders, reimburse capital or issue shares.

4. RISK MANAGEMENT

The Group has implemented a Comprehensive Risk Management System, which aims to ensure that any risks that might affect its strategies and objectives are systematically identified, analysed, assessed, managed and controlled, according to uniform criteria and within the established risk levels, in order to facilitate compliance with the strategies and objectives of the Group. The Comprehensive Risk Management Policy and General Comprehensive Risk Management and Control Procedures approved by the board of directors are based on the COSO II (Committee of Sponsoring Organizations of the Treadway Commission) Enterprise Risk Management Integrated Framework.

The main risks identified as regards REE achieving its objectives are regulatory risk, as the Group's main business lines are subject to regulations, operational risk, mainly relating to electricity system servicing activities, financial risk and environmental risk.

The Risk Control System also includes financial risk management. The policies covering each type of risk are detailed in note 14 to the accompanying annual accounts.



LATE PAYMENTS TO SUPPLIERS "REPORTING REQUIREMENT", THIRD ADDITIONAL PROVISION OF LAW 15/2010 OF 5 JULY 2010

In accordance with the Spanish Accounting and Auditing Institute (ICAC) resolution of 29 January 2016 regarding the information that must be disclosed in the notes to annual accounts on average payment periods to suppliers in commercial transactions, the average payment period to suppliers by the Spanish Group companies was 50.06 days at the 2015 year end.

The disclosures required by this resolution are contained in note 18 to the Group's consolidated annual accounts for 2015.

6. SIGNIFICANT EVENTS OCCURING AFTER THE REPORTING PERIOD

On 27 January, having obtained authorisation from the European Commission, the agreement signed on 4 December for the acquisition by Red Eléctrica Chile, SpA (RE Chile) of 50% of the share capital of Transmisora Eléctrica del Norte, S.A. (TEN) from the Chilean company E-CL, S.A., for an amount of US Dollars 218 million, was executed.

TEN is carrying out the Mejillones-Cardones project, comprising the construction of a 500kV transmission line over a distance of 600 km in the north of Chile, connecting the country's Central Interconnected System with its Far North Interconnected System.

7. OUTLOOK

As the Parent of the Red Eléctrica Group, the Company will work to ensure that, through their activities, the Group companies contribute to fulfilment of the objectives laid down in the Group's Strategic Plan.

To this end, Group companies will be encouraged to conduct both their regulated and unregulated businesses, in Spain and abroad, in accordance with the principles defined, specifically focusing on the efficiency required by current conditions.

Implementation of the strategy, based on excellence, innovation and personal development, will allow the Group to maintain its current leadership in terms of the reliability and security of the electricity grids it operates and the excellent standards in other activities.

The Company remains committed to maximising value for its shareholders, offering an attractive dividend yield and contributing to a re-rating of its shares through efficient business management, analysing alternative means of generating value for shareholders.

The Group will therefore continue to seek the generation of long-term value, creating lasting, competitive advantages and improving our corporate reputation, whilst focusing on providing optimum service to society – the differentiating feature of the Company's management.

Outlook for regulated activities in Spain

The outlook for REE's regulated activities in Spain is primarily based on the following lines of action:



- Market integration and the sustainability of the electricity system, which justify
 maintaining the level of investment in the transmission network in coming years, in
 accordance with the new remuneration framework. The investment plan will focus on
 reinforcing the structure and mesh of the transmission network and developing
 interconnections with Europe and non-mainland systems.
- A goal of efficiency, maintaining REE's position as an international benchmark.
 Accordingly, the Company will review its main operating processes, promoting streamlined and flexible organisation that optimises the Company's profitability and the efficiency of the electricity grid in the mainland and non-mainland systems.
- Implementation of new regulated activities, such as storage of energy in the island systems as a tool to guarantee the security of the electricity system.

REE will apply a financial policy adapted to the new remuneration model for the transmission activity, ensuring that financial debt is diversified and its liquidity position can comfortably cover upcoming maturities, aiming for a financial structure that is as flexible as possible.

Outlook for telecommunication activities

The telecommunications activities carried out by REINTEL, as telecommunications infrastructure supplier, will focus on the backbone fibre network market, specifically the lease of dark fibre optic infrastructure associated with agents in the telecommunications sector. To this end, REINTEL will continue to implement its commercial plan and undertake the investments requested by customers, in order to generate greater revenues.

Furthermore, REINTEL will make progress on interconnecting rail and electrical fibre networks with the aim of offering new solutions to its customers, such as new redundant sources and access points, whilst continuing to uphold the high standard of service quality offered to its customers.

Outlook for the international business

As the Group company responsible for international activities, REI will continue to focus its efforts on strengthening its performance in countries where it is already present, specifically Peru and Chile.

Moreover, as a way of expanding its business base, REI will endeavour to execute projects or acquisitions that meet a number of geographical, strategic and financial criteria, so as to increase its international presence in both Latin America and other regions.

8. RESEARCH, DEVELOPMENT AN INNOVATION (R&D&I)

The new Technological Development Plan for 2016-2019 was given the green light in 2015. This Plan has been designed in line with the new Strategic Plan, setting out the targets and priorities for the medium and long term, and represents one of the pillars of the Integrated Innovation Strategy. The Plan was drawn up with the help of 245 experts from business, the scientific community and the Group.



In the international arena, the Group actively participated in the R&D&i Committee of ENTSO-E, and particularly in the publication of the R&D Application Report 2014, which set out to analyse how TSOs are applying the results obtained from the European R&D&i projects completed in recent years, and was very favourably received by the European Commission. Extensive efforts are also being made towards preparing the new R&D Monitoring Report 2015, which assesses compliance with ENTSO-E's R&D&i Plan; the Integrated Implementation Plan of R&I activities: 2016-2018, an R&D&i plan undertaken in conjunction with distributors within the framework of the European GRID+Storage project; and the new edition of the Implementation Plan 2016-2018, specifying the technological activities to be undertaken over the next three years as part of the ENTSO-E R&D&i plan.

In terms of European projects, REE coordinates BEST PATHS (BEyond the State-of-the-art Technologies for re-Powering Ac corridors & multi-Terminal HVDC Systems), as part of the Seventh Framework Programme. A total of 39 partners are participating in this project, including universities, technological centres, industry, electricity companies and European TSOs. 2015 saw the completion of e-HIGHWAY 2050 (optimal long-term planning of the Pan-European Transmission System). The recently approved MIGRATE project will be launched in 2016 as part of the Horizon 2020 work programme, with the aim of improving understanding of electricity system performance with massive integration of power electronic devices (generators, loads, HVDC connections, FACTS, etc.).

Within the area of national R&D&i support projects, work was completed on ESP-Líder (SSSC device for power flow control, installed in Torres del Segre) and PRICE (Joint Smart Grid Project in the Henares Corridor), promoting residential demand management, led by Iberdrola and Gas Natural Fenosa, and recipient of the European Electricity Grid Initiative Core Label in recognition of the project's alignment with the criteria and objectives laid down in the European Electricity Grid Initiative. Both projects were carried out with the support of the INNPACTO-FEDER programme. In 2015 work began on AMCOS-Stability Facts, a pilot device that can be used to control the main parameters that contribute stability to an isolated system (frequency control, continuous voltage control and buffering of power swings), financed by the Interconecta-FEDER programme.

Throughout 2015 advances continued to be made in proprietary R&D&i projects, such as the ALMACENA project to analyse the different operating models of an electrochemical storage system installed in Carmona (Seville), in collaboration with the Universidad de Sevilla, and research undertaken to support the PERFILA project, which seeks to improve the profiling methodology, based on a consumer panel equipped with smart meters. Specifically, the consumption profiles used during 2015 for consumers without hourly meters have for the first time incorporated information from the PERFILA project consumer panel.

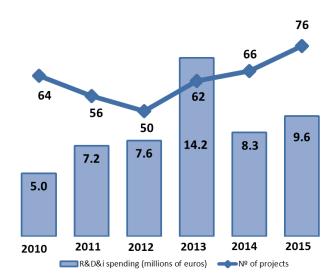
Notable achievements within the Group include completion of the flywheel project to stabilise the frequency of the Lanzarote-Fuerteventura electricity system, which was installed at the Mácher (Lanzarote) substation and brought into system operations; the smart asset maintenance system (SAMS); and the installation of an automatic forest fire detection system on overhead power cables.

The most noteworthy of the numerous projects carried out during 2015 were aimed at preserving the environment, such as the project to plant Neptune Grass (posidonia oceanica) seeds; improving energy efficiency and cutting electricity consumption (addition of Peltier cells



for the purposes of cooling the substation cabinets); and starting development of a more sustainable, safe and smart power transformer prototype, in collaboration with a globally renowned industrial partner.

Overall, work was carried out on 76 R&D&i projects during 2015, at a total cost of Euros 9.6 million, an increase of more than 16% on the prior year.



9. OWN SHARES

In order to provide investors with adequate levels of liquidity the Company acquired 2,097,449 shares with a total par value of Euros 4.2 million and a cash value of Euros 156.3 million in 2015. A total of 1,807,465 shares were sold, with an overall par value of Euros 3.6 million and a cash value of Euros 136.8 million.

At 31 December 2015 the Company held 437,187 own shares, representing 0.32% of its share capital. These shares had an overall par value of Euros 874 thousand (see note 10 to the accompanying consolidated annual accounts) and a market value of Euros 33,711 thousand.

The Parent has complied with the requirements of article 509 of the Spanish Companies Act, which provides that the par value of acquired shares listed on secondary markets, together with those already held by the Parent and its subsidiaries, must not exceed 10% of the share capital. The Company's subsidiaries do not hold own shares or shares in the Company.

10. OTHER RELEVANT INFORMATION

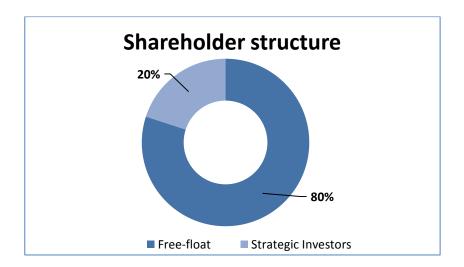
10.1. STOCK MARKET PERFORMANCE AND SHAREHOLDER RETURNS

All of the shares in REC, the Group's listed company, are quoted on the four Spanish stock exchanges and are traded through the Spanish automated quotation system. REC also forms part of the IBEX 35 index, of which it represented 2.18% at the end of 2015.

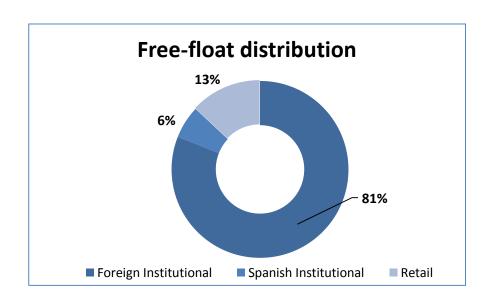


At 31 December 2015, the share capital of REC amounted to Euros 270,540 thousand and was represented by 135,270,000 shares with a par value of Euros 2 each, subscribed and fully paid. During 2015 there were no changes that affected the number of outstanding shares or their par value.

In 2015 REC's free float was 80%.



At the date of the last shareholders' meeting — 17 July 2015 — the free float comprised 108,216,000 shares, of which an estimated 13% is held by non-controlling shareholders, 6% by Spanish institutional investors and 81% by foreign institutional investors, primarily in the United States and the United Kingdom.



In stock market performance, most key equity markets climbed in 2015, reflecting a more favourable economic situation in developed countries than in prior years. The major European markets rose by 5%-10% over the course of the year, as did Japan's Nikkei. However, Wall



Street has lagged somewhat, after six consecutive years in which gains clearly predominated. The S&P 500 and Dow Jones both closed the year with slight losses, although the NASDAQ Technology Sector Index ended the year higher. The FTSE and IBEX were the main exceptions. The high proportion of mining and commodity companies in the FTSE was behind the drop of approximately 5% in the British index. Meanwhile, the 7% slip in the Spanish index was possibly due to political uncertainty in Spain over the past year.

Once again, the Company outperformed the IBEX in 2015. After the outstanding rally of over 50% in 2014, the stock climbed more than 5% in 2015 – more than 9% taking into account the dividends distributed by the company. A well-received strategic plan for 2014-2019 and visibility in terms of the dividend policy have allowed our Company to avoid losing ground in 2015.

The market capitalisation of the Company at the end of 2015 was Euros 10,431 million.

In total, 248.2 million shares were traded in 2015, which is 1.84 times the Company's share capital. In cash terms, Euros 18,537 million was traded in 2015, up on the Euros 15,184 million traded in the prior year.

10.2. DIVIDEND POLICY

The dividends paid in 2015 amounted to Euros 404.8 million, 17.8% more than in 2014.

The board of directors has proposed a dividend of Euros 3.21 per share with a charge to 2015 profit, pending approval by the shareholders at their general meeting, reflecting a year-on-year increase of 7%.

Based on the projections and estimates contained in the Group's Strategic Plan for 2014-2019, the dividend could grow at a rate of approximately 7%. This increase is considered as the average annual rate for the period covered by the Strategic Plan, on the basis of the total dividend approved with a charge to 2014. This forecast is subject to fulfilment of the Plan.

The dividend will be paid in two instalments — an interim dividend in January and a supplementary dividend half way through the year following approval of the annual accounts by the shareholders at their general meeting.

10.3. CREDIT RATING

On 13 October 2015 the rating agency Standard & Poor's upgraded Red Eléctrica from BBB+ to A-. This decision is due to the improved rating for Spain. Following this announcement, REC and its subsidiary REE have long-term ratings of A- and short-term ratings of A-2, with a neutral outlook.

On 1 April 2015 the rating agency Fitch Ratings confirmed REC's long-term rating of A-, with a positive outlook. Following this announcement, REC and REE maintain long-term ratings of A- and short-term ratings of F2, with a positive outlook.



10.4. EXCELLENCE AND CORPORATE RESPONSIBILITY

Corporate responsibility is part of the corporate culture of the Red Eléctrica Group, providing a framework for all of its activities. The Group's objective is to consolidate its position as a sustainable, ethical and responsible group of companies, managed in accordance with criteria of excellence and responsibility in its operations.

This focus on sustainable development is reflected at a strategic level, as the pursuit of excellence and responsible business practices constitutes one of the Group's three cross-business strategies, and one that is rolled out to operations through management.

The Group's performance in terms of corporate responsibility is subject to ongoing analysis and assessment. In 2015, the Group was included in the following sustainability indices: Dow Jones Sustainability Indices, FTSE4Good, Climate Disclosure Leader, Euronext Vigeo, Ethibel, MSCI and Stoxx Global ESG Leaders Indices.

Since 1999, the Company has applied the EFQM (European Foundation for Quality Management) Excellence Model, aiming for ongoing improvements to the Company's management and results.

In 2015 the Group's European Seal of Excellence 500+ was renewed, with a rating of 700 to 750 points, as awarded by Club Excelencia en Gestión (CEG), the official representative in Spain of the European Foundation for Quality Management.

The excellence management system is in turn based on a process management approach. In 2015, an alignment matrix was prepared for the purpose of linking key actions from the 2014-2019 Strategic Plan with key processes. All information relating to processes has also been updated in the PROC IT tool. A key part of the management monitoring system in the year was the sixth edition of the internal customer satisfaction survey, which measures satisfaction with processes and services.

The Company's processes integrate a Corporate Quality Management System based on international standards. Since 2000, a certified system has been in place covering all of the Company's processes, which is audited annually. In 2015 all of the certified corporate management systems underwent a fourth audit (quality, environment, health and safety, corporate responsibility and energy efficiency).

As part of the development of corporate social responsibility best practices, major initiatives were undertaken in 2015 including, in relation to taxation, approval by the board of directors of the Group's Tax Strategy and elements of the Group's Tax Risk Management and Control Policy for inclusion in the Comprehensive Risk Management Policy. The Group also adopted the Code of Best Tax Practices launched by the Spanish taxation authorities within the framework of the Large Companies Forum, and published its total tax contributions in 2014.



11. ANNUAL CORPOTATE GOVERNANCE REPORT

The Annual Corporate Governance Report forms an integral part of the Directors' Report and can be viewed at the following address:

http://www.cnmv.es/Portal/consultas/EE/InformacionGobCorp.aspx?nif=A-78003662

The various sections of this consolidated director's report contain certain prospective information that reflects projections and estimates based on underlying assumptions, statements referring to plans, objectives and expectations associated with future transactions, investments, synergies, products and services, as well as statements concerning results or future dividends, or estimates calculated by the directors and based on assumptions that those directors consider reasonable.

While the Group considers the expectations reflected in those statements to be reasonable, investors and holders of shares in the Parent are advised that the information and statements containing future projections are subject to risks and uncertainties, many of which are difficult to foresee and generally beyond the Group's control. As a result of such risks, actual results and developments could differ substantially from those expressed, implied or forecast in the information and statements containing future projections.

The affirmations and statements containing future projections do not provide any guarantee as to future results and have not been reviewed by auditors outside the Group or by other independent third parties. It is recommended that no decisions be made on the basis of the affirmations and statements containing future projections that refer exclusively to the information available at the date of this report. All of the affirmations and statements containing future projections that are reflected in this report are expressly subject to the warnings given. The affirmations and statements containing future projections included in this document are based on the information available at the date of this directors' report. Except as required by applicable legislation, the Group is not obligated to publicly update its statements or review the information containing future projections, even where new data is published or new events arise.